


December 2007



Minnesota State Grant End-of-Year Statistics, Fiscal Year 2007

#### **Author**

**Gerald Setter** 

Policy Analyst Tel: 651-259-3963 gerald.setter@state.mn.us

#### **About the Minnesota Office of Higher Education**

The Minnesota Office of Higher Education is a cabinet-level state agency providing students with financial aid programs and information to help them gain access to post-secondary education. The agency serves as the state's clearinghouse for data, research and analysis on post-secondary enrollment, financial aid, finance and trends.

The Minnesota State Grant Program, which is administered by the agency, is a need-based tuition assistance program for Minnesota students. The agency oversees tuition reciprocity programs, a student loan program, Minnesota's 529 College Savings Program, licensing and an early awareness outreach initiative for youth. Through collaboration with systems and institutions, the agency assists in the development of the state's education technology infrastructure and shared library resources.

#### Minnesota Office of Higher Education

1450 Energy Park Drive, Suite 350 St. Paul, MN 55108-5227

Tel: 651.642.0567 or 800.657.3866 TTY Relay: 800.627.3529

Fax: 651.642.0675

E-mail: info@ohe.state.mn.us www.getreadyforcollege.org www.ohe.state.mn.us



reach higher

### **Table of Contents**

Introduction	1
Overview	3
General Minnesota State Grant Statistics	5
Minnesota State Grant Statistics:	
By Registration Load	7
Dependent Students	8
Married Independent Students with Dependents (Children)	14
Unmarried Independent Students with Dependents (Children)	20
Married Independent Students with No Other Dependents (Children)	26
Unmarried Independent Students with No Dependents (Children)	32
Minnesota State Grant Number of Recipients and Amount Awarded by Institution	38



#### Introduction

This report contains data on the number and dollar amounts of Minnesota State Grants received by Minnesota undergraduates for Fiscal Year 2007 (July 1, 2006 to June 30, 2007). Minnesota State Grants are coordinated with Federal Pell Grants, so the tables and graphs also show combined Federal Pell and State Grant awards received by State Grant recipients. In addition, since ability to pay is calculated based on income and assets, data are reported by the adjusted gross income of the student's family. The report also includes information on three categories of student characteristics that affect State Grant awards.

**Family Circumstances**: Recipients are classified by family circumstances. Each category of family has its ability to pay assessed somewhat differently:

- Dependent students (usually students less than 24 years old who were not married and not supporting their own children)
- Married independent students with dependents (usually children)
- Unmarried independent students with dependents
- Married independent students with no other dependents
- Unmarried independent students with no dependents

**Registration Load**: The report classifies recipients by the number of course credits for which they registered. The registration load chosen by the student affects the price of attendance used in calculating Minnesota State Grant awards. The report classifies Minnesota State Grant recipients by two registration loads:

- Recipients who registered for fewer than 30 credits during Fiscal Year 2007.
  - These students are commonly called part-time or part-year students.<sup>1</sup>
- Recipients who registered for at least 30 credits during Fiscal Year 2007.
  - These students are commonly called full-time, full-year students.

**Postsecondary Institution Choice**: The institutions students choose to attend determine the price of attendance used in calculating Minnesota State Grants. Institutions are grouped into five categories:

- Minnesota State Colleges and Universities two-year colleges
- Minnesota State Colleges and Universities four-year universities

The Minnesota State Grant Program defines full-time attendance as a registration load of 15 semester credits (or the equivalent) per term. A registration load of 30 or more credits during Fiscal Year 2007 is equal to full-time, full-year attendance in this report. The 30 or more credits can be earned in any combination across all the terms during the fiscal year.

- University of Minnesota
- Minnesota private non-profit institutions<sup>2</sup>
- Minnesota private for-profit institutions

**Data Used in Reporting Total Minnesota State Grants Received and Number of Recipients:** The data in this report are based on the State Grant research data file as of November 2007. The totals may differ slightly from other documents published by the Minnesota Office of Higher Education, which could be based on data captured on different dates.

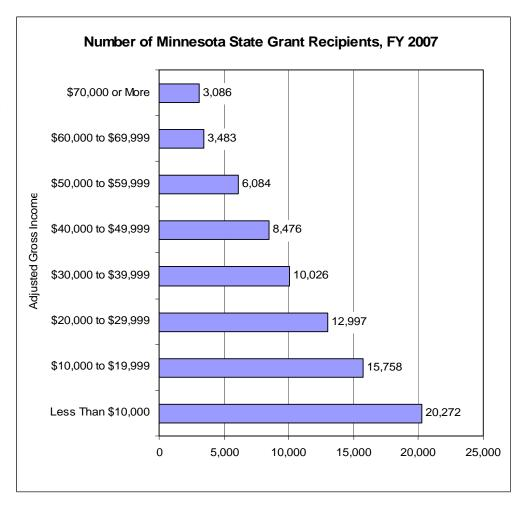
Institutions operated by government entities besides Minnesota State Colleges and Universities and the University of Minnesota are included in this category for reporting purposes.

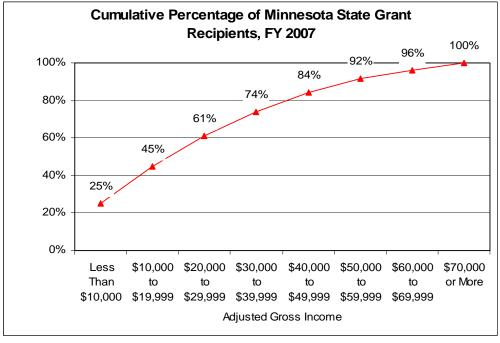
#### **Overview**

Of the 80,182 Minnesota State Grant recipients in Fiscal Year 2007, more than 20,000 were from families earning less than \$10,000, as shown on the top chart to the right. These earnings are the adjusted gross income reported on federal individual income tax forms. For dependent students, the parents' income was used; for others, the student's, and spouse's if married, were used.

About 25 percent of Minnesota State Grant recipients are part of families earning less than \$10,000, as shown on the bottom chart on this page. About 75 percent are from families earning less than \$40,000.

Additional detail about the characteristics of recipients is presented in the tables in the remaining sections of this report.

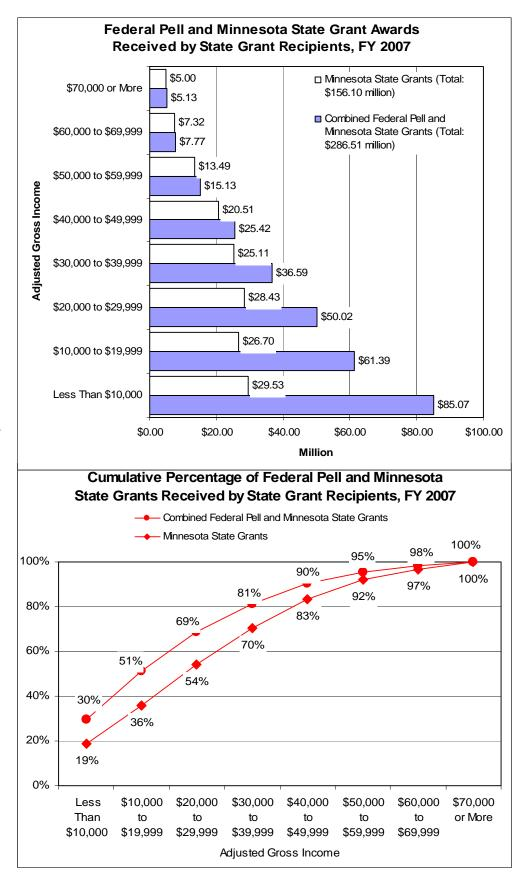




Of the \$287 million in combined Federal Pell and Minnesota State Grants received by State Grant recipients, about \$85 million was awarded to students from families earning less than \$10,000 annually, as shown on the top chart on this page. This was about 30 percent of all combined awards awarded in Fiscal Year 2007, as shown on the bottom chart on this page.

Of the \$156 million in Minnesota State Grants awarded in Fiscal Year 2007, about \$30 million was awarded to students from families earning less than \$10,000. This was about 19 percent of all awards. About 70 percent of Minnesota State Grant awards were made to students from families earning less than \$40,000.

The next two sections provide more detail about the overall Minnesota State Grant statistics. Subsequent sections provide detail sorted by family status, registration loads, and institution attended. The final section provides a breakout of statistics by institution attended.



### **General Minnesota State Grant Statistics, Fiscal Year 2007**

#### Minnesota State Grant Statistics, Fiscal Year 2007 All State Grant Recipients

Adjusted Gross Income	Number of Recipients	Combined Federal Pell and Minnesota State Grants	Minnesota State Grants
Less Than \$10,000	20,272	\$85.07	\$29.53
\$10,000 to \$19,999	15,758	\$61.39	\$26.70
\$20,000 to \$29,999	12,997	\$50.02	\$28.43
\$30,000 to \$39,999	10,026	\$36.59	\$25.11
\$40,000 to \$49,999	8,476	\$25.42	\$20.51
\$50,000 to \$59,999	6,084	\$15.13	\$13.49
\$60,000 to \$69,999	3,483	\$7.77	\$7.32
\$70,000 or More	3,086	\$5.13	\$5.00
Total	80,182	\$286.51	\$156.10

#### Minnesota State Grant Statistics, Fiscal Year 2007 All State Grant Recipients

Family Status	Number of Recipients	Combined Federal Pell and Minnesota State Grants (million)	Minnesota State Grants (million)
Dependent Students	46,090	\$176.35	\$114.73
Married Independent Students with Dependents (Children)	6,347	\$18.30	\$6.83
Unmarried Independent Students with Dependents (Children)	14,476	\$50.49	\$14.79
Married Independent Students with No Other Dependents	1,830	\$5.46	\$2.91
Unmarried Independent Students with No Dependents	11,439	\$35.90	\$16.83
Total	80,182	\$286.51	\$156.10

#### Minnesota State Grant Statistics, Fiscal Year 2007 All State Grant Recipients

Type of Institution Attended	Number of Recipients	Combined Federal Pell and Minnesota State Grants (million)	Minnesota State Grants (million)
MnSCU Two-Year Colleges	33,506	\$95.82	\$34.95
MnSCU Four-Year Universities	12,313	\$44.25	\$25.81
University of Minnesota	9,415	\$45.91	\$33.06
Minnesota Non-Profit Institutions	12,536	\$58.29	\$41.00
Minnesota For-Profit Institutions	12,412	\$42.24	\$21.27
Total	80,182	\$286.51	\$156.10

#### Minnesota State Grant Statistics by Registration Load, Fiscal Year 2007

#### Minnesota State Grant Statistics, Fiscal Year 2007 All State Grant Recipients Registered for Fewer than 30 Credits

Adjusted Gross Income	Number of Recipients	Combined Federal Pell and Minnesota State Grants (million)	Minnesota State Grants (million)
Less Than \$10,000	15,626	\$54.00	\$15.75
\$10,000 to \$19,999	11,693	\$36.73	\$13.84
\$20,000 to \$29,999	8,779	\$26.28	\$13.23
\$30,000 to \$39,999	6,226	\$16.90	\$10.59
\$40,000 to \$49,999	4,748	\$10.31	\$7.82
\$50,000 to \$59,999	2,992	\$5.33	\$4.57
\$60,000 to \$69,999	1,527	\$2.42	\$2.23
\$70,000 or More	1,154	\$1.37	\$1.32
Total	52,745	\$153.33	\$69.34

#### Minnesota State Grant Statistics, Fiscal Year 2007 All State Grant Recipients Registered for 30 Credits or More

Adjusted Gross Income	Number of Recipients	Combined Federal Pell and Minnesota State Grants (million)	Minnesota State Grants (million)
Less Than \$10,000	4,646	\$31.07	\$13.78
\$10,000 to \$19,999	4,065	\$24.66	\$12.86
\$20,000 to \$29,999	4,218	\$23.74	\$15.20
\$30,000 to \$39,999	3,800	\$19.69	\$14.52
\$40,000 to \$49,999	3,728	\$15.11	\$12.70
\$50,000 to \$59,999	3,092	\$9.80	\$8.92
\$60,000 to \$69,999	1,956	\$5.36	\$5.09
\$70,000 or More	1,932	\$3.76	\$3.68
Total	27,437	\$133.18	\$86.75

#### Minnesota State Grant Statistics: Dependent Students, Fiscal Year 2007

Minnesota State Grant Statistics, Fiscal Year 2007 Dependent Students Registered for Fewer than 30 Credits

Adjusted Gross Income	Number of Recipients	Combined Federal Pell and Minnesota State Grants (million)	Minnesota State Grants (million)
Less Than \$10,000	4,256	\$16.83	\$5.41
\$10,000 to \$19,999	3,404	\$13.81	\$5.51
\$20,000 to \$29,999	4,358	\$15.93	\$9.44
\$30,000 to \$39,999	4,244	\$12.52	\$8.84
\$40,000 to \$49,999	3,693	\$8.50	\$6.83
\$50,000 to \$59,999	2,576	\$4.81	\$4.19
\$60,000 to \$69,999	1,406	\$2.28	\$2.12
\$70,000 or More	1,107	\$1.32	\$1.28
Total	25,044	\$76.00	\$43.64

Minnesota State Grant Statistics, Fiscal Year 2007
Dependent Students
Registered for Fewer than 30 Credits
Attending MnSCU Two-Year Colleges

Adjusted Gross Income	Number of Recipients	Combined Federal Pell and Minnesota State Grants (million)	Minnesota State Grants (million)
Less Than \$10,000	2,480	\$8.30	\$1.83
\$10,000 to \$19,999	1,879	\$6.30	\$1.85
\$20,000 to \$29,999	2,290	\$6.86	\$3.54
\$30,000 to \$39,999	2,034	\$4.62	\$2.89
\$40,000 to \$49,999	1,616	\$2.69	\$2.00
\$50,000 to \$59,999	917	\$1.18	\$0.94
\$60,000 to \$69,999	417	\$0.43	\$0.37
\$70,000 or More	147	\$0.12	\$0.10
Total	11,780	\$30.49	\$13.53

#### Minnesota State Grant Statistics, Fiscal Year 2007 Dependent Students Registered for Fewer than 30 Credits Attending MnSCU Four-Year Universities

Adjusted Gross Income	Number of Recipients	Combined Federal Pell and Minnesota State Grants (million)	Minnesota State Grants (million)
Less Than \$10,000	534	\$2.47	\$0.82
\$10,000 to \$19,999	530	\$2.49	\$1.03
\$20,000 to \$29,999	779	\$3.14	\$1.87
\$30,000 to \$39,999	885	\$2.83	\$2.02
\$40,000 to \$49,999	802	\$1.86	\$1.50
\$50,000 to \$59,999	668	\$1.26	\$1.08
\$60,000 to \$69,999	346	\$0.49	\$0.45
\$70,000 or More	237	\$0.17	\$0.17
Total	4,781	\$14.72	\$8.93

### Minnesota State Grant Statistics, Fiscal Year 2007 Dependent Students Registered for Fewer than 30 Credits Attending the University of Minnesota

Adjusted Gross Income	Number of Recipients	Combined Federal Pell and Minnesota State Grants (million)	Minnesota State Grants (million)
Less Than \$10,000	468	\$2.91	\$1.46
\$10,000 to \$19,999	379	\$2.38	\$1.33
\$20,000 to \$29,999	509	\$2.93	\$2.06
\$30,000 to \$39,999	530	\$2.51	\$2.00
\$40,000 to \$49,999	599	\$2.25	\$1.94
\$50,000 to \$59,999	529	\$1.40	\$1.30
\$60,000 to \$69,999	339	\$0.81	\$0.78
\$70,000 or More	446	\$0.68	\$0.67
Total	3,799	\$15.86	\$11.54

#### Minnesota State Grant Statistics, Fiscal Year 2007 Dependent Students Registered for Fewer than 30 Credits Attending Minnesota Non-Profit Institutions

Adjusted Gross Income	Number of Recipients	Combined Federal Pell and Minnesota State Grants (million)	Minnesota State Grants (million)
Less Than \$10,000	257	\$1.32	\$0.64
\$10,000 to \$19,999	250	\$1.32	\$0.73
\$20,000 to \$29,999	296	\$1.46	\$0.95
\$30,000 to \$39,999	375	\$1.50	\$1.15
\$40,000 to \$49,999	354	\$1.06	\$0.89
\$50,000 to \$59,999	270	\$0.68	\$0.62
\$60,000 to \$69,999	187	\$0.40	\$0.38
\$70,000 or More	217	\$0.30	\$0.29
Total	2,206	\$8.03	\$5.63

## Minnesota State Grant Statistics, Fiscal Year 2007 Dependent Students Registered for Fewer than 30 Credits Attending Minnesota For-Profit Institutions

Adjusted Gross Income	Number of Recipients	Combined Federal Pell and Minnesota State Grants (million)	Minnesota State Grants (million)
Less Than \$10,000	517	\$1.83	\$0.68
\$10,000 to \$19,999	366	\$1.33	\$0.57
\$20,000 to \$29,999	484	\$1.54	\$1.01
\$30,000 to \$39,999	420	\$1.07	\$0.78
\$40,000 to \$49,999	322	\$0.63	\$0.51
\$50,000 to \$59,999	192	\$0.29	\$0.26
\$60,000 to \$69,999	117	\$0.15	\$0.14
\$70,000 or More	60	\$0.06	\$0.05
Total	2,478	\$6.89	\$4.00

#### Minnesota State Grant Statistics, Fiscal Year 2007 Dependent Students Registered for 30 Credits or More

Adjusted Gross Income	Number of Recipients	Combined Federal Pell and Minnesota State Grants (million)	Minnesota State Grants (million)
Less Than \$10,000	2,103	\$14.93	\$7.22
\$10,000 to \$19,999	2,127	\$14.73	\$7.74
\$20,000 to \$29,999	3,118	\$19.67	\$12.92
\$30,000 to \$39,999	3,381	\$18.03	\$13.59
\$40,000 to \$49,999	3,502	\$14.43	\$12.23
\$50,000 to \$59,999	2,980	\$9.55	\$8.72
\$60,000 to \$69,999	1,926	\$5.29	\$5.03
\$70,000 or More	1,909	\$3.73	\$3.64
Total	21,046	\$100.36	\$71.09

# Minnesota State Grant Statistics, Fiscal Year 2007 Dependent Students Registered for 30 Credits or More Attending MnSCU Two-Year Colleges

Adjusted Gross Income	Number of Recipients	Combined Federal Pell and Minnesota State Grants (million)	Minnesota State Grants (million)
Less Than \$10,000	490	\$2.66	\$0.82
\$10,000 to \$19,999	526	\$2.84	\$1.08
\$20,000 to \$29,999	690	\$3.29	\$1.93
\$30,000 to \$39,999	694	\$2.66	\$1.79
\$40,000 to \$49,999	688	\$1.91	\$1.50
\$50,000 to \$59,999	475	\$0.94	\$0.80
\$60,000 to \$69,999	201	\$0.30	\$0.27
\$70,000 or More	78	\$0.08	\$0.07
Total	3,842	\$14.69	\$8.26

# Minnesota State Grant Statistics, Fiscal Year 2007 Dependent Students Registered for 30 Credits or More Attending MnSCU Four-Year Universities

Adjusted Gross Income	Number of Recipients	Combined Federal Pell and Minnesota State Grants (million)	Minnesota State Grants (million)
Less Than \$10,000	390	\$2.50	\$1.07
\$10,000 to \$19,999	431	\$2.73	\$1.35
\$20,000 to \$29,999	679	\$3.79	\$2.40
\$30,000 to \$39,999	753	\$3.47	\$2.58
\$40,000 to \$49,999	758	\$2.55	\$2.14
\$50,000 to \$59,999	628	\$1.59	\$1.46
\$60,000 to \$69,999	388	\$0.79	\$0.76
\$70,000 or More	264	\$0.34	\$0.33
Total	4,291	\$17.77	\$12.08

### Minnesota State Grant Statistics, Fiscal Year 2007 Dependent Students Registered for 30 Credits or More Attending the University of Minnesota

Adjusted Gross Income	Number of Recipients	Combined Federal Pell and Minnesota State Grants (million)	Minnesota State Grants (million)
Less Than \$10,000	449	\$3.77	\$2.11
\$10,000 to \$19,999	365	\$3.03	\$1.78
\$20,000 to \$29,999	538	\$4.04	\$2.81
\$30,000 to \$39,999	570	\$3.59	\$2.89
\$40,000 to \$49,999	676	\$3.42	\$2.99
\$50,000 to \$59,999	577	\$2.21	\$2.07
\$60,000 to \$69,999	428	\$1.36	\$1.31
\$70,000 or More	493	\$1.03	\$1.02
Total	4,096	\$22.45	\$16.98

# Minnesota State Grant Statistics, Fiscal Year 2007 Dependent Students Registered for 30 Credits or More Attending Minnesota Non-Profit Institutions

Adjusted Gross Income	Number of Recipients	Combined Federal Pell and Minnesota State Grants (million)	Minnesota State Grants (million)
Less Than \$10,000	556	\$4.48	\$2.52
\$10,000 to \$19,999	608	\$4.79	\$2.84
\$20,000 to \$29,999	945	\$6.86	\$4.65
\$30,000 to \$39,999	1,106	\$6.90	\$5.28
\$40,000 to \$49,999	1,137	\$5.59	\$4.77
\$50,000 to \$59,999	1,122	\$4.27	\$3.90
\$60,000 to \$69,999	807	\$2.59	\$2.45
\$70,000 or More	998	\$2.16	\$2.11
Total	7,279	\$37.65	\$28.52

### Minnesota State Grant Statistics, Fiscal Year 2007 Dependent Students Registered for 30 Credits or More Attending Minnesota For-Profit Institutions

Adjusted Gross Income	Number of Recipients	Combined Federal Pell and Minnesota State Grants (million)	Minnesota State Grants (million)
Less Than \$10,000	218	\$1.52	\$0.69
\$10,000 to \$19,999	197	\$1.34	\$0.68
\$20,000 to \$29,999	266	\$1.68	\$1.14
\$30,000 to \$39,999	258	\$1.40	\$1.05
\$40,000 to \$49,999	243	\$0.96	\$0.84
\$50,000 to \$59,999	178	\$0.54	\$0.49
\$60,000 to \$69,999	102	\$0.24	\$0.23
\$70,000 or More	76	\$0.12	\$0.12
Total	1,538	\$7.80	\$5.26

### Minnesota State Grant Statistics: Married Independent Students with Dependents (Children), Fiscal Year 2007

#### Minnesota State Grant Statistics, Fiscal Year 2007 Married Independent Students with Dependents Registered for Fewer than 30 Credits

Adjusted Gross Income	Number of Recipients	Combined Federal Pell and Minnesota State Grants (million)	Minnesota State Grants (million)
Less Than \$10,000	604	\$1.88	\$0.51
\$10,000 to \$19,999	974	\$3.05	\$0.82
\$20,000 to \$29,999	1,177	\$3.44	\$0.96
\$30,000 to \$39,999	1,115	\$2.72	\$0.96
\$40,000 to \$49,999	866	\$1.54	\$0.80
\$50,000 to \$59,999	370	\$0.47	\$0.33
\$60,000 to \$69,999	112	\$0.13	\$0.10
\$70,000 or More	39	\$0.04	\$0.04
Total	5,257	\$13.27	\$4.52

### Minnesota State Grant Statistics, Fiscal Year 2007 Married Independent Students with Dependents Registered for Fewer than 30 Credits Attending MnSCU Two-Year Colleges

Adjusted Gross Income	Number of Recipients	Combined Federal Pell and Minnesota State Grants (million)	Minnesota State Grants (million)
Less Than \$10,000	406	\$1.13	\$0.24
\$10,000 to \$19,999	651	\$1.88	\$0.40
\$20,000 to \$29,999	748	\$2.01	\$0.42
\$30,000 to \$39,999	574	\$1.31	\$0.32
\$40,000 to \$49,999	411	\$0.63	\$0.24
\$50,000 to \$59,999	123	\$0.13	\$0.07
\$60,000 to \$69,999	34	\$0.03	\$0.02
\$70,000 or More	9	\$0.00	\$0.00
Total	2,956	\$7.13	\$1.72

## Minnesota State Grant Statistics, Fiscal Year 2007 Married Independent Students with Dependents Registered for Fewer than 30 Credits Attending MnSCU Four-Year Universities

Adjusted Gross Income	Number of Recipients	Combined Federal Pell and Minnesota State Grants (million)	Minnesota State Grants (million)
Less Than \$10,000	34	\$0.15	\$0.04
\$10,000 to \$19,999	86	\$0.33	\$0.09
\$20,000 to \$29,999	89	\$0.30	\$0.09
\$30,000 to \$39,999	103	\$0.27	\$0.10
\$40,000 to \$49,999	71	\$0.13	\$0.07
\$50,000 to \$59,999	25	\$0.03	\$0.02
\$60,000 to \$69,999	6	\$0.00	\$0.00
\$70,000 or More	2	\$0.00	\$0.00
Total	416	\$1.22	\$0.43

#### Minnesota State Grant Statistics, Fiscal Year 2007 Married Independent Students with Dependents Registered for Fewer than 30 Credits Attending the University of Minnesota

Adjusted Gross Income	Number of Recipients	Combined Federal Pell and Minnesota State Grants (million)	Minnesota State Grants (million)
Less Than \$10,000	15	\$0.07	\$0.04
\$10,000 to \$19,999	24	\$0.11	\$0.05
\$20,000 to \$29,999	23	\$0.11	\$0.05
\$30,000 to \$39,999	21	\$0.07	\$0.04
\$40,000 to \$49,999	19	\$0.07	\$0.05
\$50,000 to \$59,999	11	\$0.02	\$0.02
\$60,000 to \$69,999	5	\$0.00	\$0.00
\$70,000 or More	1	\$0.00	\$0.00
Total	119	\$0.45	\$0.25

#### Minnesota State Grant Statistics, Fiscal Year 2007 Married Independent Students with Dependents Registered for Fewer than 30 Credits Attending Minnesota Non-Profit Institutions

Adjusted Gross Income	Number of Recipients	Combined Federal Pell and Minnesota State Grants (million)	Minnesota State Grants (million)
Less Than \$10,000	45	\$0.18	\$0.07
\$10,000 to \$19,999	57	\$0.24	\$0.10
\$20,000 to \$29,999	64	\$0.24	\$0.10
\$30,000 to \$39,999	86	\$0.29	\$0.15
\$40,000 to \$49,999	108	\$0.26	\$0.17
\$50,000 to \$59,999	84	\$0.14	\$0.11
\$60,000 to \$69,999	41	\$0.05	\$0.05
\$70,000 or More	17	\$0.01	\$0.01
Total	502	\$1.41	\$0.78

### Minnesota State Grant Statistics, Fiscal Year 2007 Married Independent Students with Dependents Registered for Fewer than 30 Credits Attending Minnesota For-Profit Institutions

Adjusted Gross Income	Number of Recipients	Combined Federal Pell and Minnesota State Grants (million)	Minnesota State Grants (million)
Less Than \$10,000	104	\$0.34	\$0.12
\$10,000 to \$19,999	156	\$0.50	\$0.18
\$20,000 to \$29,999	253	\$0.78	\$0.29
\$30,000 to \$39,999	331	\$0.80	\$0.35
\$40,000 to \$49,999	257	\$0.45	\$0.27
\$50,000 to \$59,999	127	\$0.15	\$0.11
\$60,000 to \$69,999	26	\$0.03	\$0.02
\$70,000 or More	10	\$0.02	\$0.01
Total	1,264	\$3.06	\$1.34

#### Minnesota State Grant Statistics, Fiscal Year 2007 Married Independent Students with Dependents Registered for 30 Credits or More

Adjusted Gross Income	Number of Recipients	Combined Federal Pell and Minnesota State Grants (million)	Minnesota State Grants (million)
Less Than \$10,000	103	\$0.63	\$0.22
\$10,000 to \$19,999	193	\$1.21	\$0.45
\$20,000 to \$29,999	227	\$1.24	\$0.47
\$30,000 to \$39,999	227	\$1.04	\$0.51
\$40,000 to \$49,999	182	\$0.57	\$0.37
\$50,000 to \$59,999	108	\$0.24	\$0.20
\$60,000 to \$69,999	28	\$0.07	\$0.06
\$70,000 or More	22	\$0.03	\$0.03
Total	1,090	\$5.03	\$2.32

#### Minnesota State Grant Statistics, Fiscal Year 2007 Married Independent Students with Dependents Registered for 30 Credits or More Attending MnSCU Two-Year Colleges

Adjusted Gross Income	Number of Recipients	Combined Federal Pell and Minnesota State Grants (million)	Minnesota State Grants (million)
Less Than \$10,000	61	\$0.33	\$0.09
\$10,000 to \$19,999	92	\$0.49	\$0.13
\$20,000 to \$29,999	129	\$0.63	\$0.19
\$30,000 to \$39,999	125	\$0.48	\$0.19
\$40,000 to \$49,999	94	\$0.24	\$0.14
\$50,000 to \$59,999	50	\$0.09	\$0.06
\$60,000 to \$69,999	12	\$0.01	\$0.01
\$70,000 or More	4	\$0.00	\$0.00
Total	567	\$2.28	\$0.81

#### Minnesota State Grant Statistics, Fiscal Year 2007 Married Independent Students with Dependents Registered for 30 Credits or More Attending MnSCU Four-Year Universities

Adjusted Gross Income	Number of Recipients	Combined Federal Pell and Minnesota State Grants (million)	Minnesota State Grants (million)
Less Than \$10,000	12	\$0.08	\$0.03
\$10,000 to \$19,999	32	\$0.21	\$0.08
\$20,000 to \$29,999	32	\$0.18	\$0.07
\$30,000 to \$39,999	25	\$0.12	\$0.06
\$40,000 to \$49,999	18	\$0.05	\$0.03
\$50,000 to \$59,999	8	\$0.00	\$0.00
\$60,000 to \$69,999	0	\$0.00	\$0.00
\$70,000 or More	2	\$0.00	\$0.00
Total	129	\$0.66	\$0.29

#### Minnesota State Grant Statistics, Fiscal Year 2007 Married Independent Students with Dependents Registered for 30 Credits or More Attending the University of Minnesota

Adjusted Gross Income	Number of Recipients	Combined Federal Pell and Minnesota State Grants (million)	Minnesota State Grants (million)
Less Than \$10,000	5	\$0.00	\$0.00
\$10,000 to \$19,999	8	\$0.00	\$0.00
\$20,000 to \$29,999	8	\$0.00	\$0.00
\$30,000 to \$39,999	4	\$0.00	\$0.00
\$40,000 to \$49,999	3	\$0.00	\$0.00
\$50,000 to \$59,999	1	\$0.00	\$0.00
\$60,000 to \$69,999	1	\$0.00	\$0.00
\$70,000 or More	1	\$0.00	\$0.00
Total	31	\$0.24	\$0.14

#### Minnesota State Grant Statistics, Fiscal Year 2007 Married Independent Students with Dependents Registered for 30 Credits or More Attending Minnesota Non-Profit Institutions

Adjusted Gross Income	Number of Recipients	Combined Federal Pell and Minnesota State Grants (million)	Minnesota State Grants (million)
Less Than \$10,000	7	\$0.00	\$0.00
\$10,000 to \$19,999	23	\$0.19	\$0.10
\$20,000 to \$29,999	18	\$0.12	\$0.07
\$30,000 to \$39,999	24	\$0.15	\$0.10
\$40,000 to \$49,999	25	\$0.12	\$0.09
\$50,000 to \$59,999	23	\$0.08	\$0.07
\$60,000 to \$69,999	8	\$0.00	\$0.00
\$70,000 or More	7	\$0.00	\$0.00
Total	135	\$0.76	\$0.49

#### Minnesota State Grant Statistics, Fiscal Year 2007 Married Independent Students with Dependents Registered for 30 Credits or More Attending Minnesota For-Profit Institutions

Adjusted Gross Income	Number of Recipients	Combined Federal Pell and Minnesota State Grants (million)	Minnesota State Grants (million)
Less Than \$10,000	18	\$0.13	\$0.05
\$10,000 to \$19,999	38	\$0.25	\$0.10
\$20,000 to \$29,999	40	\$0.23	\$0.10
\$30,000 to \$39,999	49	\$0.26	\$0.15
\$40,000 to \$49,999	42	\$0.14	\$0.10
\$50,000 to \$59,999	26	\$0.06	\$0.05
\$60,000 to \$69,999	7	\$0.00	\$0.00
\$70,000 or More	8	\$0.00	\$0.00
Total	228	\$1.09	\$0.59

### Minnesota State Grant Statistics: Unmarried Independent Students with Dependents (Children), Fiscal Year 2007

Minnesota State Grant Statistics, Fiscal Year 2007 Unmarried Independent Students with Dependents Registered for Fewer than 30 Credits

Adjusted Gross Income	Number of Recipients	Combined Federal Pell and Minnesota State Grants (million)	Minnesota State Grants (million)
Less Than \$10,000	5,559	\$17.87	\$4.52
\$10,000 to \$19,999	4,067	\$13.26	\$3.34
\$20,000 to \$29,999	2,021	\$5.53	\$1.65
\$30,000 to \$39,999	644	\$1.39	\$0.60
\$40,000 to \$49,999	119	\$0.18	\$0.12
\$50,000 to \$59,999	22	\$0.03	\$0.02
\$60,000 to \$69,999	5	\$0.00	\$0.00
\$70,000 or More	2	\$0.00	\$0.00
Total	12,439	\$38.27	\$10.26

Minnesota State Grant Statistics, Fiscal Year 2007 Unmarried Independent Students with Dependents Registered for Fewer than 30 Credits Attending MnSCU Two-Year Colleges

Adjusted Gross Income	Number of Recipients	Combined Federal Pell and Minnesota State Grants (million)	Minnesota State Grants (million)
Less Than \$10,000	3,294	\$9.85	\$1.79
\$10,000 to \$19,999	2,483	\$7.53	\$1.38
\$20,000 to \$29,999	1,104	\$2.77	\$0.56
\$30,000 to \$39,999	255	\$0.49	\$0.14
\$40,000 to \$49,999	30	\$0.04	\$0.02
\$50,000 to \$59,999	6	\$0.00	\$0.00
\$60,000 to \$69,999	2	\$0.00	\$0.00
\$70,000 or More	0	\$0.00	\$0.00
Total	7,174	\$20.68	\$3.89

#### Minnesota State Grant Statistics, Fiscal Year 2007 Unmarried Independent Students with Dependents Registered for Fewer than 30 Credits Attending MnSCU Four-Year Universities

Adjusted Gross Income	Number of Recipients	Combined Federal Pell and Minnesota State Grants (million)	Minnesota State Grants (million)
Less Than \$10,000	309	\$1.26	\$0.36
\$10,000 to \$19,999	222	\$0.82	\$0.23
\$20,000 to \$29,999	108	\$0.28	\$0.08
\$30,000 to \$39,999	52	\$0.10	\$0.04
\$40,000 to \$49,999	10	\$0.01	\$0.01
\$50,000 to \$59,999	0	\$0.00	\$0.00
\$60,000 to \$69,999	0	\$0.00	\$0.00
\$70,000 or More	0	\$0.00	\$0.00
Total	701	\$2.48	\$0.71

#### Minnesota State Grant Statistics, Fiscal Year 2007 Unmarried Independent Students with Dependents Registered for Fewer than 30 Credits Attending the University of Minnesota

Adjusted Gross Income	Number of Recipients	Combined Federal Pell and Minnesota State Grants (million)	Minnesota State Grants (million)
Less Than \$10,000	101	\$0.53	\$0.24
\$10,000 to \$19,999	45	\$0.20	\$0.09
\$20,000 to \$29,999	29	\$0.13	\$0.07
\$30,000 to \$39,999	8	\$0.00	\$0.00
\$40,000 to \$49,999	4	\$0.00	\$0.00
\$50,000 to \$59,999	2	\$0.00	\$0.00
\$60,000 to \$69,999	1	\$0.00	\$0.00
\$70,000 or More	0	\$0.00	\$0.00
Total	190	\$0.90	\$0.43

#### Minnesota State Grant Statistics, Fiscal Year 2007 Unmarried Independent Students with Dependents Registered for Fewer than 30 Credits Attending Minnesota Non-Profit Institutions

Adjusted Gross Income	Number of Recipients	Combined Federal Pell and Minnesota State Grants (million)	Minnesota State Grants (million)
Less Than \$10,000	264	\$1.08	\$0.41
\$10,000 to \$19,999	215	\$0.90	\$0.34
\$20,000 to \$29,999	152	\$0.53	\$0.23
\$30,000 to \$39,999	107	\$0.31	\$0.18
\$40,000 to \$49,999	28	\$0.05	\$0.04
\$50,000 to \$59,999	9	\$0.00	\$0.00
\$60,000 to \$69,999	2	\$0.00	\$0.00
\$70,000 or More	1	\$0.00	\$0.00
Total	778	\$2.88	\$1.21

#### Minnesota State Grant Statistics, Fiscal Year 2007 Unmarried Independent Students with Dependents Registered for Fewer than 30 Credits Attending Minnesota For-Profit Institutions

Adjusted Gross Income	Number of Recipients	Combined Federal Pell and Minnesota State Grants (million)	Minnesota State Grants (million)
Less Than \$10,000	1,591	\$5.16	\$1.72
\$10,000 to \$19,999	1,102	\$3.81	\$1.30
\$20,000 to \$29,999	628	\$1.82	\$0.72
\$30,000 to \$39,999	222	\$0.47	\$0.24
\$40,000 to \$49,999	47	\$0.07	\$0.05
\$50,000 to \$59,999	5	\$0.00	\$0.00
\$60,000 to \$69,999	1	\$0.00	\$0.00
\$70,000 or More	0	\$0.00	\$0.00
Total	3,596	\$11.33	\$4.02

#### Minnesota State Grant Statistics, Fiscal Year 2007 Unmarried Independent Students with Dependents Registered for 30 Credits or More

Adjusted Gross Income	Number of Recipients	Combined Federal Pell and Minnesota State Grants (million)	Minnesota State Grants (million)
Less Than \$10,000	931	\$5.91	\$2.15
\$10,000 to \$19,999	707	\$4.28	\$1.47
\$20,000 to \$29,999	287	\$1.55	\$0.63
\$30,000 to \$39,999	88	\$0.40	\$0.22
\$40,000 to \$49,999	22	\$0.08	\$0.06
\$50,000 to \$59,999	1	\$0.00	\$0.00
\$60,000 to \$69,999	0	\$0.00	\$0.00
\$70,000 or More	1	\$0.00	\$0.00
Total	2,037	\$12.22	\$4.53

#### Unmarried Independent Students with Dependents Registered for 30 Credits or More Attending MnSCU Two-Year Colleges

Adjusted Gross Income	Number of Recipients	Combined Federal Pell and Minnesota State Grants (million)	Minnesota State Grants (million)
Less Than \$10,000	358	\$1.96	\$0.51
\$10,000 to \$19,999	367	\$1.99	\$0.54
\$20,000 to \$29,999	117	\$0.55	\$0.17
\$30,000 to \$39,999	37	\$0.13	\$0.05
\$40,000 to \$49,999	7	\$0.00	\$0.00
\$50,000 to \$59,999	1	\$0.00	\$0.00
\$60,000 to \$69,999	0	\$0.00	\$0.00
\$70,000 or More	0	\$0.00	\$0.00
Total	887	\$4.64	\$1.28

#### Minnesota State Grant Statistics, Fiscal Year 2007 Unmarried Independent Students with Dependents Registered for 30 Credits or More Attending MnSCU Four-Year Universities

Adjusted Gross Income	Number of Recipients	Combined Federal Pell and Minnesota State Grants (million)	Minnesota State Grants (million)
Less Than \$10,000	115	\$0.74	\$0.28
\$10,000 to \$19,999	68	\$0.43	\$0.16
\$20,000 to \$29,999	26	\$0.14	\$0.05
\$30,000 to \$39,999	7	\$0.00	\$0.00
\$40,000 to \$49,999	2	\$0.00	\$0.00
\$50,000 to \$59,999	0	\$0.00	\$0.00
\$60,000 to \$69,999	0	\$0.00	\$0.00
\$70,000 or More	0	\$0.00	\$0.00
Total	218	\$1.34	\$0.51

#### Unmarried Independent Students with Dependents Registered for 30 Credits or More Attending the University of Minnesota

Adjusted Gross Income	Number of Recipients	Combined Federal Pell and Minnesota State Grants (million)	Minnesota State Grants (million)
Less Than \$10,000	42	\$0.36	\$0.19
\$10,000 to \$19,999	14	\$0.12	\$0.06
\$20,000 to \$29,999	3	\$0.00	\$0.00
\$30,000 to \$39,999	1	\$0.00	\$0.00
\$40,000 to \$49,999	0	\$0.00	\$0.00
\$50,000 to \$59,999	0	\$0.00	\$0.00
\$60,000 to \$69,999	0	\$0.00	\$0.00
\$70,000 or More	0	\$0.00	\$0.00
Total	60	\$0.51	\$0.27

#### Minnesota State Grant Statistics, Fiscal Year 2007 Unmarried Independent Students with Dependents Registered for 30 Credits or More Attending Minnesota Non-Profit Institutions

Adjusted Gross Income	Number of Recipients	Combined Federal Pell and Minnesota State Grants (million)	Minnesota State Grants (million)
Less Than \$10,000	97	\$0.75	\$0.36
\$10,000 to \$19,999	52	\$0.38	\$0.18
\$20,000 to \$29,999	26	\$0.17	\$0.09
\$30,000 to \$39,999	16	\$0.11	\$0.07
\$40,000 to \$49,999	4	\$0.00	\$0.00
\$50,000 to \$59,999	195	\$1.43	\$0.72
\$60,000 to \$69,999	0	\$0.00	\$0.00
\$70,000 or More	0	\$0.00	\$0.00
Total	390	\$1.43	\$0.72

#### Minnesota State Grant Statistics, Fiscal Year 2007 Unmarried Independent Students with Dependents Registered for 30 Credits or More Attending Minnesota For-Profit Institutions

Adjusted Gross Income	Number of Recipients	Combined Federal Pell and Minnesota State Grants (million)	Minnesota State Grants (million)
Less Than \$10,000	319	\$2.10	\$0.81
\$10,000 to \$19,999	206	\$1.36	\$0.54
\$20,000 to \$29,999	115	\$0.66	\$0.29
\$30,000 to \$39,999	28	\$0.14	\$0.09
\$40,000 to \$49,999	8	\$0.00	\$0.00
\$50,000 to \$59,999	0	\$0.00	\$0.00
\$60,000 to \$69,999	0	\$0.00	\$0.00
\$70,000 or More	1	\$0.00	\$0.00
Total	677	\$4.30	\$1.75

### Minnesota State Grant Statistics: Married Independent Students with No Other Dependents (Children), Fiscal Year 2007

Minnesota State Grant Statistics, Fiscal Year 2007 Married Independent Students with No Other Dependents Registered for Fewer than 30 Credits

Adjusted Gross Income	Number of Recipients	Combined Federal Pell and Minnesota State Grants (million)	Minnesota State Grants (million)
Less Than \$10,000	328	\$1.09	\$0.36
\$10,000 to \$19,999	367	\$1.08	\$0.45
\$20,000 to \$29,999	335	\$0.61	\$0.42
\$30,000 to \$39,999	176	\$0.24	\$0.17
\$40,000 to \$49,999	69	\$0.08	\$0.06
\$50,000 to \$59,999	24	\$0.02	\$0.02
\$60,000 to \$69,999	4	\$0.00	\$0.00
\$70,000 or More	6	\$0.00	\$0.00
Total	1,309	\$3.13	\$1.48

Minnesota State Grant Statistics, Fiscal Year 2007
Married Independent Students with No Other Dependents
Registered for Fewer than 30 Credits
Attending MnSCU Two-Year Colleges

Adjusted Gross Income	Number of Recipients	Combined Federal Pell and Minnesota State Grants (million)	Minnesota State Grants (million)
Less Than \$10,000	175	\$0.48	\$0.11
\$10,000 to \$19,999	171	\$0.42	\$0.12
\$20,000 to \$29,999	168	\$0.24	\$0.13
\$30,000 to \$39,999	61	\$0.09	\$0.04
\$40,000 to \$49,999	33	\$0.03	\$0.02
\$50,000 to \$59,999	5	\$0.00	\$0.00
\$60,000 to \$69,999	0	\$0.00	\$0.00
\$70,000 or More	2	\$0.00	\$0.00
Total	615	\$1.27	\$0.43

## Minnesota State Grant Statistics, Fiscal Year 2007 Married Independent Students with No Other Dependents Registered for Fewer than 30 Credits Attending MnSCU Four-Year Universities

Adjusted Gross Income	Number of Recipients	Combined Federal Pell and Minnesota State Grants (million)	Minnesota State Grants (million)
Less Than \$10,000	40	\$0.15	\$0.04
\$10,000 to \$19,999	64	\$0.22	\$0.09
\$20,000 to \$29,999	67	\$0.13	\$0.09
\$30,000 to \$39,999	39	\$0.05	\$0.04
\$40,000 to \$49,999	13	\$0.02	\$0.01
\$50,000 to \$59,999	2	\$0.00	\$0.00
\$60,000 to \$69,999	1	\$0.00	\$0.00
\$70,000 or More	1	\$0.00	\$0.00
Total	227	\$0.57	\$0.29

## Minnesota State Grant Statistics, Fiscal Year 2007 Married Independent Students with No Other Dependents Registered for Fewer than 30 Credits Attending the University of Minnesota

Adjusted Gross Income	Number of Recipients	Combined Federal Pell and Minnesota State Grants (million)	Minnesota State Grants (million)
Less Than \$10,000	38	\$0.19	\$0.09
\$10,000 to \$19,999	18	\$0.09	\$0.05
\$20,000 to \$29,999	28	\$0.09	\$0.07
\$30,000 to \$39,999	18	\$0.03	\$0.03
\$40,000 to \$49,999	3	\$0.00	\$0.00
\$50,000 to \$59,999	1	\$0.00	\$0.00
\$60,000 to \$69,999	0	\$0.00	\$0.00
\$70,000 or More	0	\$0.00	\$0.00
Total	106	\$0.40	\$0.25

## Minnesota State Grant Statistics, Fiscal Year 2007 Married Independent Students with No Other Dependents Registered for Fewer than 30 Credits Attending Minnesota Non-Profit Institutions

Adjusted Gross Income	Number of Recipients	Combined Federal Pell and Minnesota State Grants (million)	Minnesota State Grants (million)
Less Than \$10,000	28	\$0.12	\$0.06
\$10,000 to \$19,999	39	\$0.16	\$0.09
\$20,000 to \$29,999	32	\$0.10	\$0.08
\$30,000 to \$39,999	23	\$0.04	\$0.04
\$40,000 to \$49,999	9	\$0.00	\$0.00
\$50,000 to \$59,999	6	\$0.00	\$0.00
\$60,000 to \$69,999	3	\$0.00	\$0.00
\$70,000 or More	2	\$0.00	\$0.00
Total	142	\$0.42	\$0.26

Minnesota State Grant Statistics, Fiscal Year 2007
Married Independent Students with No Other Dependents
Registered for Fewer than 30 Credits
Attending Minnesota For-Profit Institutions

Adjusted Gross Income	Number of Recipients	Combined Federal Pell and Minnesota State Grants (million)	Minnesota State Grants (million)
Less Than \$10,000	47	\$0.15	\$0.06
\$10,000 to \$19,999	75	\$0.20	\$0.09
\$20,000 to \$29,999	40	\$0.05	\$0.04
\$30,000 to \$39,999	35	\$0.03	\$0.03
\$40,000 to \$49,999	11	\$0.01	\$0.01
\$50,000 to \$59,999	10	\$0.01	\$0.01
\$60,000 to \$69,999	0	\$0.00	\$0.00
\$70,000 or More	1	\$0.00	\$0.00
Total	219	\$0.44	\$0.24

#### Minnesota State Grant Statistics, Fiscal Year 2007 Married Independent Students with No Other Dependents Registered for 30 Credits or More

Adjusted Gross Income	Number of Recipients	Combined Federal Pell and Minnesota State Grants (million)	Minnesota State Grants (million)
Less Than \$10,000	102	\$0.71	\$0.33
\$10,000 to \$19,999	155	\$0.89	\$0.46
\$20,000 to \$29,999	154	\$0.51	\$0.42
\$30,000 to \$39,999	83	\$0.19	\$0.17
\$40,000 to \$49,999	22	\$0.04	\$0.03
\$50,000 to \$59,999	3	\$0.00	\$0.00
\$60,000 to \$69,999	2	\$0.00	\$0.00
\$70,000 or More	0	\$0.00	\$0.00
Total	521	\$2.33	\$1.43

## Minnesota State Grant Statistics, Fiscal Year 2007 Married Independent Students with No Other Dependents Registered for 30 Credits or More Attending MnSCU Two-Year Colleges

Adjusted Gross Income	Number of Recipients	Combined Federal Pell and Minnesota State Grants (million)	Minnesota State Grants (million)
Less Than \$10,000	21	\$0.12	\$0.03
\$10,000 to \$19,999	40	\$0.16	\$0.07
\$20,000 to \$29,999	67	\$0.16	\$0.12
\$30,000 to \$39,999	32	\$0.06	\$0.04
\$40,000 to \$49,999	12	\$0.02	\$0.01
\$50,000 to \$59,999	2	\$0.00	\$0.00
\$60,000 to \$69,999	1	\$0.00	\$0.00
\$70,000 or More	0	\$0.00	\$0.00
Total	175	\$0.53	\$0.28

## Minnesota State Grant Statistics, Fiscal Year 2007 Married Independent Students with No Other Dependents Registered for 30 Credits or More Attending MnSCU Four-Year Universities

Adjusted Gross Income	Number of Recipients	Combined Federal Pell and Minnesota State Grants (million)	Minnesota State Grants (million)
Less Than \$10,000	15	\$0.10	\$0.04
\$10,000 to \$19,999	43	\$0.22	\$0.11
\$20,000 to \$29,999	34	\$0.11	\$0.09
\$30,000 to \$39,999	16	\$0.04	\$0.04
\$40,000 to \$49,999	2	\$0.00	\$0.00
\$50,000 to \$59,999	1	\$0.00	\$0.00
\$60,000 to \$69,999	0	\$0.00	\$0.00
\$70,000 or More	0	\$0.00	\$0.00
Total	111	\$0.47	\$0.28

## Minnesota State Grant Statistics, Fiscal Year 2007 Married Independent Students with No Other Dependents Registered for 30 Credits or More Attending the University of Minnesota

Adjusted Gross Income	Number of Recipients	Combined Federal Pell and Minnesota State Grants (million)	Minnesota State Grants (million)
Less Than \$10,000	23	\$0.19	\$0.10
\$10,000 to \$19,999	19	\$0.13	\$0.08
\$20,000 to \$29,999	14	\$0.07	\$0.06
\$30,000 to \$39,999	7	\$0.00	\$0.00
\$40,000 to \$49,999	1	\$0.00	\$0.00
\$50,000 to \$59,999	1	\$0.00	\$0.00
\$60,000 to \$69,999	0	\$0.00	\$0.00
\$70,000 or More	0	\$0.00	\$0.00
Total	65	\$0.41	\$0.27

### Minnesota State Grant Statistics, Fiscal Year 2007 Married Independent Students with No Other Dependents Registered for 30 Credits or More Attending Minnesota Non-Profit Institutions

Adjusted Gross Income	Number of Recipients	Combined Federal Pell and Minnesota State Grants (million)	Minnesota State Grants (million)
Less Than \$10,000	27	\$0.21	\$0.11
\$10,000 to \$19,999	37	\$0.28	\$0.16
\$20,000 to \$29,999	22	\$0.11	\$0.10
\$30,000 to \$39,999	17	\$0.05	\$0.05
\$40,000 to \$49,999	4	\$0.00	\$0.00
\$50,000 to \$59,999	0	\$0.00	\$0.00
\$60,000 to \$69,999	0	\$0.00	\$0.00
\$70,000 or More	0	\$0.00	\$0.00
Total	107	\$0.66	\$0.43

## Minnesota State Grant Statistics, Fiscal Year 2007 Married Independent Students with No Other Dependents Registered for 30 Credits or More Attending Minnesota For-Profit Institutions

Adjusted Gross Income	Number of Recipients	Combined Federal Pell and Minnesota State Grants (million)	Minnesota State Grants (million)
Less Than \$10,000	16	\$0.10	\$0.05
\$10,000 to \$19,999	16	\$0.09	\$0.04
\$20,000 to \$29,999	17	\$0.05	\$0.05
\$30,000 to \$39,999	11	\$0.02	\$0.02
\$40,000 to \$49,999	3	\$0.00	\$0.00
\$50,000 to \$59,999	0	\$0.00	\$0.00
\$60,000 to \$69,999	0	\$0.00	\$0.00
\$70,000 or More	0	\$0.00	\$0.00
Total	63	\$0.26	\$0.16

### Minnesota State Grant Statistics: Unmarried Independent Students with No Dependents (Children), Fiscal Year 2007

Minnesota State Grant Statistics, Fiscal Year 2007 Unmarried Independent Students with No Dependents Registered for Fewer than 30 Credits

Adjusted Gross Income	Number of Recipients	Combined Federal Pell and Minnesota State Grants (million)	Minnesota State Grants (million)
Less Than \$10,000	4,879	\$16.33	\$4.95
\$10,000 to \$19,999	2,881	\$5.53	\$3.71
\$20,000 to \$29,999	888	\$0.78	\$0.76
\$30,000 to \$39,999	47	\$0.02	\$0.02
\$40,000 to \$49,999	1	\$0.00	\$0.00
\$50,000 to \$59,999	0	\$0.00	\$0.00
\$60,000 to \$69,999	0	\$0.00	\$0.00
\$70,000 or More	0	\$0.00	\$0.00
Total	8,696	\$22.66	\$9.44

Minnesota State Grant Statistics, Fiscal Year 2007 Unmarried Independent Students with No Dependents Registered for Fewer than 30 Credits Attending MnSCU Two-Year Colleges

Adjusted Gross Income	Number of Recipients	Combined Federal Pell and Minnesota State Grants (million)	Minnesota State Grants (million)
Less Than \$10,000	2,756	\$8.03	\$1.69
\$10,000 to \$19,999	1,480	\$2.33	\$1.33
\$20,000 to \$29,999	308	\$0.17	\$0.16
\$30,000 to \$39,999	0	\$0.00	\$0.00
\$40,000 to \$49,999	0	\$0.00	\$0.00
\$50,000 to \$59,999	0	\$0.00	\$0.00
\$60,000 to \$69,999	0	\$0.00	\$0.00
\$70,000 or More	0	\$0.00	\$0.00
Total	4,544	\$10.53	\$3.18

# Minnesota State Grant Statistics, Fiscal Year 2007 Unmarried Independent Students with No Dependents Registered for Fewer than 30 Credits Attending MnSCU Four-Year Universities

Adjusted Gross Income	Number of Recipients	Combined Federal Pell and Minnesota State Grants (million)	Minnesota State Grants (million)
Less Than \$10,000	541	\$2.12	\$0.64
\$10,000 to \$19,999	361	\$0.77	\$0.52
\$20,000 to \$29,999	104	\$0.09	\$0.08
\$30,000 to \$39,999	1	\$0.00	\$0.00
\$40,000 to \$49,999	0	\$0.00	\$0.00
\$50,000 to \$59,999	0	\$0.00	\$0.00
\$60,000 to \$69,999	0	\$0.00	\$0.00
\$70,000 or More	0	\$0.00	\$0.00
Total	1,007	\$2.98	\$1.24

# Minnesota State Grant Statistics, Fiscal Year 2007 Unmarried Independent Students with No Dependents Registered for Fewer than 30 Credits Attending the University of Minnesota

Adjusted Gross Income	Number of Recipients	Combined Federal Pell and Minnesota State Grants (million)	Minnesota State Grants (million)
Less Than \$10,000	330	\$1.72	\$0.85
\$10,000 to \$19,999	211	\$0.71	\$0.58
\$20,000 to \$29,999	90	\$0.15	\$0.15
\$30,000 to \$39,999	19	\$0.01	\$0.01
\$40,000 to \$49,999	0	\$0.00	\$0.00
\$50,000 to \$59,999	0	\$0.00	\$0.00
\$60,000 to \$69,999	0	\$0.00	\$0.00
\$70,000 or More	0	\$0.00	\$0.00
Total	650	\$2.60	\$1.59

# Minnesota State Grant Statistics, Fiscal Year 2007 Unmarried Independent Students with No Dependents Registered for Fewer than 30 Credits Attending Minnesota Non-Profit Institutions

Adjusted Gross Income	Number of Recipients	Combined Federal Pell and Minnesota State Grants (million)	Minnesota State Grants (million)
Less Than \$10,000	402	\$1.61	\$0.70
\$10,000 to \$19,999	217	\$0.56	\$0.44
\$20,000 to \$29,999	122	\$0.15	\$0.15
\$30,000 to \$39,999	11	\$0.00	\$0.00
\$40,000 to \$49,999	1	\$0.00	\$0.00
\$50,000 to \$59,999	0	\$0.00	\$0.00
\$60,000 to \$69,999	0	\$0.00	\$0.00
\$70,000 or More	0	\$0.00	\$0.00
Total	753	\$2.33	\$1.29

# Minnesota State Grant Statistics, Fiscal Year 2007 Unmarried Independent Students with No Dependents Registered for Fewer than 30 Credits Attending Minnesota For-Profit Institutions

Adjusted Gross Income	Number of Recipients	Combined Federal Pell and Minnesota State Grants (million)	Minnesota State Grants (million)
Less Than \$10,000	850	\$2.83	\$1.07
\$10,000 to \$19,999	612	\$1.16	\$0.84
\$20,000 to \$29,999	264	\$0.22	\$0.22
\$30,000 to \$39,999	16	\$0.01	\$0.01
\$40,000 to \$49,999	0	\$0.00	\$0.00
\$50,000 to \$59,999	0	\$0.00	\$0.00
\$60,000 to \$69,999	0	\$0.00	\$0.00
\$70,000 or More	0	\$0.00	\$0.00
Total	1,742	\$4.22	\$2.14

# Minnesota State Grant Statistics, Fiscal Year 2007 Unmarried Independent Students with No Dependents Registered for 30 Credits or More

Adjusted Gross Income	Number of Recipients	Combined Federal Pell and Minnesota State Grants (million)	Minnesota State Grants (million)
Less Than \$10,000	1,407	\$8.89	\$3.87
\$10,000 to \$19,999	883	\$3.55	\$2.73
\$20,000 to \$29,999	432	\$0.77	\$0.76
\$30,000 to \$39,999	21	\$0.03	\$0.03
\$40,000 to \$49,999	0	\$0.00	\$0.00
\$50,000 to \$59,999	0	\$0.00	\$0.00
\$60,000 to \$69,999	0	\$0.00	\$0.00
\$70,000 or More	0	\$0.00	\$0.00
Total	2,743	\$13.24	\$7.39

# Minnesota State Grant Statistics, Fiscal Year 2007 Unmarried Independent Students with No Dependents Registered for 30 Credits or More Attending MnSCU Two-Year Colleges

Adjusted Gross Income	Number of Recipients	Combined Federal Pell and Minnesota State Grants (million)	Minnesota State Grants (million)
Less Than \$10,000	480	\$2.44	\$0.73
\$10,000 to \$19,999	340	\$1.00	\$0.70
\$20,000 to \$29,999	144	\$0.14	\$0.14
\$30,000 to \$39,999	2	\$0.00	\$0.00
\$40,000 to \$49,999	0	\$0.00	\$0.00
\$50,000 to \$59,999	0	\$0.00	\$0.00
\$60,000 to \$69,999	0	\$0.00	\$0.00
\$70,000 or More	0	\$0.00	\$0.00
Total	966	\$3.59	\$1.57

# Minnesota State Grant Statistics, Fiscal Year 2007 Unmarried Independent Students with No Dependents Registered for 30 Credits or More Attending MnSCU Four-Year Universities

Adjusted Gross Income	Number of Recipients	Combined Federal Pell and Minnesota State Grants (million)	Minnesota State Grants (million)
Less Than \$10,000	236	\$1.39	\$0.56
\$10,000 to \$19,999	150	\$0.59	\$0.44
\$20,000 to \$29,999	46	\$0.07	\$0.07
\$30,000 to \$39,999	0	\$0.00	\$0.00
\$40,000 to \$49,999	0	\$0.00	\$0.00
\$50,000 to \$59,999	0	\$0.00	\$0.00
\$60,000 to \$69,999	0	\$0.00	\$0.00
\$70,000 or More	0	\$0.00	\$0.00
Total	432	\$2.04	\$1.06

# Minnesota State Grant Statistics, Fiscal Year 2007 Unmarried Independent Students with No Dependents Registered for 30 Credits or More Attending the University of Minnesota

Adjusted Gross Income	Number of Recipients	Combined Federal Pell and Minnesota State Grants (million)	Minnesota State Grants (million)
Less Than \$10,000	182	\$1.49	\$0.83
\$10,000 to \$19,999	82	\$0.47	\$0.41
\$20,000 to \$29,999	30	\$0.10	\$0.10
\$30,000 to \$39,999	5	\$0.00	\$0.00
\$40,000 to \$49,999	0	\$0.00	\$0.00
\$50,000 to \$59,999	0	\$0.00	\$0.00
\$60,000 to \$69,999	0	\$0.00	\$0.00
\$70,000 or More	0	\$0.00	\$0.00
Total	299	\$2.07	\$1.34

# Minnesota State Grant Statistics, Fiscal Year 2007 Unmarried Independent Students with No Dependents Registered for 30 Credits or More Attending Minnesota Non-Profit Institutions

Adjusted Gross Income	Number of Recipients	Combined Federal Pell and Minnesota State Grants (million)	Minnesota State Grants (million)
Less Than \$10,000	256	\$1.91	\$0.99
\$10,000 to \$19,999	122	\$0.62	\$0.50
\$20,000 to \$29,999	52	\$0.14	\$0.14
\$30,000 to \$39,999	9	\$0.00	\$0.00
\$40,000 to \$49,999	0	\$0.00	\$0.00
\$50,000 to \$59,999	0	\$0.00	\$0.00
\$60,000 to \$69,999	0	\$0.00	\$0.00
\$70,000 or More	0	\$0.00	\$0.00
Total	439	\$2.69	\$1.64

# Minnesota State Grant Statistics, Fiscal Year 2007 Unmarried Independent Students with No Dependents Registered for 30 Credits or More Attending Minnesota For-Profit Institutions

Adjusted Gross Income	Number of Recipients	Combined Federal Pell and Minnesota State Grants (million)	Minnesota State Grants (million)
Less Than \$10,000	253	\$1.66	\$0.76
\$10,000 to \$19,999	189	\$0.87	\$0.69
\$20,000 to \$29,999	160	\$0.32	\$0.32
\$30,000 to \$39,999	5	\$0.00	\$0.00
\$40,000 to \$49,999	0	\$0.00	\$0.00
\$50,000 to \$59,999	0	\$0.00	\$0.00
\$60,000 to \$69,999	0	\$0.00	\$0.00
\$70,000 or More	0	\$0.00	\$0.00
Total	607	\$2.85	\$1.78

# Minnesota State Grant Number of Recipients and Amount Awarded by Institution, Fiscal Year 2007

## MnSCU Two-Year Colleges

MnSCU Two-Year Colleges	Number of Minnesota State Grant	Combined Federal Pell and Minnesota State Grants Received	Minnesota State Grants
Participating Institutions	Recipients		Received
Alexandria Technical College	790	\$2,571,000	\$1,300,000
Anoka Technical College	655	\$1,861,000	\$723,000
Anoka-Ramsey Community College	1,608	\$3,949,000	\$1,317,000
Central Lakes College	1,315	\$4,040,000	\$1,609,000
Century College	2,095	\$5,622,000	\$1,911,000
Dakota County Technical College	700	\$2,040,000	\$826,000
Fond du Lac Tribal & Community College	466	\$1,520,000	\$452,000
Hennepin Technical College	1,347	\$3,565,000	\$1,164,000
Hibbing Community College	651	\$2,085,000	\$709,000
Inver Hills Community College	1,024	\$2,684,000	\$984,000
Itasca Community College	523	\$1,747,000	\$636,000
Lake Superior College	1,116	\$2,934,000	\$952,000
Mesabi Range Community & Technical College	525	\$1,789,000	\$634,000
Minneapolis Community & Technical College	3,560	\$9,411,000	\$2,666,000
Minnesota State College-Southeast	625	\$1,809,000	\$670,000
Minnesota State Community & Technical College	1,743	\$5,425,000	\$2,121,000
Minnesota West Community & Technical College	949	\$2,987,000	\$1,209,000

## **MnSCU Two-Year Colleges**

-		Combined Federal Pell	
	Number of	and	
	Minnesota	Minnesota	Minnesota
	State Grant	State Grants	State Grants
Participating Institutions	Recipients	Received	Received
Normandale Community College	2,003	\$5,551,000	\$1,980,000
North Hennepin Community College	1,501	\$3,842,000	\$1,326,000
Northland Community & Technical College	963	\$2,956,000	\$1,179,000
Northwest Technical College	511	\$1,603,000	\$573,000
Pine Technical College	216	\$607,000	\$196,000
Rainy River Community College	97	\$306,000	\$114,000
Ridgewater College	1,677	\$5,020,000	\$2,161,000
Riverland Community College	1,000	\$2,852,000	\$1,116,000
Rochester Community and Technical College	1,598	\$4,621,000	\$1,802,000
South Central Technical College	1,071	\$3,039,000	\$1,202,000
St. Cloud Technical College	1,334	\$3,762,000	\$1,730,000
St. Paul College	1,672	\$5,025,000	\$1,411,000
Vermilion Community College	171	\$600,000	\$271,000
Sub-Total	33,506	\$95,823,000	\$34,944,000

## **MnSCU Four-Year Universities**

MIISCO Four-Year Offiversities	Number of Minnesota State Grant	Combined Federal Pell and Minnesota State Grants	Minnesota State Grants
Participating Institutions	Recipients	Received	Received
Bemidji State University	1,292	\$5,112,000	\$2,994,000
Metropolitan State University	944	\$2,710,000	\$1,079,000
Minnesota State University Moorhead	1,429	\$5,166,000	\$3,028,000
Minnesota State University, Mankato	3,119	\$11,153,000	\$6,760,000
Southwest Minnesota State University	862	\$3,431,000	\$1,962,000
St. Cloud State University	3,341	\$11,524,000	\$6,574,000
Winona State University	1,326	\$5,155,000	\$3,418,000
Sub-Total	12,313	\$44,251,000	\$25,815,000
University of Minnesota	Number of Minnesota State Grant	Combined Federal Pell and Minnesota State Grants	Minnesota State Grants
Participating Institutions	Recipients	Received	Received
University of Minnesota Crookston	346	\$1,666,000	\$1,126,000
University of Minnesota Morris	551	\$2,634,000	\$1,911,000
University of Minnesota Duluth	2,357	\$10,669,000	\$7,834,000
University of Minnesota Twin Cities	6,161	\$30,939,000	\$22,188,000
Sub-Total	9,415	\$45,908,000	\$33,059,000

## **Minnesota Private Non-Profit Institutions**

	Number of Minnesota State Grant	Combined Federal Pell and Minnesota State Grants	Minnesota State Grants
Participating Institutions	Recipients	Received	Received
American Indian Opportunities Industrialization Center	69	\$201,000	\$50,000
Augsburg College	517	\$2,706,000	\$1,834,000
Augsburg College Weekend	194	\$679,000	\$353,000
Bethany Lutheran College	212	\$1,038,000	\$778,000
Bethel University	779	\$3,625,000	\$2,689,000
Cardinal Stritch University	42	\$128,000	\$85,000
Carleton College	147	\$784,000	\$552,000
College of St. Benedict	554	\$2,684,000	\$2,046,000
College of St. Catherine	1,080	\$4,553,000	\$2,880,000
College of St. Catherine Weekend	192	\$554,000	\$334,000
College of St. Scholastica	829	\$4,141,000	\$3,004,000
College of Visual Arts	50	\$232,000	\$165,000
Concordia College Moorhead	736	\$3,655,000	\$2,767,000
Concordia University St. Paul	437	\$2,081,000	\$1,396,000
Crossroads College	54	\$293,000	\$202,000
Crown College	309	\$1,446,000	\$918,000
Dunwoody College of Technology	684	\$2,458,000	\$1,421,000
East Metro Opportunities Industrialization Center	59	\$187,000	\$79,000
Gustavus Adolphus College	676	\$3,424,000	\$2,536,000

## **Minnesota Private Non-Profit Institutions**

minicota i rivate non-i ront instituto		Combined Federal Pell	
Participating Institutions	Number of Minnesota State Grant Recipients	and Minnesota State Grants Received	Minnesota State Grants Received
Hamline University	774	\$3,873,000	\$2,844,000
Macalester College	127	\$596,000	\$429,000
Martin Luther College	49	\$252,000	\$210,000
Minneapolis College of Art and Design	151	\$744,000	\$539,000
Minneapolis School of Massage & Body Works	31	\$79,000	\$32,000
North Central University	240	\$1,092,000	\$778,000
Northwestern College	781	\$3,703,000	\$2,650,000
Northwestern Health Sciences University	21	\$65,000	\$29,000
Oak Hills Christian College	93	\$475,000	\$292,000
Pillsbury Baptist Bible College	75	\$371,000	\$265,000
Presentation College	55	\$239,000	\$140,000
St. John's University	425	\$2,128,000	\$1,640,000
St. Mary's University of Minnesota	285	\$1,350,000	\$960,000
St. Olaf College	463	\$2,411,000	\$1,797,000
Summit Academy Opportunity Industrialization Center	134	\$427,000	\$186,000
University of St. Thomas	1,173	\$5,519,000	\$4,113,000
White Earth Tribal College	39	\$102,000	\$11,000
Sub-Total	12,536	\$58,295,000	\$41,004,000

## **Minnesota Private For-Profit Institutions**

	Number of Minnesota State Grant	Combined Federal Pell and Minnesota State Grants	Minnesota State Grants
Participating Institutions	Recipients	Received	Received
Academy College	102	\$311,000	\$157,000
Allure School of Cosmetology	27	\$109,000	\$49,000
Argosy University, Twin Cities Campus	333	\$1,090,000	\$527,000
Art Institutes International Minnesota	686	\$2,882,000	\$1,683,000
Aveda Institute Minneapolis	170	\$668,000	\$335,000
Brown College	900	\$4,264,000	\$2,708,000
Centerpoint Massage & Shiatsu Therapy School	2	\$0	\$0
Central Beauty School Cambridge	20	\$77,000	\$43,000
Cosmetology Training Center Mankato	26	\$100,000	\$62,000
DeVry University Edina Center	16	\$61,000	\$33,000
Duluth Business University	242	\$697,000	\$286,000
Everest Institute	481	\$1,523,000	\$489,000
Globe University	532	\$1,528,000	\$696,000
Hastings Beauty School	22	\$89,000	\$51,000
Herzing College	228	\$805,000	\$386,000
Hi-Class Beauty and Massage School St. Paul	19	\$65,000	\$24,000
High Tech Institute St. Louis Park	499	\$2,101,000	\$1,039,000
IC Beauty and Massage School Richfield	15	\$47,000	\$25,000
Ingénue Beauty School	15	\$73,000	\$34,000

## **Minnesota Private For-Profit Institutions**

milliesota i rivate i or-i ront institution	Ni waka wa af	Combined Federal Pell	
Participating Institutions	Number of Minnesota State Grant Recipients	and Minnesota State Grants Received	Minnesota State Grants Received
Participating Institutions	•		
Institute of Production & Recording	48	\$168,000	\$106,000
ITT Technical Institute	169	\$445,000	\$228,000
Le Cordon College of Culinary Arts Minneapolis St. Paul	343	\$1,175,000	\$678,000
McNally Smith College of Music	122	\$443,000	\$268,000
Midwest Beauty School	21	\$56,000	\$19,000
Minneapolis Business College	272	\$1,185,000	\$665,000
Minnesota Beauty School	17	\$43,000	\$20,000
Minnesota School of Barbering	30	\$148,000	\$82,000
Minnesota School of Beauty	29	\$129,000	\$83,000
Minnesota School of Business	2,921	\$8,428,000	\$4,182,000
Minnesota School of Cosmetology	137	\$471,000	\$194,000
Model College of Hair Design	60	\$273,000	\$149,000
Moler Barber School of Hairstyling	38	\$156,000	\$72,000
National American University	480	\$1,568,000	\$717,000
Northern Cosmetology Institute	7	\$0	\$0
Nova Academy of Cosmetology	25	\$97,000	\$52,000
NTI School of CAD Technology	31	\$130,000	\$89,000
Park Avenue School of Cosmetology	14	\$66,000	\$32,000
Professional Salon Academy	25	\$82,000	\$42,000

## **Minnesota Private For-Profit Institutions**

Participating Institutions	Number of Minnesota State Grant Recipients	Combined Federal Pell and Minnesota State Grants Received	Minnesota State Grants Received
Pro-Image Beauty School	9	\$0	\$0
Rasmussen College Eagan	360	\$1,007,000	\$466,000
Rasmussen College Mankato	519	\$1,504,000	\$710,000
Rasmussen College Minnetonka	298	\$912,000	\$418,000
Rasmussen College St. Cloud	1,171	\$3,578,000	\$1,529,000
Regency Beauty Institute-Blaine	356	\$1,350,000	\$773,000
Rochester School of Hair Design	22	\$76,000	\$40,000
Salon Professional Academy	24	\$121,000	\$61,000
Scot Lewis School of Cosmetology Bloomington	152	\$649,000	\$278,000
Scot Lewis School of Cosmetology Eden Prairie	7	\$0	\$0
Scot Lewis School of Cosmetology Plymouth	101	\$433,000	\$189,000
Scot Lewis School of Cosmetology St. Paul	78	\$357,000	\$145,000
SPA-A School	39	\$176,000	\$91,000
Transportation Center for Excellence	53	\$80,000	\$42,000
University of Phoenix Minneapolis St. Paul	99	\$359,000	\$189,000
Sub-Total	12,412	\$42,155,000	\$21,236,000

-	-1-	
	nta	

Total	Number of Minnesota State Grant Recipients	Combined Federal Pell and Minnesota State Grants Received	Minnesota State Grants Received
Total	80,182	\$286,511,000	\$156,096,000