## Minnesota State Grant Program End of Year Statistics Fiscal Year 2003

Prepared by: Staff of the Minnesota Higher Education Services Office



November 19, 2003

MN State Grant Program End of Year Statistics, Fiscal Year 2003

Minnesota Higher Education Services Office 1450 Energy Park Drive, Suite 350 Saint Paul, MN 55108-5227

Telephone: 651-642-0567 800-657-3866

Fax:651-642-0675Email:info@heso.state.mn.usInternet:www.mheso.state.mn.us

For the Hearing Impaired: TTY Relay: 800-627-3529

This document can be made available in an alternative format to individuals with disabilities by calling 651-642-0567.

### **Table of Contents**

	tion	
	nily Status	
	endance Strategy	
	t-Secondary Institution Choice	
Tot	al Minnesota State Grants Received and Number of Recipients	. 2
Minnes	ota State Grant Statistics, Fiscal Year 2003	. 4
I.	Family Status: Dependent Students	
1.	A. Attendance Strategy: Registered for Fewer Than 30 Credits in Fiscal Year 2003	
	1. Institution Choice: MnSCU Two-Year Colleges	
	<ol> <li>Institution Choice: Minisco Two-Tear Coneges</li></ol>	
	<ol> <li>Institution Choice: MnSCU Four-Year Universities</li> </ol>	
	<ol> <li>Institution Choice: University of Minnesota</li> </ol>	
	<ol> <li>Institution Choice: Minnesota Private Four-Year Institutions</li> </ol>	
	<ul> <li>B. Attendance Strategy: Registered for at Least 30 Credits, Fiscal Year 2003</li> </ul>	
	1. Institution Choice: MnSCU Two-Year Colleges	
	<ol> <li>Institution Choice: MinSCO Two-Tear Coneges</li></ol>	
	<ol> <li>Institution Choice: MnScu Four-Year Universities</li></ol>	
	<ol> <li>Institution Choice: University of Minnesota</li> </ol>	
	<ol> <li>Institution Choice: Minnesota Private Four-Year Institutions</li> </ol>	
II.	Family Status: Married Students with Children, Applying as Independent Students	
11.	A. Attendance Strategy: Registered for Fewer Than 30 Credits in Fiscal Year 2003	25
	A. Attendance Strategy. Registered for Fewer Than 50 Credits in Fiscal Fear 2005      I. Institution Choice: MnSCU Two-Year Colleges	23
	<ol> <li>Institution Choice: MinSCO Two-Teal Coneges</li></ol>	21
	<ol> <li>Institution Choice: MnScU Four-Year Universities</li></ol>	20
	<ol> <li>Institution Choice: University of Minnesota</li> <li>Institution Choice: Minnesota Private Four-Year Institutions</li> </ol>	
	<ul> <li>B. Attendance Strategy: Registered for at Least 30 Credits, Fiscal Year 2003</li> <li>1. Institution Choice: MnSCU Two-Year Colleges</li> </ul>	32 24
	2. Institution Choice: Minnesota Private Two-Year (Career) Institutions	
	3. Institution Choice: MnSCU Four-Year Universities	
	4. Institution Choice: University of Minnesota	
TTT	5. Institution Choice: Minnesota Private Four-Year Institutions	38
111.	Family Status: Unmarried Students with Children, Applying as Independent Students	30
	A. Attendance Strategy: Registered for Fewer Than 30 Credits in Fiscal Year 2003	
	I. Institution Choice: MnSCU Two-Year Colleges	
	<ol> <li>Institution Choice: Minisco Two-Tear Coneges</li></ol>	
	<ol> <li>Institution Choice: MnScU Four-Year Universities</li> </ol>	
	<ol> <li>Institution Choice: University of Minnesota</li> </ol>	
	<ol> <li>Institution Choice: Minnesota Private Four-Year Institutions</li> </ol>	
	<ul> <li>B. Attendance Strategy: Registered for at Least 30 Credits, Fiscal Year 2003</li> </ul>	48
	1. Institution Choice: MnSCU Two-Year Colleges	
	<ol> <li>Institution Choice: MinSeO Two-Teal Coneges</li></ol>	
	<ol> <li>Institution Choice: MnScU Four-Year Universities</li> </ol>	
	<ol> <li>Institution Choice: University of Minnesota</li> </ol>	
	<ol> <li>Institution Choice: Minnesota Private Four-Year Institutions</li> </ol>	
IV.	Family Status: Married Students with No Children, Applying as Independent Students	54
	A. Attendance Strategy: Registered for Fewer Than 30 Credits in Fiscal Year 2003	
	1. Institution Choice: MnSCU Two-Year Colleges	
	2. Institution Choice: Minnesota Private Two-Year (Career) Institutions	
	3. Institution Choice: MnSCU Four-Year Universities	
	4. Institution Choice: University of Minnesota	
	5. Institution Choice: Minnesota Private Four-Year Institutions	63

	B.	Attendance Strategy: Registered for at Least 30 Credits in Fiscal Year 2003	64
		1. Institution Choice: MnSCU Two-Year Colleges	66
		2. Institution Choice: Minnesota Private Two-Year (Career) Institutions	67
		3. Institution Choice: MnSCU Four-Year Universities	68
		4. Institution Choice: University of Minnesota	69
		5. Institution Choice: Minnesota Private Four-Year Institutions	70
V.	Fan	nily Status: Single Independent Students	71
	А.	Attendance Strategy: Registered for Fewer Than 30 Credits in Fiscal Year 2003	73
		1. Institution Choice: MnSCU Two-Year Colleges	75
		2. Institution Choice: Minnesota Private Two-Year (Career) Institutions	76
		3. Institution Choice: MnSCU Four-Year Universities	77
		4. Institution Choice: University of Minnesota	
		5. Institution Choice: Minnesota Private Four-Year Institutions	79
	В.	Attendance Strategy: Registered for at Least 30 Credits in Fiscal Year 2003	80
		1. Institution Choice: MnSCU Two-Year Colleges	
		2. Institution Choice: Minnesota Private Two-Year (Career) Institutions	83
		3. Institution Choice: MnSCU Four-Year Universities	84
		4. Institution Choice: University of Minnesota	85
		5. Institution Choice: Minnesota Private Four-Year Institutions	86
VI.	MN	State Grant Recipients by Institution, 2003	87
VII	. Su	mmary by Institution Type Recipients Attended	90

### Introduction

This report contains data on the number and dollar amounts of Minnesota State Grants received by Minnesota undergraduates for Fiscal Year 2003 (academic year 2002-2003). Minnesota State Grants are coordinated with Federal Pell Grants, so the tables and graphs also show combined Federal Pell and State Grant awards to State Grant recipients. In addition, since ability to pay is calculated based on income and assets, data are reported by the adjusted gross income of the student's family.

The report also includes information on three categories of student characteristics that affect State Grant awards:

- **Family Status**: Recipients are classified by family status. Each category of family has its ability to pay assessed differently:
  - Dependent students (usually students less than 24 years old who were not married and not supporting their own children)
  - Married independent students with children
  - Unmarried independent students with children
  - Married independent students without children
  - Single independent students (without children)
- Attendance Strategy: The report classifies recipients by the number of course credits for which they registered. The registration load chosen by the student affects the price of attendance used in calculating Minnesota State Grant awards. The report classified State Grant recipients by two attendance strategies:
  - Recipients who registered for fewer than 30 credits during Fiscal Year 2003.
    - These students are also called part-time or part-year students.<sup>1</sup>
  - Recipients who registered for at least 30 credits during Fiscal Year 2003.
    - These students are also called full-time, full-year students.
- **Post-Secondary Institution Choice**: The institution students chose to attend determined the price of attendance used in calculating Minnesota State Grants. For purposes of State Grant eligibility, students attending four-year institutions were subject to a maximum recognized tuition and fees of \$8,983. Students attending two-year institutions were subject to a maximum recognized tuition and fees of \$6,913. Institutions are grouped into the five sectors listed below. See pages 87-89 for a list of the institutions in each sector.
  - MnSCU two-year colleges
  - Minnesota private two-year (career) institutions Institutions offering only programs that can be completed in two years of full-time study or less.
  - MnSCU four-year universities
  - University of Minnesota

<sup>1</sup> The Minnesota State Grant Program defines full-time attendance as a registration load of 15 semester credits (or the equivalent) per term. A registration load of at least 30 credits during Fiscal Year 2003 is equal to full-time, full-year attendance in this report.


• Minnesota private four-year institutions - Include liberal arts, religious, and for-profit career colleges that offered bachelor's degrees in Fiscal Year 2003.

#### **Total Minnesota State Grants Received and Number of Recipients**

The data in this report are based on the State Grant research data file as of October 2003. Totals may differ slightly from other documents published by the Minnesota Higher Education Services Office which are based on data captured at a different date.

### **Structure of This Report**

• The following provides a pictorial description of the rest of the report.<sup>2</sup>



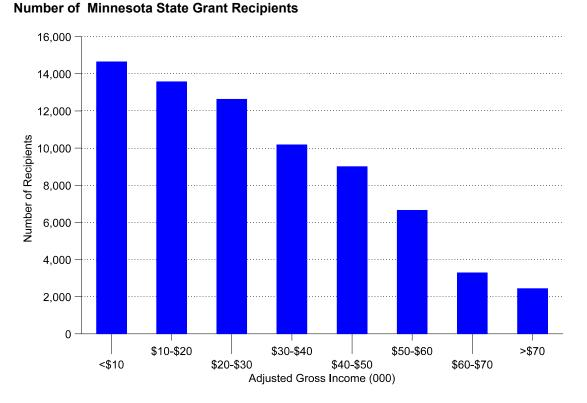
<sup>2</sup> State Grant recipients Students are reported according to the institution they attended. Private institutions are grouped according to the Tuition Maximum that applied to their State Grant recipients. Students who attended private Institutions that offered at least one four-year degree program were subject to the four-year Tuition Maximum in Fiscal Year 2003.

## Minnesota State Grant Statistics, Fiscal Year 2003

Adjusted Gross Income	Number of Minnesota State Grant Recipients	Combined Federal Pell and Minnesota State Grant Awards (Million)	Minnesota State Grant Awards (Million)
Less than \$10,000	14,648	\$60.89	\$19.51
\$10,000 to \$19,999	13,574	\$50.21	\$22.55
\$20,000 to \$29,999	12,631	\$47.30	\$26.23
\$30,000 to \$39,999	10,172	\$34.86	\$22.97
\$40,000 to \$49,999	9,005	\$25.06	\$19.44
\$50,000 to \$59,999	6,646	\$15.24	\$13.19
\$60,000 to \$69,999	3,282	\$6.63	\$6.15
\$70,000 and Over	2,438	\$3.74	\$3.55
Total	72,396	\$243.93	\$133.59

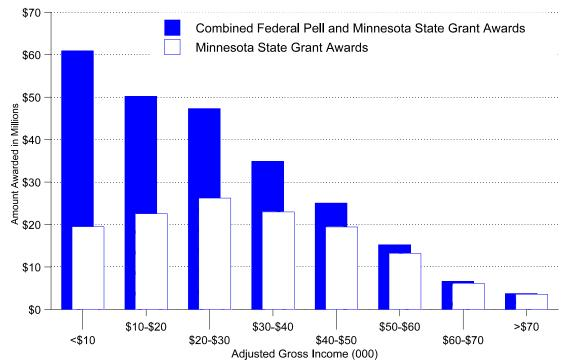
Adjusted Gross Income is parental income for dependent students and student and spouse income for others.

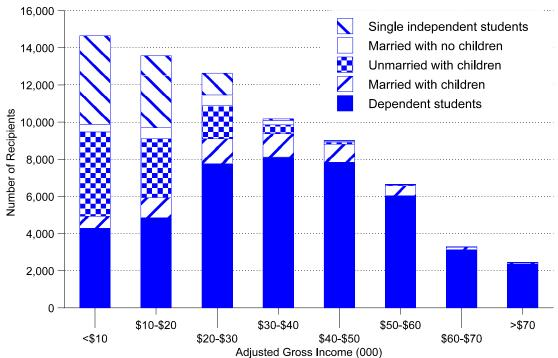
Family Status	Number of Minnesota State Grant Recipients	Combined Federal Pell and Minnesota State Grant Awards (Million)	Minnesota State Grant Awards (Million)
Dependent students	44,425	\$152.85	\$99.09
Married students with children applying as independent students	6,043	\$18.29	\$6.26
Unmarried students with children applying as independent students	10,137	\$37.73	\$11.11
Married students with no children applying as independent students	1,899	\$5.61	\$3.02
Single independent students	9,892	\$29.45	\$14.11
Total	72,396	\$243.93	\$133.59



#### Minnesota State Grant Statistics, Fiscal Year 2003



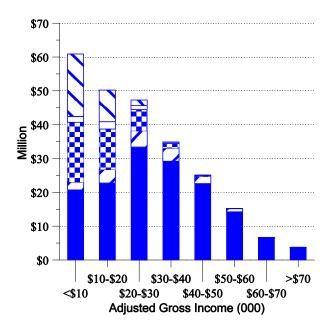




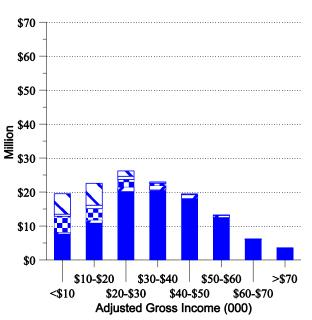
#### Minnesota State Grant Statistics, Fiscal Year 2003



## Combined Federal Pell and Minnesota State Grant Awards



#### Minnesota State Grant Awards



## I. Family Status: Dependent Students

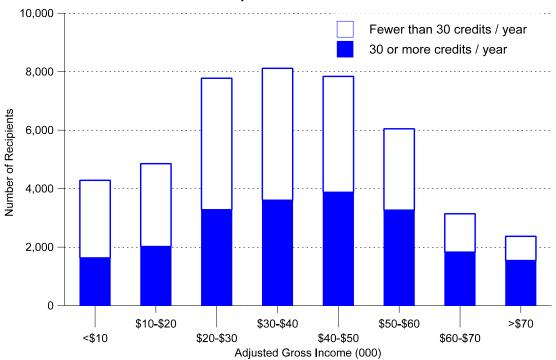
г

The following table and charts include Minnesota State Grant Recipients in the categories highlighted				
Family Status	Choice of Attendance Strategy	Choice of Institution Attended		
Dependent students		MnSCU 2–Year Colleges		
Married with children, applying as Independent Students	Registered for fewer than 30 credits during the fiscal year.	Minnesota Private 2–Year Institutions		
Unmarried with children, applying as Independent Students	Registered for at least 30 credits	MnSCU 4–Year Universities		
Married with no children, applying as Independent Students	during the fiscal year.	University of Minnesota		
Unmarried with no children, applying as Independent Students		Minnesota Private 4–Year Institutions		

Adjusted Gross Income	Number of Minnesota State Grant Recipients	Combined Federal Pell and Minnesota State Grant Awards (Million)	Minnesota State Grant Awards (Million)
Less than \$10,000	4,284	\$20.71	\$7.62
\$10,000 to \$19,999	4,853	\$22.74	\$10.80
\$20,000 to \$29,999	7,776	\$33.39	\$20.12
\$30,000 to \$39,999	8,116	\$29.18	\$20.61
\$40,000 to \$49,999	7,838	\$22.57	\$18.03
\$50,000 to \$59,999	6,047	\$14.22	\$12.46
\$60,000 to \$69,999	3,142	\$6.41	\$5.98
\$70,000 and Over	2,369	\$3.63	\$3.46
Total	44,425	\$152.85	\$99.09

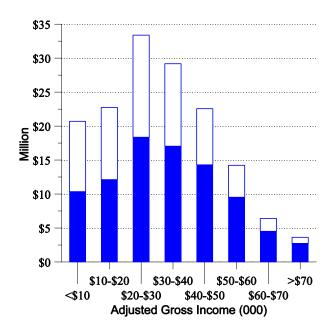
Adjusted Gross Income is parental income for dependent students.



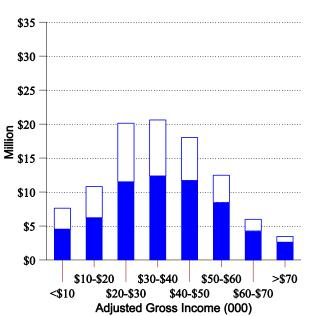


#### Number of Minnesota State Grant Recipients

## Combined Federal Pell and Minnesota State Grant Awards



#### **Minnesota State Grant Awards**

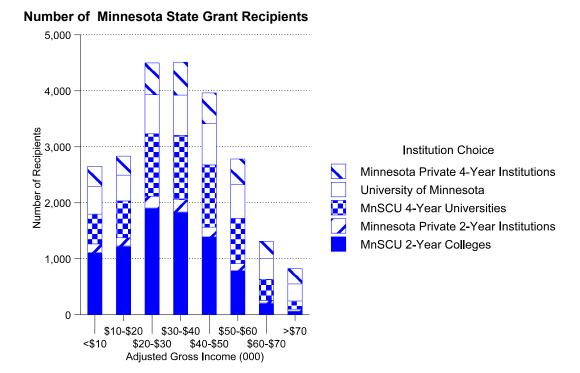


# A. Attendance Strategy: Registered for Fewer Than 30 Credits in Fiscal Year 2003

The following table and charts include Minnesota State Grant Recipients in the categories highlighted				
Family Status         Choice of Attendance Strategy         Choice of Institution Attended				
Dependent Students		MnSCU 2–Year Colleges		
Married with children, applying as Independent Students	Registered for fewer than 30 credits during the fiscal year.	Minnesota Private 2–Year Institutions		
Unmarried with children, applying as Independent Students	Registered for at least 30 credits during	MnSCU 4–Year Universities		
Married with no children, applying as Independent Students	the fiscal year.	University of Minnesota		
Single independent students		Minnesota Private 4–Year Institutions		

Adjusted Gross Income	Number of Minnesota State Grant Recipients	Combined Federal Pell and Minnesota State Grant Awards (Million)	Minnesota State Grant Awards (Million)
Less than \$10,000	2,652	\$10.36	\$3.09
\$10,000 to \$19,999	2,834	\$10.63	\$4.59
\$20,000 to \$29,999	4,498	\$15.04	\$8.61
\$30,000 to \$39,999	4,512	\$12.14	\$8.25
\$40,000 to \$49,999	3,963	\$8.27	\$6.32
\$50,000 to \$59,999	2,783	\$4.69	\$3.99
\$60,000 to \$69,999	1,312	\$1.90	\$1.71
\$70,000 and Over	826	\$0.90	\$0.85
Total	23,380	\$63.93	\$37.40

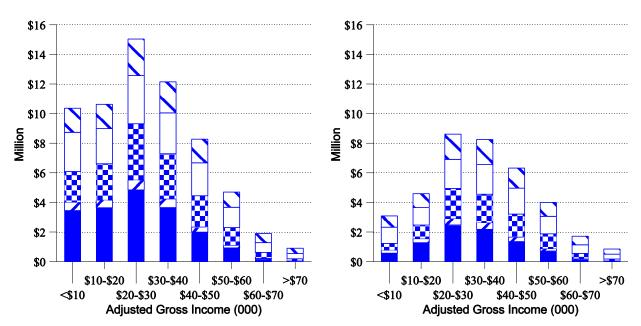
Adjusted Gross Income is parental income for dependent students.



## Minnesota State Grant Statistics: Recipients Applying as Dependent Students, Registered for Fewer Than 30 Credits, Fiscal Year 2003

Combined Federal Pell and Minnesota State Grant Awards





#### 1. Institution Choice: MnSCU Two-Year Colleges

The following table includes Minnesota State Grant Recipients in the categories highlighted				
Family Status     Choice of Attendance Strategy     Choice of Institution Attended				
Dependent Students		MnSCU 2–Year Colleges		
Married with children, applying as Independent Students	Registered for fewer than 30 credits during the fiscal year.	Minnesota Private 2–Year Institutions		
Unmarried with children, applying as Independent Students	Registered for at least 30 credits during	MnSCU 4–Year Universities		
Married with no children, applying as Independent Students	the fiscal year.	University of Minnesota		
Single independent students		Minnesota Private 4–Year Institutions		

Adjusted Gross Income	Number of Minnesota State Grant Recipients	Combined Federal Pell and Minnesota State Grant Awards (Million)	Minnesota State Grant Awards (Million)
Less than \$10,000	1,114	\$3.45	\$0.57
\$10,000 to \$19,999	1,229	\$3.64	\$1.27
\$20,000 to \$29,999	1,907	\$4.84	\$2.47
\$30,000 to \$39,999	1,835	\$3.65	\$2.18
\$40,000 to \$49,999	1,390	\$1.99	\$1.36
\$50,000 to \$59,999	788	\$0.93	\$0.71
\$60,000 to \$69,999	210	\$0.18	\$0.14
\$70,000 and Over	66	\$0.04	\$0.03
Total	8,539	\$18.71	\$8.74

Adjusted Gross Income is parental income for dependent students.

#### 2. Institution Choice: Minnesota Private Two-Year (Career) Institutions

The following table includes Minnesota State Grant Recipients in the categories highlighted				
Family Status	Choice of Attendance Strategy	Choice of Institution Attended		
Dependent Students Married with children, applying as Independent Students Unmarried with children, applying as Independent Students	De sietere d fan fawen than 20 ans dite	MnSCU 2–Year Colleges		
	Registered for fewer than 30 credits during the fiscal year.	Minnesota Private 2–Year Institutions		
	Registered for at least 30 credits during	MnSCU 4–Year Universities		
Married with no children, applying as Independent Students	the fiscal year.	University of Minnesota		
Single independent students		Minnesota Private 4–Year Institutions		

Adjusted Gross Income	Number of Minnesota State Grant Recipients	Combined Federal Pell and Minnesota State Grant Awards (Million)	Minnesota State Grant Awards (Million)
Less than \$10,000	153	\$0.57	\$0.21
\$10,000 to \$19,999	150	\$0.52	\$0.27
\$20,000 to \$29,999	211	\$0.68	\$0.43
\$30,000 to \$39,999	223	\$0.58	\$0.46
\$40,000 to \$49,999	176	\$0.35	\$0.30
\$50,000 to \$59,999	127	\$0.18	\$0.16
\$60,000 to \$69,999	47	\$0.05	\$0.05
\$70,000 and Over	35	\$0.03	\$0.03
Total	1,122	\$2.95	\$1.91

Adjusted Gross Income is parental income for dependent students.

#### 3. Institution Choice: MnSCU Four-Year Universities

The following table includes Minnesota State Grant Recipients in the categories highlighted				
Family Status     Choice of Attendance Strategy     Choice of Institution Attended				
Dependent Students	Desistand for fourse them 20 and the	MnSCU 2–Year Colleges		
Married with children, applying as Independent Students	Registered for fewer than 30 credits during the fiscal year.	Minnesota Private 2–Year Institutions		
Unmarried with children, applying as Independent Students	Registered for at least 30 credits during	MnSCU 4–Year Universities		
Married with no children, applying as Independent Students	the fiscal year.	University of Minnesota		
Single independent students		Minnesota Private 4–Year Institutions		

Adjusted Gross Income	Number of Minnesota State Grant Recipients	Combined Federal Pell and Minnesota State Grant Awards (Million)	Minnesota State Grant Awards (Million)
Less than \$10,000	531	\$2.07	\$0.45
\$10,000 to \$19,999	655	\$2.45	\$0.93
\$20,000 to \$29,999	1,115	\$3.80	\$2.04
\$30,000 to \$39,999	1,146	\$3.05	\$1.91
\$40,000 to \$49,999	1,110	\$2.12	\$1.56
\$50,000 to \$59,999	807	\$1.19	\$1.00
\$60,000 to \$69,999	376	\$0.39	\$0.36
\$70,000 and Over	146	\$0.11	\$0.11
Total	5,886	\$15.18	\$8.34

Adjusted Gross Income is parental income for dependent students.

#### 4. Institution Choice: University of Minnesota

The following table includes Minnesota State Grant Recipients in the categories highlighted				
Family Status     Choice of Attendance Strategy     Choice of Institution Attended				
Dependent Students		MnSCU 2–Year Colleges		
Married with children, applying as Independent Students	Registered for fewer than 30 credits during the fiscal year.	Minnesota Private 2–Year Institutions		
Unmarried with children, applying as Independent Students	Registered for at least 30 credits during	MnSCU 4–Year Universities		
Married with no children, applying as Independent Students	the fiscal year.	University of Minnesota		
Single independent students		Minnesota Private 4–Year Institutions		

Adjusted Gross Income	Number of Minnesota State Grant Recipients	Combined Federal Pell and Minnesota State Grant Awards (Million)	Minnesota State Grant Awards (Million)
Less than \$10,000	490	\$2.65	\$1.10
\$10,000 to \$19,999	460	\$2.38	\$1.19
\$20,000 to \$29,999	697	\$3.25	\$1.97
\$30,000 to \$39,999	720	\$2.77	\$2.01
\$40,000 to \$49,999	739	\$2.22	\$1.75
\$50,000 to \$59,999	604	\$1.37	\$1.18
\$60,000 to \$69,999	372	\$0.65	\$0.59
\$70,000 and Over	304	\$0.36	\$0.33
Total	4,386	\$15.66	\$10.11

Adjusted Gross Income is parental income for dependent students.

#### 5. Institution Choice: Minnesota Private Four-Year Institutions

The following table includes Minnesota State Grant Recipients in the categories highlighted				
Family Status	Choice of Attendance Strategy	Choice of Institution Attended		
Dependent Students		MnSCU 2-Year Colleges		
Married with children, applying as Independent Students	Registered for fewer than 30 credits during the fiscal year.	Minnesota Private 2–Year Institutions		
Unmarried with children, applying as Independent Students	Registered for at least 30 credits during	MnSCU 4-Year Universities		
Married with no children, applying as Independent Students	the fiscal year.	University of Minnesota		
Single independent students		Minnesota Private 4–Year Institutions		

Adjusted Gross Income	Number of Minnesota State Grant Recipients	Combined Federal Pell and Minnesota State Grant Awards (Million)	Minnesota State Grant Awards (Million)
Less than \$10,000	364	\$1.63	\$0.76
\$10,000 to \$19,999	340	\$1.64	\$0.93
\$20,000 to \$29,999	568	\$2.47	\$1.70
\$30,000 to \$39,999	588	\$2.09	\$1.69
\$40,000 to \$49,999	548	\$1.60	\$1.35
\$50,000 to \$59,999	457	\$1.03	\$0.94
\$60,000 to \$69,999	307	\$0.62	\$0.58
\$70,000 and Over	275	\$0.36	\$0.35
Total	3,447	\$11.43	\$8.30

Adjusted Gross Income is parental income for dependent students.

# B. Attendance Strategy: Registered for at Least 30 Credits, Fiscal Year 2003

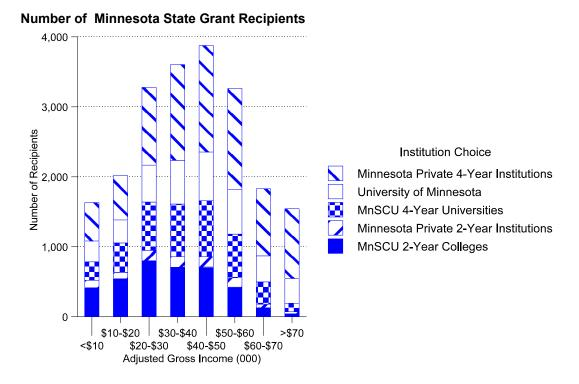
The following table and charts include Minnesota State Grant Recipients in the categories highlighted				
Family Status     Choice of Attendance Strategy     Choice of Institution Attended				
Dependent Students		MnSCU 2–Year Colleges		
Married with children, applying as Independent Students	Registered for fewer than 30 credits during the fiscal year.	Minnesota Private 2–Year Institutions		
Unmarried with children, applying as Independent Students	MnSCU 4–Year Universities Registered for at least 30 credits			
Married with no children, applying as Independent Students	during the fiscal year.	University of Minnesota		
Single independent students		Minnesota Private 4–Year Institutions		

Adjusted Gross Income	Number of Minnesota State Grant Recipients	Combined Federal Pell and Minnesota State Grant Awards (Million)	Minnesota State Grant Awards (Million)
Less than \$10,000	1,632	\$10.35	\$4.53
\$10,000 to \$19,999	2,019	\$12.11	\$6.22
\$20,000 to \$29,999	3,278	\$18.36	\$11.51
\$30,000 to \$39,999	3,604	\$17.04	\$12.36
\$40,000 to \$49,999	3,875	\$14.30	\$11.71
\$50,000 to \$59,999	3,264	\$9.53	\$8.47
\$60,000 to \$69,999	1,830	\$4.51	\$4.26
\$70,000 and Over	1,543	\$2.72	\$2.62
Total	21,045	\$88.92	\$61.68

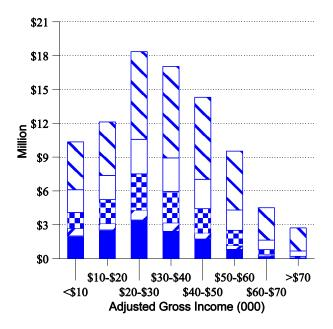
Adjusted Gross Income is parental income for dependent students.

Source: Minnesota Higher Education Services Office

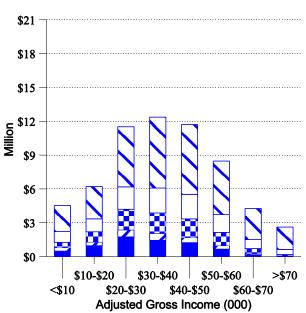




## Combined Federal Pell and Minnesota State Grant Awards



#### **Minnesota State Grant Awards**



#### 1. Institution Choice: MnSCU Two-Year Colleges

The following table includes Minnesota State Grant Recipients in the categories highlighted				
Family Status     Choice of Attendance Strategy     Choice of Institution Attended				
Dependent Students	Dependent Students MnSCU 2-Year Colleges			
Married with children, applying as Independent Students	Registered for fewer than 30 credits during the fiscal year.	Minnesota Private 2–Year Institutions		
Unmarried with children, applying as Independent Students	Registered for at least 30 credits	MnSCU 4–Year Universities		
Married with no children, applying as Independent Students	during the fiscal year.	University of Minnesota		
Single independent students		Minnesota Private 4–Year Institutions		

Adjusted Gross Income	Number of Minnesota State Grant Recipients	Combined Federal Pell and Minnesota State Grant Awards (Million)	Minnesota State Grant Awards (Million)
Less than \$10,000	419	\$2.01	\$0.48
\$10,000 to \$19,999	545	\$2.54	\$0.97
\$20,000 to \$29,999	800	\$3.42	\$1.74
\$30,000 to \$39,999	708	\$2.41	\$1.44
\$40,000 to \$49,999	712	\$1.73	\$1.24
\$50,000 to \$59,999	423	\$0.81	\$0.66
\$60,000 to \$69,999	129	\$0.19	\$0.16
\$70,000 and Over	43	\$0.04	\$0.04
Total	3,779	\$13.15	\$6.72

Adjusted Gross Income is parental income for dependent students.

#### 2. Institution Choice: Minnesota Private Two-Year (Career) Institutions

The following table includes Minnesota State Grant Recipients in the categories highlighted			
Family Status	Choice of Attendance Strategy	Choice of Institution Attended	
Dependent Students	Desistand for forwardh an 20 and lite	MnSCU 2–Year Colleges	
Married with children, applying as Independent Students	Registered for fewer than 30 credits during the fiscal year.	Minnesota Private 2–Year Institutions	
Unmarried with children, applying as Independent Students	Registered for at least 30 credits	MnSCU 4–Year Universities	
Married with no children, applying as Independent Students	during the fiscal year.	University of Minnesota	
Single independent students		Minnesota Private 4–Year Institutions	

Adjusted Gross Income	Number of Minnesota State Grant Recipients	Combined Federal Pell and Minnesota State Grant Awards (Million)	Minnesota State Grant Awards (Million)
Less than \$10,000	103	\$0.67	\$0.32
\$10,000 to \$19,999	87	\$0.56	\$0.31
\$20,000 to \$29,999	149	\$0.88	\$0.62
\$30,000 to \$39,999	153	\$0.76	\$0.62
\$40,000 to \$49,999	149	\$0.53	\$0.46
\$50,000 to \$59,999	136	\$0.34	\$0.32
\$60,000 to \$69,999	52	\$0.13	\$0.12
\$70,000 and Over	30	\$0.04	\$0.04
Total	859	\$3.91	\$2.81

Adjusted Gross Income is parental income for dependent students.

#### 3. Institution Choice: MnSCU Four-Year Universities

The following table includes Minnesota State Grant Recipients in the categories highlighted				
Family Status     Choice of Attendance Strategy     Choice of Institution Attended				
Dependent Students	Desistand for four than 20 gradits	MnSCU 2-Year Colleges		
Married with children, applying as Independent students	Registered for fewer than 30 credits during the fiscal year.	Minnesota Private 2–Year Institutions		
Unmarried with children, applying as Independent students	Registered for at least 30 credits	MnSCU 4–Year Universities		
Married with no children, applying as Independent students	during the fiscal year.	University of Minnesota		
Single independent students		Minnesota Private 4–Year Institutions		

Adjusted Gross Income	Number of Minnesota State Grant Recipients	Combined Federal Pell and Minnesota State Grant Awards (Million)	Minnesota State Grant Awards (Million)
Less than \$10,000	264	\$1.42	\$0.46
\$10,000 to \$19,999	423	\$2.14	\$0.92
\$20,000 to \$29,999	691	\$3.21	\$1.82
\$30,000 to \$39,999	750	\$2.78	\$1.81
\$40,000 to \$49,999	797	\$2.16	\$1.65
\$50,000 to \$59,999	622	\$1.35	\$1.17
\$60,000 to \$69,999	318	\$0.47	\$0.44
\$70,000 and Over	120	\$0.12	\$0.11
Total	3,985	\$13.65	\$8.37

Adjusted Gross Income is parental income for dependent students.

#### 4. Institution Choice: University of Minnesota

The following table includes Minnesota State Grant Recipients in the categories highlighted				
Family Status     Choice of Attendance Strategy     Choice of Institution Attended				
Dependent Students	Desistand for forwardhan 20 and ite	MnSCU 2-Year Colleges		
Married with children, applying as Independent students	Registered for fewer than 30 credits during the fiscal year.	Minnesota Private 2–Year Institutions		
Unmarried with children, applying as Independent students	Registered for at least 30 credits	MnSCU 4–Year Universities		
Married with no children, applying as Independent students	during the fiscal year.	University of Minnesota		
Single independent students		Minnesota Private 4–Year Institutions		

Adjusted Gross Income	Number of Minnesota State Grant Recipients	Combined Federal Pell and Minnesota State Grant Awards (Million)	Minnesota State Grant Awards (Million)
Less than \$10,000	297	\$2.02	\$0.96
\$10,000 to \$19,999	329	\$2.14	\$1.15
\$20,000 to \$29,999	527	\$3.06	\$2.00
\$30,000 to \$39,999	624	\$2.98	\$2.21
\$40,000 to \$49,999	696	\$2.60	\$2.17
\$50,000 to \$59,999	642	\$1.80	\$1.59
\$60,000 to \$69,999	371	\$0.85	\$0.80
\$70,000 and Over	355	\$0.47	\$0.45
Total	3,841	\$15.93	\$11.32

Adjusted Gross Income is parental income for dependent students.

#### 5. Institution Choice: Minnesota Private Four-Year Institutions

The following table includes Minnesota State Grant Recipients in the categories highlighted			
Family Status	Choice of Attendance Strategy	Choice of Institution Attended	
Dependent Students	Desistant for forward have 20 and the	MnSCU 2-Year Colleges	
Married with children, applying as Independent students	Registered for fewer than 30 credits during the fiscal year.	Minnesota Private 2–Year Institutions	
Unmarried with children, applying as Independent students	Registered for at least 30 credits	MnSCU 4–Year Universities	
Married with no children, applying as Independent students	during the fiscal year.	University of Minnesota	
Single independent students		Minnesota Private 4–Year Institutions	

Adjusted Gross Income	Number of Minnesota State Grant Recipients	Combined Federal Pell and Minnesota State Grant Awards (Million)	Minnesota State Grant Awards (Million)
Less than \$10,000	549	\$4.24	\$2.32
\$10,000 to \$19,999	635	\$4.74	\$2.87
\$20,000 to \$29,999	1,111	\$7.78	\$5.33
\$30,000 to \$39,999	1,369	\$8.11	\$6.29
\$40,000 to \$49,999	1,521	\$7.27	\$6.20
\$50,000 to \$59,999	1,441	\$5.22	\$4.74
\$60,000 to \$69,999	960	\$2.87	\$2.75
\$70,000 and Over	995	\$2.05	\$1.97
Total	8,581	\$42.29	\$32.46

Adjusted Gross Income is parental income for dependent students.

### II. Family Status: Married Students with Children, Applying as Independent Students

The following table and charts include Minnesota State Grant Recipients in the categories highlighted			
Family Status	Choice of Attendance Strategy	Choice of Institution Attended	
Dependent Students	Desistant for forwarthan 20 and its	MnSCU 2–Year Colleges	
Married with children, applying as Independent students	Registered for fewer than 30 credits during the fiscal year.	Minnesota Private 2–Year Institutions	
Unmarried with children, applying as Independent students	Registered for at least 30 credits	MnSCU 4–Year Universities	
Married with no children, applying as Independent students	during the fiscal year.	University of Minnesota	
Single independent students		Minnesota Private 4–Year Institutions	

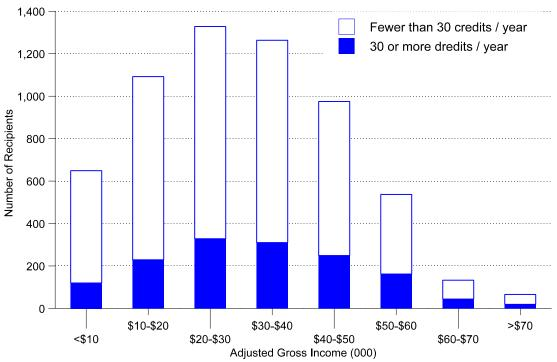
Adjusted Gross Income	Number of Minnesota State Grant Recipients	Combined Federal Pell and Minnesota State Grant Award (Million)	Minnesota State Grant Award (Million)
Less than \$10,000	649	\$2.31	\$0.55
\$10,000 to \$19,999	1,092	\$3.99	\$0.98
\$20,000 to \$29,999	1,328	\$4.75	\$1.35
\$30,000 to \$39,999	1,263	\$3.86	\$1.30
\$40,000 to \$49,999	975	\$2.14	\$1.16
\$50,000 to \$59,999	537	\$0.94	\$0.67
\$60,000 to \$69,999	133	\$0.21	\$0.17
\$70,000 and Over	66	\$0.10	\$0.09
Total	6,043	\$18.29	\$6.26

Adjusted Gross Income for married students is the income of the student and spouse.

Source: Minnesota Higher Education Services Office

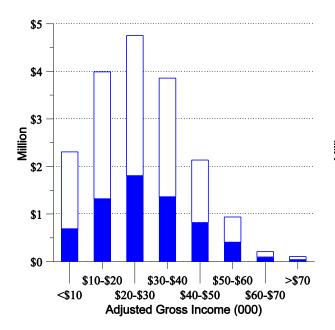
Г

## Minnesota State Grant Statistics: Married Students with Children, Applying as Independent Students, Fiscal Year 2003

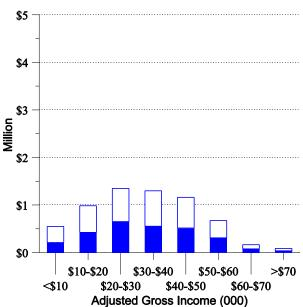


Number of Minnesota State Grant Recipients

## Combined Federal Pell and Minnesota State Grant Awards



**Minnesota State Grant Awards** 



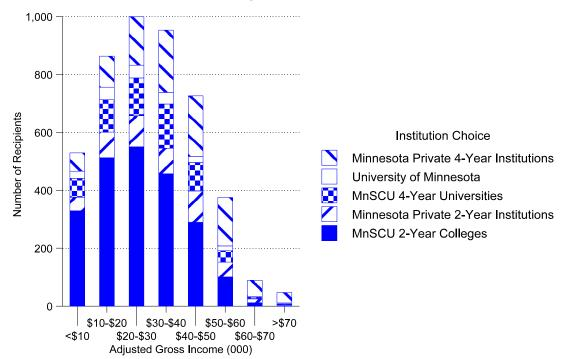
# A. Attendance Strategy: Registered for Fewer Than 30 Credits in Fiscal Year 2003

The following table and charts include Minnesota State Grant Recipients in the categories highlighted				
Family Status     Choice of Attendance Strategy     Choice of Institution Attended				
Dependent Students	De nietened fan fewen them 20 anodite	MnSCU 2–Year Colleges		
Married with children, applying as Independent students	Registered for fewer than 30 credits during the fiscal year.         Minnesota Private 2–Year Institutio			
Unmarried with children, applying as Independent students	Registered for at least 30 credits during	MnSCU 4–Year Universities		
Married with no children, applying as Independent students	the fiscal year.	University of Minnesota		
Single independent students		Minnesota Private 4–Year Institutions		

Adjusted Gross Income	Number of Minnesota State Grant Recipients	Combined Federal Pell and Minnesota State Grant Award (Million)	Minnesota State Grant Award (Million)
Less than \$10,000	529	\$1.62	\$0.34
\$10,000 to \$19,999	863	\$2.67	\$0.56
\$20,000 to \$29,999	1,000	\$2.95	\$0.70
\$30,000 to \$39,999	953	\$2.50	\$0.74
\$40,000 to \$49,999	726	\$1.31	\$0.64
\$50,000 to \$59,999	375	\$0.53	\$0.36
\$60,000 to \$69,999	89	\$0.11	\$0.09
\$70,000 and Over	47	\$0.06	\$0.05
Total	4,582	\$11.74	\$3.48

Adjusted Gross Income for married students is the income of the student and spouse.

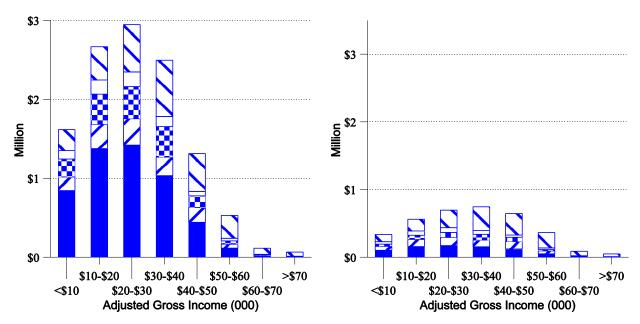
# Minnesota State Grant Statistics: Married Students with Children, Applying as Dependent Students, Registered for Fewer Than 30 Credits, Fiscal Year 2003



#### Number of Minnesota State Grant Recipients

## Combined Federal Pell and Minnesota State Grant Awards

**Minnesota State Grant Awards** 



#### 1. Institution Choice: MnSCU Two-Year Colleges

The following table includes Minnesota State Grant Recipients in the categories highlighted				
Family Status     Choice of Attendance Strategy     Choice of Institution Attended				
Dependent Students		MnSCU 2–Year Colleges		
Married with children, applying as Independent students	Registered for fewer than 30 credits during the fiscal year.	Minnesota Private 2–Year Institutions		
Unmarried with children, applying as Independent students	Registered for at least 30 credits during	MnSCU 4–Year Universities		
Married with no children, applying as Independent students	the fiscal year.	University of Minnesota		
Single independent students		Minnesota Private 4–Year Institutions		

Adjusted Gross Income	Number of Minnesota State Grant Recipients	Combined Federal Pell and Minnesota State Grant Award (Million)	Minnesota State Grant Award (Million)
Less than \$10,000	329	\$0.84	\$0.10
\$10,000 to \$19,999	513	\$1.38	\$0.16
\$20,000 to \$29,999	550	\$1.42	\$0.17
\$30,000 to \$39,999	457	\$1.03	\$0.15
\$40,000 to \$49,999	290	\$0.44	\$0.12
\$50,000 to \$59,999	101	\$0.11	\$0.05
\$60,000 to \$69,999	12	\$0.01	\$0.00
\$70,000 and Over	4	\$0.00	\$0.00
Total	2,256	\$5.25	\$0.76

Adjusted Gross Income for married students is the income of the student and spouse.

#### 2. Institution Choice: Minnesota Private Two-Year (Career) Institutions

The following table includes Minnesota State Grant Recipients in the categories highlighted			
Family Status     Choice of Attendance Strategy     Choice of Institution Attended			
Dependent Students	Devictored for forwardhan 20 and ite	MnSCU 2–Year Colleges	
Married with children, applying as Independent students	Registered for fewer than 30 credits during the fiscal year.	Minnesota Private 2–Year Institutions	
Unmarried with children, applying as Independent students	Registered for at least 30 credits during	MnSCU 4–Year Universities	
Married with no children, applying as Independent students	the fiscal year.	University of Minnesota	
Single independent students		Minnesota Private 4–Year Institutions	

Adjusted Gross Income	Number of Minnesota State Grant Recipients	Combined Federal Pell and Minnesota State Grant Award (Million)	Minnesota State Grant Award (Million)
Less than \$10,000	47	\$0.17	\$0.06
\$10,000 to \$19,999	88	\$0.31	\$0.11
\$20,000 to \$29,999	108	\$0.33	\$0.12
\$30,000 to \$39,999	88	\$0.23	\$0.10
\$40,000 to \$49,999	108	\$0.19	\$0.11
\$50,000 to \$59,999	51	\$0.05	\$0.04
\$60,000 to \$69,999	13	\$0.01	\$0.01
\$70,000 and Over	2	\$0.00	\$0.00
Total	505	\$1.30	\$0.56

Adjusted Gross Income for married students is the income of the student and spouse.

#### 3. Institution Choice: MnSCU Four-Year Universities

The following table includes Minnesota State Grant Recipients in the categories highlighted				
Family Status     Choice of Attendance Strategy     Choice of Institution Attended				
Dependent Students	MnSCU 2-Year Colleges			
Registered for fewer than 30 credits           Married with children, applying as         during the fiscal year.           ndependent students         during the fiscal year.		Minnesota Private 2–Year Institutions		
Unmarried with children, applying as Independent students	Registered for at least 30 credits during	MnSCU 4–Year Universities		
Married with no children, applying as Independent students	the fiscal year.	University of Minnesota		
Single independent students		Minnesota Private 4–Year Institutions		

Adjusted Gross Income	Number of Minnesota State Grant Recipients	Combined Federal Pell and Minnesota State Grant Award (Million)	Minnesota State Grant Award (Million)
Less than \$10,000	65	\$0.23	\$0.03
\$10,000 to \$19,999	112	\$0.38	\$0.06
\$20,000 to \$29,999	130	\$0.41	\$0.07
\$30,000 to \$39,999	153	\$0.39	\$0.08
\$40,000 to \$49,999	98	\$0.15	\$0.06
\$50,000 to \$59,999	39	\$0.04	\$0.02
\$60,000 to \$69,999	6	\$0.01	\$0.00
\$70,000 and Over	2	\$0.00	\$0.00
Total	605	\$1.60	\$0.33

Adjusted Gross Income for married students is the income of the student and spouse.

#### 4. Institution Choice: University of Minnesota

The following table includes Minnesota State Grant Recipients in the categories highlighted			
Family Status	Choice of Choice of Institution Attended		
Dependent Students	Desistand for forwar than 20 and its	MnSCU 2-Year Colleges	
Married with children, applying as Independent students	Registered for fewer than 30 credits during the fiscal year.	Minnesota Private 2–Year Institutions	
Unmarried with children, applying as Independent students	Registered for at least 30 credits during	MnSCU 4–Year Universities	
Married with no children, applying as Independent students	the fiscal year.	University of Minnesota	
Single independent students		Minnesota Private 4–Year Institutions	

Adjusted Gross Income	Number of Minnesota State Grant Recipients	Combined Federal Pell and Minnesota State Grant Award (Million)	Minnesota State Grant Award (Million)
Less than \$10,000	25	\$0.11	\$0.04
\$10,000 to \$19,999	43	\$0.18	\$0.06
\$20,000 to \$29,999	44	\$0.19	\$0.07
\$30,000 to \$39,999	40	\$0.13	\$0.06
\$40,000 to \$49,999	21	\$0.06	\$0.03
\$50,000 to \$59,999	17	\$0.03	\$0.02
\$60,000 to \$69,999	3	\$0.00	\$0.00
\$70,000 and Over	3	\$0.00	\$0.00
Total	196	\$0.70	\$0.29

Adjusted Gross Income for married students is the income of the student and spouse.

#### 5. Institution Choice: Minnesota Private Four-Year Institutions

The following table includes Minnesota State Grant Recipients in the categories highlighted			
Family Status	Choice of Attendance Strategy	Choice of Institution Attended	
Dependent Students	Desistand for fower than 20 credits	MnSCU 2-Year Colleges	
Married with children, applying as Independent students	Registered for fewer than 30 credits during the fiscal year.	Minnesota Private 2–Year Institutions	
Unmarried with children, applying as Independent students	Registered for at least 30 credits during	MnSCU 4-Year Universities	
Married with no children, applying as Independent students	the fiscal year.	University of Minnesota	
Single independent students		Minnesota Private 4–Year Institutions	

Adjusted Gross Income	Number of Minnesota State Grant Recipients	Combined Federal Pell and Minnesota State Grant Award (Million)	Minnesota State Grant Award (Million)
Less than \$10,000	63	\$0.26	\$0.11
\$10,000 to \$19,999	107	\$0.42	\$0.17
\$20,000 to \$29,999	168	\$0.60	\$0.26
\$30,000 to \$39,999	215	\$0.71	\$0.35
\$40,000 to \$49,999	209	\$0.48	\$0.32
\$50,000 to \$59,999	167	\$0.29	\$0.23
\$60,000 to \$69,999	55	\$0.08	\$0.07
\$70,000 and Over	36	\$0.05	\$0.04
Total	1,020	\$2.89	\$1.54

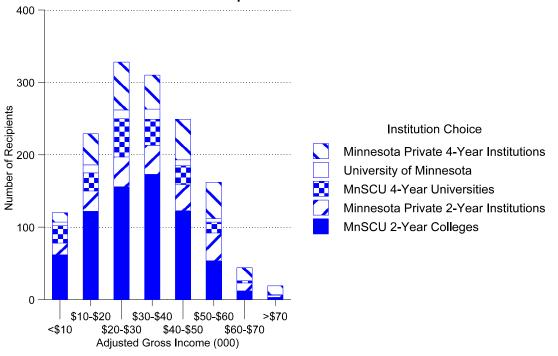
Adjusted Gross Income for married students is the income of the student and spouse.

# B. Attendance Strategy: Registered for at Least 30 Credits, Fiscal Year 2003

The following table and charts include Minnesota State Grant Recipients in the categories highlighted				
Family Status     Choice of Attendance Strategy     Choice of Institution Attended				
Dependent Students	MnSCU 2–Year Colleges			
Married with children, applying as Independent students	Registered for fewer than 30 credits during the fiscal year.	Minnesota Private 2–Year Institutions		
Unmarried with children, applying as Independent students	Registered for at least 30 credits	MnSCU 4–Year Universities		
Married with no children, applying as Independent students	during the fiscal year.	University of Minnesota		
Single independent students		Minnesota Private 4–Year Institutions		

Adjusted Gross Income	Number of Minnesota State Grant Recipients	Combined Federal Pell and Minnesota State Grant Awards (Million)	Minnesota State Grant Awards (Million)
Less than \$10,000	120	\$0.69	\$0.21
\$10,000 to \$19,999	229	\$1.32	\$0.42
\$20,000 to \$29,999	328	\$1.81	\$0.65
\$30,000 to \$39,999	310	\$1.36	\$0.55
\$40,000 to \$49,999	249	\$0.82	\$0.52
\$50,000 to \$59,999	162	\$0.41	\$0.31
\$60,000 to \$69,999	44	\$0.10	\$0.08
\$70,000 and Over	19	\$0.04	\$0.04
Total	1,461	\$6.55	\$2.79

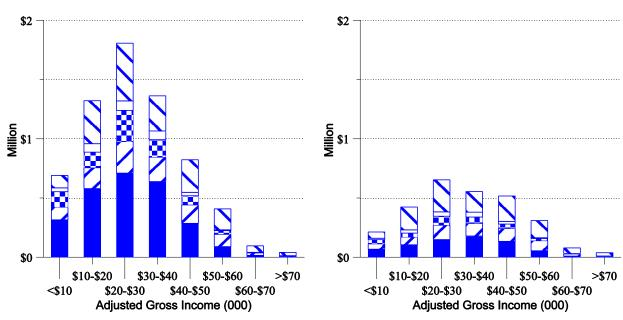
Adjusted Gross Income for married students is the income of the student and spouse.



Number of Minnesota State Grant Recipients

# Combined Federal Pell and Minnesota State Grant Awards

#### **Minnesota State Grant Awards**



#### 1. Institution Choice: MnSCU Two-Year Colleges

The following table includes Minnesota State Grant Recipients in the categories highlighted				
Family Status     Choice of Attendance Strategy     Choice of Institution Attended				
Dependent Students	MnSCU 2–Year Colleges			
Married with children, applying as Independent students	Registered for fewer than 30 credits during the fiscal year. Minnesota Private 2–Year			
Unmarried with children, applying as Independent students	Registered for at least 30 credits	MnSCU 4–Year Universities		
Married with no children, applying as Independent students	during the fiscal year.	University of Minnesota		
Single independent students		Minnesota Private 4–Year Institutions		

Adjusted Gross Income	Number of Minnesota State Grant Recipients	Combined Federal Pell and Minnesota State Grant Awards (Million)	Minnesota State Grant Awards (Million)
Less than \$10,000	62	\$0.32	\$0.07
\$10,000 to \$19,999	122	\$0.58	\$0.10
\$20,000 to \$29,999	156	\$0.71	\$0.15
\$30,000 to \$39,999	173	\$0.64	\$0.18
\$40,000 to \$49,999	123	\$0.29	\$0.13
\$50,000 to \$59,999	54	\$0.09	\$0.05
\$60,000 to \$69,999	12	\$0.02	\$0.01
\$70,000 and Over	3	\$0.00	\$0.00
Total	705	\$2.64	\$0.70

Adjusted Gross Income for married students is the income of the student and spouse.

#### 2. Institution Choice: Minnesota Private Two-Year (Career) Institutions

The following table includes Minnesota State Grant Recipients in the categories highlighted				
Family Status         Choice of Attendance Strategy         Choice of Institution Attended				
Dependent Students	Degistered for fower then 20 credite	MnSCU 2–Year Colleges		
Married with children, applying as Independent students	Registered for fewer than 30 credits during the fiscal year.	Minnesota Private 2–Year Institutions		
Unmarried with children, applying as Independent students	Registered for at least 30 credits	MnSCU 4–Year Universities		
Married with no children, applying as Independent students	during the fiscal year.	University of Minnesota		
Single independent students		Minnesota Private 4–Year Institutions		

Adjusted Gross Income	Number of Minnesota State Grant Recipients	Combined Federal Pell and Minnesota State Grant Awards (Million)	Minnesota State Grant Awards (Million)
Less than \$10,000	16	\$0.11	\$0.05
\$10,000 to \$19,999	28	\$0.18	\$0.06
\$20,000 to \$29,999	41	\$0.27	\$0.12
\$30,000 to \$39,999	40	\$0.21	\$0.11
\$40,000 to \$49,999	36	\$0.16	\$0.11
\$50,000 to \$59,999	38	\$0.10	\$0.09
\$60,000 to \$69,999	11	\$0.02	\$0.02
\$70,000 and Over	3	\$0.01	\$0.01
Total	213	\$1.04	\$0.56

Adjusted Gross Income for married students is the income of the student and spouse.

#### 3. Institution Choice: MnSCU Four-Year Universities

The following table includes Minnesota State Grant Recipients in the categories highlighted				
Family Status	Choice of Choice of Institution Attended			
Dependent Students	Degistered for fower than 20 gradite	MnSCU 2-Year Colleges		
Married with children, applying as Independent students	ng as Registered for fewer than 30 credits during the fiscal year. Minnesota Private 2-			
Unmarried with children, applying as Independent students	MnSCU 4–Year Universitie			
Married with no children, applying as Independent students	during the fiscal year.	University of Minnesota		
Single independent students		Minnesota Private 4–Year Institutions		

Adjusted Gross Income	Number of Minnesota State Grant Recipients	Combined Federal Pell and Minnesota State Grant Awards (Million)	Minnesota State Grant Awards (Million)
Less than \$10,000	24	\$0.13	\$0.03
\$10,000 to \$19,999	25	\$0.13	\$0.03
\$20,000 to \$29,999	53	\$0.26	\$0.08
\$30,000 to \$39,999	36	\$0.15	\$0.05
\$40,000 to \$49,999	26	\$0.08	\$0.04
\$50,000 to \$59,999	15	\$0.03	\$0.02
\$60,000 to \$69,999	3	\$0.01	\$0.00
\$70,000 and Over	1	\$0.00	\$0.00
Total	183	\$0.79	\$0.26

Adjusted Gross Income is parental income for dependent students and student and spouse income for others.

## 4. Institution Choice: University of Minnesota

The following table includes Minnesota State Grant Recipients in the categories highlighted				
Family Status     Choice of Attendance Strategy     Choice of Institution Attended				
Dependent Students	Desistand for fower than 20 and its	MnSCU 2-Year Colleges		
Married with children, applying as Independent students	Registered for fewer than 30 credits during the fiscal year.	Minnesota Private 2–Year Institutions		
Unmarried with children, applying as Independent students	Registered for at least 30 credits	MnSCU 4-Year Universities		
Married with no children, applying as Independent students	during the fiscal year.	University of Minnesota		
Single independent students		Minnesota Private 4–Year Institutions		

Adjusted Gross Income	Number of Minnesota State Grant Recipients	Combined Federal Pell and Minnesota State Grant Awards (Million)	Minnesota State Grant Awards (Million)
Less than \$10,000	5	\$0.03	\$0.01
\$10,000 to \$19,999	11	\$0.07	\$0.03
\$20,000 to \$29,999	12	\$0.08	\$0.04
\$30,000 to \$39,999	14	\$0.07	\$0.04
\$40,000 to \$49,999	8	\$0.03	\$0.02
\$50,000 to \$59,999	5	\$0.01	\$0.01
\$60,000 to \$69,999	0	\$0.00	\$0.00
\$70,000 and Over	0	\$0.00	\$0.00
Total	55	\$0.29	\$0.15

Adjusted Gross Income for married students is the income of the student and spouse.

#### 5. Institution Choice: Minnesota Private Four-Year Institutions

The following table includes Minnesota State Grant Recipients in the categories highlighted			
Family Status	Choice of Attendance Strategy	Choice of Institution Attended	
Dependent Students	Desistand for forwardthan 20 and the	MnSCU 2-Year Colleges	
Married with children, applying as Independent students	Registered for fewer than 30 credits during the fiscal year.	Minnesota Private 2–Year Institutions	
Unmarried with children, applying as Independent students	Registered for at least 30 credits	MnSCU 4–Year Universities	
Married with no children, applying as Independent students	during the fiscal year.	University of Minnesota	
Single independent students		Minnesota Private 4–Year Institutions	

Adjusted Gross Income	Number of Minnesota State Grant Recipients	Combined Federal Pell and Minnesota State Grant Awards (Million)	Minnesota State Grant Awards (Million)
Less than \$10,000	13	\$0.10	\$0.05
\$10,000 to \$19,999	43	\$0.36	\$0.19
\$20,000 to \$29,999	66	\$0.49	\$0.27
\$30,000 to \$39,999	47	\$0.30	\$0.17
\$40,000 to \$49,999	56	\$0.28	\$0.21
\$50,000 to \$59,999	50	\$0.18	\$0.15
\$60,000 to \$69,999	18	\$0.05	\$0.05
\$70,000 and Over	12	\$0.03	\$0.03
Total	305	\$1.78	\$1.12

Adjusted Gross Income for married students is the income of the student and spouse.

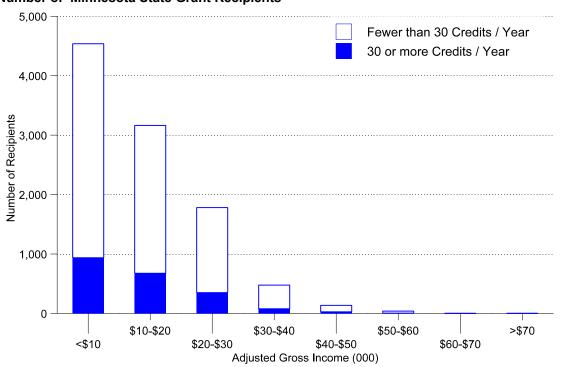
## III. Family Status: Unmarried Students with Children, Applying as Independent Students

The following table and chart include Minnesota State Grant Recipients in the categories highlighted				
Family Status     Choice of Attendance Strategy     Choice of Institution Attended				
Dependent Students	Registered for fewer than 30 credits	MnSCU 2–Year Colleges		
Married with children, applying as Independent students	during the fiscal year.	Minnesota Private 2–Year Institutions		
Unmarried with children, applying as Independent students	Registered for at least 30 credits	MnSCU 4–Year Universities		
Married with no children, applying as Independent students	during the fiscal year.	University of Minnesota		
Single independent students	Minnesota Private 4–Year Institutions			

Adjusted Gross Income	Number of Minnesota State Grant Recipients	Combined Federal Pell and Minnesota State Grant Award (Million)	Minnesota State Grant Award (Million)
Less than \$10,000	4,537	\$17.67	\$4.70
\$10,000 to \$19,999	3,163	\$11.98	\$3.31
\$20,000 to \$29,999	1,781	\$6.34	\$2.23
\$30,000 to \$39,999	476	\$1.39	\$0.65
\$40,000 to \$49,999	135	\$0.28	\$0.17
\$50,000 to \$59,999	39	\$0.05	\$0.04
\$60,000 to \$69,999	3	\$0.00	\$0.00
\$70,000 and Over	3	\$0.01	\$0.00
Total	10,137	\$37.73	\$11.11

Adjusted Gross Income for unmarried independent students is the income of the student.

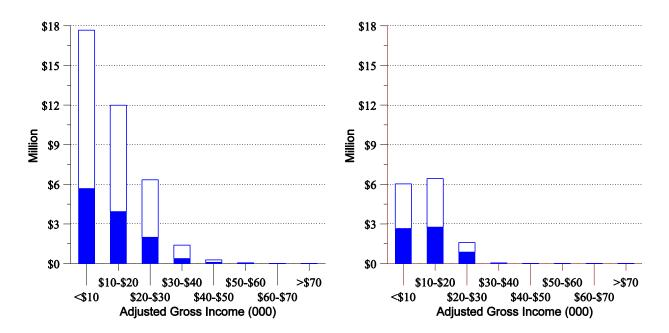
Minnesota State Grant Statistics: Unmarried Students with Children, Applying as Independent Students, Fiscal Year 2003



Number of Minnesota State Grant Recipients

Combined Federal Pell and Minnesota State Grant Awards





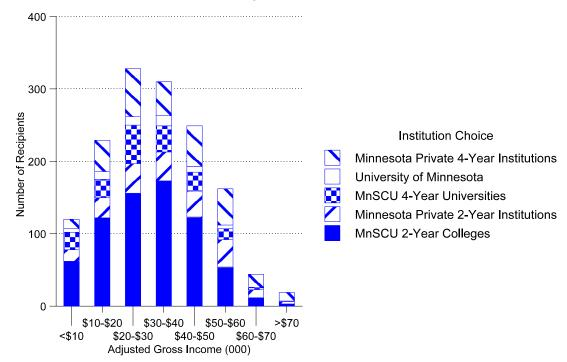
# A. Attendance Strategy: Registered for Fewer Than 30 Credits in Fiscal Year 2003

The following table includes Minnesota State Grant Recipients in the categories highlighted				
Family Status         Choice of Attendance Strategy         Choice of Institution Attended				
Dependent Students	Pagiatarad for fower than 20 aradita	MnSCU 2–Year Colleges		
Married with children, applying as Independent students	Registered for fewer than 30 credits during the fiscal year. Minnesota Private 2–Year Inst			
Unmarried with children, applying as Independent students	Registered for at least 30 credits during	MnSCU 4–Year Universities		
Married with no children, applying as Independent students	the fiscal year.	University of Minnesota		
Single independent students		Minnesota Private 4–Year Institutions		

Adjusted Gross Income	Number of Minnesota State Grant Recipients	Combined Federal Pell and Minnesota State Grant Award (Million)	Minnesota State Grant Award (Million)
Less than \$10,000	3,601	\$11.99	\$2.75
\$10,000 to \$19,999	2,488	\$8.05	\$1.95
\$20,000 to \$29,999	1,431	\$4.35	\$1.35
\$30,000 to \$39,999	398	\$1.01	\$0.44
\$40,000 to \$49,999	108	\$0.19	\$0.12
\$50,000 to \$59,999	34	\$0.04	\$0.03
\$60,000 to \$69,999	3	\$0.00	\$0.00
\$70,000 and Over	3	\$0.01	\$0.00
Total	8,066	\$25.66	\$6.65

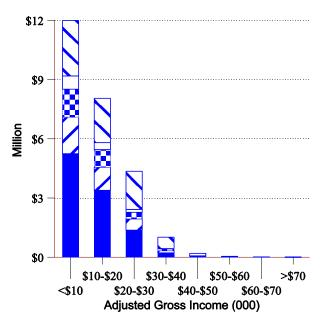
Adjusted Gross Income for unmarried independent students is the income of the student.

#### Minnesota State Grant Statistics: Unmarried Students with Children, Applying as Independent Students, Registered for Fewer Than 30 Credits, Fiscal Year 2003

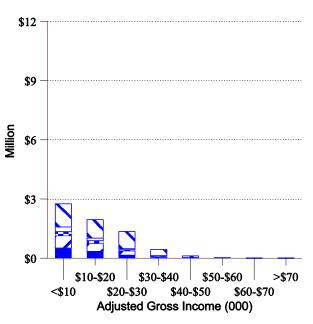


#### Number of Minnesota State Grant Recipients

# Combined Federal Pell and Minnesota State Grant Awards



#### **Minnesota State Grant Awards**



## 1. Institution Choice: MnSCU Two-Year Colleges

The following table includes Minnesota State Grant Recipients in the categories highlighted				
Family Status     Choice of Attendance Strategy     Choice of Institution Attended				
Dependent Students		MnSCU 2–Year Colleges		
Married with children, applying as Independent students	Registered for fewer than 30 credits during the fiscal year.	Minnesota Private 2–Year Institutions		
Unmarried with children, applying as Independent students	Registered for at least 30 credits during	MnSCU 4–Year Universities		
Married with no children, applying as Independent students	the fiscal year.	University of Minnesota		
Single independent students	Minnesota Private 4–Year Institutions			

Adjusted Gross Income	Number of Minnesota State Grant Recipients	Combined Federal Pell and Minnesota State Grant Award (Million)	Minnesota State Grant Award (Million)
Less than \$10,000	1,838	\$5.24	\$0.51
\$10,000 to \$19,999	1,212	\$3.39	\$0.34
\$20,000 to \$29,999	542	\$1.37	\$0.15
\$30,000 to \$39,999	98	\$0.22	\$0.03
\$40,000 to \$49,999	19	\$0.03	\$0.01
\$50,000 to \$59,999	11	\$0.01	\$0.00
\$60,000 to \$69,999	1	\$0.00	\$0.00
\$70,000 and Over	1	\$0.00	\$0.00
Total	3,722	\$10.26	\$1.06

Adjusted Gross Income for unmarried independent students is the income of the student.

#### 2. Institution Choice: Minnesota Private Two-Year (Career) Institutions

The following table includes Minnesota State Grant Recipients in the categories highlighted				
Family Status         Choice of Attendance Strategy         Choice of Institution Attended				
Dependent Students	Registered for fewer than 30 credits	MnSCU 2–Year Colleges		
Married with children, applying as Independent students	during the fiscal year.	Minnesota Private 2–Year Institutions		
Unmarried with children, applying as Independent students	Registered for at least 30 credits during	MnSCU 4–Year Universities		
Married with no children, applying as Independent students	the fiscal year.	University of Minnesota		
Single independent students	Minnesota Private 4–Year Institutions			

Adjusted Gross Income	Number of Minnesota State Grant Recipients	Combined Federal Pell and Minnesota State Grant Award (Million)	Minnesota State Grant Award (Million)
Less than \$10,000	565	\$1.86	\$0.63
\$10,000 to \$19,999	364	\$1.17	\$0.41
\$20,000 to \$29,999	187	\$0.57	\$0.22
\$30,000 to \$39,999	50	\$0.11	\$0.05
\$40,000 to \$49,999	14	\$0.02	\$0.01
\$50,000 to \$59,999	3	\$0.00	\$0.00
\$60,000 to \$69,999	0	\$0.00	\$0.00
\$70,000 and Over	0	\$0.00	\$0.00
Total	1,183	\$3.73	\$1.32

Adjusted Gross Income for unmarried independent students is the income of the student.

#### 3. Institution Choice: MnSCU Four-Year Universities

The following table includes Minnesota State Grant Recipients in the categories highlighted				
Family Status         Choice of Attendance Strategy         Choice of Institution Attended				
Dependent Students	Pagiotorod for fower than 20 aredita	MnSCU 2–Year Colleges		
Married with children, applying as Independent students	Registered for fewer than 30 credits during the fiscal year.       Minnesota Private 2–Year Inst			
Unmarried with children, applying as Independent students	Registered for at least 30 credits during	MnSCU 4–Year Universities		
Married with no children, applying as Independent students	the fiscal year.	University of Minnesota		
Single independent students	Minnesota Private 4–Year Institutions			

Adjusted Gross Income	Number of Minnesota State Grant Recipients	Combined Federal Pell and Minnesota State Grant Award (Million)	Minnesota State Grant Award (Million)
Less than \$10,000	393	\$1.41	\$0.21
\$10,000 to \$19,999	271	\$0.89	\$0.14
\$20,000 to \$29,999	119	\$0.33	\$0.05
\$30,000 to \$39,999	37	\$0.09	\$0.02
\$40,000 to \$49,999	13	\$0.02	\$0.01
\$50,000 to \$59,999	2	\$0.00	\$0.00
\$60,000 to \$69,999	0	\$0.00	\$0.00
\$70,000 and Over	0	\$0.00	\$0.00
Total	835	\$2.74	\$0.42

Adjusted Gross Income for unmarried independent students is the income of the student.

## 4. Institution Choice: University of Minnesota

The following table includes Minnesota State Grant Recipients in the categories highlighted				
Family Status     Choice of Attendance Strategy     Choice of Institution Attended				
Dependent Students	Registered for fewer than 30 credits	MnSCU 2-Year Colleges		
Married with children, applying as Independent students	during the fiscal year.	Minnesota Private 2–Year Institutions		
Unmarried with children, applying as Independent students	Registered for at least 30 credits during	MnSCU 4–Year Universities		
Married with no children, applying as Independent students	the fiscal year.	University of Minnesota		
Single independent students		Minnesota Private 4–Year Institutions		

Adjusted Gross Income	Number of Minnesota State Grant Recipients	Combined Federal Pell and Minnesota State Grant Award (Million)	Minnesota State Grant Award (Million)
Less than \$10,000	145	\$0.67	\$0.24
\$10,000 to \$19,999	82	\$0.35	\$0.13
\$20,000 to \$29,999	40	\$0.15	\$0.06
\$30,000 to \$39,999	10	\$0.02	\$0.01
\$40,000 to \$49,999	3	\$0.01	\$0.00
\$50,000 to \$59,999	0	\$0.00	\$0.00
\$60,000 to \$69,999	0	\$0.00	\$0.00
\$70,000 and Over	0	\$0.00	\$0.00
Total	280	\$1.21	\$0.45

Adjusted Gross Income for unmarried independent students is the income of the student.

#### 5. Institution Choice: Minnesota Private Four-Year Institutions

The following table includes Minnesota State Grant Recipients in the categories highlighted				
Family Status         Choice of Attendance Strategy         Choice of Institution Attended				
Dependent Students	Registered for fewer than 30 credits	MnSCU 2-Year Colleges		
Married with children, applying as Independent students	during the fiscal year.	Minnesota Private 2–Year Institutions		
Unmarried with children, applying as Independent students	Registered for at least 30 credits during	MnSCU 4–Year Universities		
Married with no children, applying as Independent students	the fiscal year.	University of Minnesota		
Single independent students		Minnesota Private 4–Year Institutions		

Adjusted Gross Income	Number of Minnesota State Grant Recipients	Combined Federal Pell and Minnesota State Grant Award (Million)	Minnesota State Grant Award (Million)
Less than \$10,000	660	\$2.81	\$1.17
\$10,000 to \$19,999	559	\$2.25	\$0.94
\$20,000 to \$29,999	543	\$1.93	\$0.87
\$30,000 to \$39,999	203	\$0.57	\$0.31
\$40,000 to \$49,999	59	\$0.12	\$0.09
\$50,000 to \$59,999	18	\$0.03	\$0.02
\$60,000 to \$69,999	2	\$0.00	\$0.00
\$70,000 and Over	2	\$0.01	\$0.00
Total	2,046	\$7.71	\$3.40

Adjusted Gross Income for unmarried independent students is the income of the student.

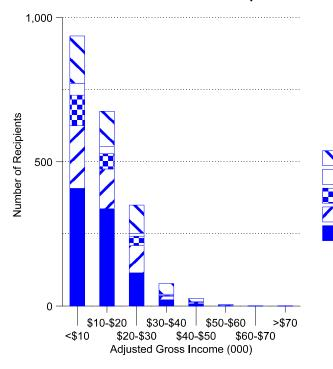
# B. Attendance Strategy: Registered for at Least 30 Credits, Fiscal Year 2003

The following table includes Minnesota State Grant Recipients in the categories highlighted			
Family Status	Choice of Attendance Strategy	Choice of Institution Attended	
Dependent Students	Desistered for four then 20 credits	MnSCU 2–Year Colleges	
Married with children, applying as Independent students	Registered for fewer than 30 credits during the fiscal year.	Minnesota Private 2–Year Institutions	
Unmarried with children, applying as Independent students	Registered for at least 30 credits	MnSCU 4–Year Universities	
Married with no children, applying as Independent students	during the fiscal year.	University of Minnesota	
Single independent students		Minnesota Private 4–Year Institutions	

Adjusted Gross Income	Number of Minnesota State Grant Recipients	Combined Federal Pell and Minnesota State Grant Awards (Million)	Minnesota State Grant Awards (Million)
Less than \$10,000	936	\$5.67	\$1.95
\$10,000 to \$19,999	675	\$3.93	\$1.36
\$20,000 to \$29,999	350	\$1.99	\$0.88
\$30,000 to \$39,999	78	\$0.38	\$0.21
\$40,000 to \$49,999	27	\$0.09	\$0.06
\$50,000 to \$59,999	5	\$0.01	\$0.01
\$60,000 to \$69,999	0	\$0.00	\$0.00
\$70,000 and Over	0	\$0.00	\$0.00
Total	2,071	\$12.07	\$4.46

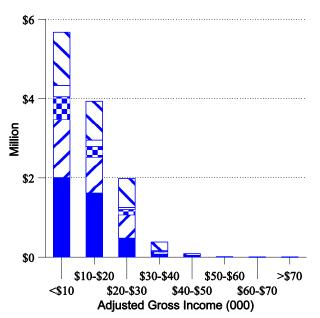
Adjusted Gross Income for unmarried independent students is the income of the student.

#### Minnesota State Grant Statistics: Unmarried Students with Children, Applying as Independent Students, Registered for at Least 30 Credits, Fiscal Year 2003



#### Number of Minnesota State Grant Recipients

# Combined Federal Pell and Minnesota State Grant Awards



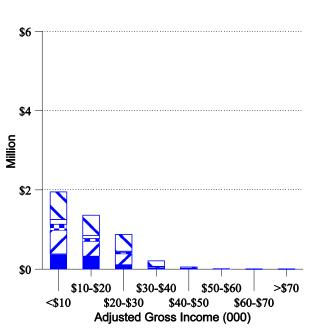
# Minnesota State Grant Awards

Institution Choice Minnesota Private 4-Year Institutions

Minnesota Private 2-Year Institutions

University of Minnesota MnSCU 4-Year Universities

MnSCU 2-Year Colleges



## 1. Institution Choice: MnSCU Two-Year Colleges

The following table includes Minnesota State Grant Recipients in the categories highlighted					
Family Status	Choice of Choice of Attendance Strategy Institution Attended				
Dependent Students	Desistand for forwardh on 20 and its	MnSCU 2-Year Colleges			
Married with children, applying as Independent students	Registered for fewer than 30 credits during the fiscal year.	Minnesota Private 2–Year Institutions			
Unmarried with children, applying as Independent students	Registered for at least 30 credits	MnSCU 4–Year Universities			
Married with no children, applying as Independent students	during the fiscal year.	University of Minnesota			
Single independent students		Minnesota Private 4–Year Institutions			

Adjusted Gross Income	Number of Minnesota State Grant Recipients	Combined Federal Pell and Minnesota State Grant Awards (Million)	Minnesota State Grant Awards (Million)
Less than \$10,000	408	\$2.01	\$0.38
\$10,000 to \$19,999	338	\$1.62	\$0.33
\$20,000 to \$29,999	115	\$0.48	\$0.11
\$30,000 to \$39,999	22	\$0.07	\$0.02
\$40,000 to \$49,999	9	\$0.02	\$0.01
\$50,000 to \$59,999	1	\$0.00	\$0.00
\$60,000 to \$69,999	0	\$0.00	\$0.00
\$70,000 and Over	0	\$0.00	\$0.00
Total	893	\$4.20	\$0.85

Adjusted Gross Income for unmarried independent students is the income of the student.

#### 2. Institution Choice: Minnesota Private Two-Year (Career) Institutions

The following table includes Minnesota State Grant Recipients in the categories highlighted			
Family Status	Choice of Attendance Strategy	Choice of Institution Attended	
Dependent Students	Registered for fewer than 30 credits	MnSCU 2-Year Colleges	
Married with children, applying as Independent students	during the fiscal year.	Minnesota Private 2–Year Institutions	
Unmarried with children, applying as Independent students	Registered for at least 30 credits	MnSCU 4–Year Universities	
Married with no children, applying as Independent students	during the fiscal year.	University of Minnesota	
Single independent students		Minnesota Private 4–Year Institutions	

Adjusted Gross Income	Number of Minnesota State Grant Recipients	Combined Federal Pell and Minnesota State Grant Awards (Million)	Minnesota State Grant Awards (Million)
Less than \$10,000	217	\$1.47	\$0.60
\$10,000 to \$19,999	137	\$0.90	\$0.38
\$20,000 to \$29,999	95	\$0.59	\$0.28
\$30,000 to \$39,999	12	\$0.06	\$0.03
\$40,000 to \$49,999	4	\$0.02	\$0.01
\$50,000 to \$59,999	1	\$0.01	\$0.00
\$60,000 to \$69,999	0	\$0.00	\$0.00
\$70,000 and Over	0	\$0.00	\$0.00
Total	466	\$3.04	\$1.30

Adjusted Gross Income for unmarried independent students is the income of the student.

#### 3. Institution Choice: MnSCU Four-Year Universities

The following table includes Minnesota State Grant Recipients in the categories highlighted			
Family Status	Choice of Attendance Strategy	Choice of Institution Attended	
Dependent Students	Pagistarad for fower than 20 gradita	MnSCU 2-Year Colleges	
Married with children, applying as Independent students	Registered for fewer than 30 credits during the fiscal year.	Minnesota Private 2–Year Institutions	
Unmarried with children, applying as Independent students	Registered for at least 30 credits	MnSCU 4–Year Universities	
Married with no children, applying as Independent students	during the fiscal year.	University of Minnesota	
Single independent students		Minnesota Private 4–Year Institutions	

Adjusted Gross Income	Number of Minnesota State Grant Recipients	Combined Federal Pell and Minnesota State Grant Awards (Million)	Minnesota State Grant Awards (Million)
Less than \$10,000	106	\$0.57	\$0.15
\$10,000 to \$19,999	53	\$0.27	\$0.07
\$20,000 to \$29,999	32	\$0.13	\$0.04
\$30,000 to \$39,999	3	\$0.01	\$0.01
\$40,000 to \$49,999	1	\$0.00	\$0.00
\$50,000 to \$59,999	1	\$0.00	\$0.00
\$60,000 to \$69,999	0	\$0.00	\$0.00
\$70,000 and Over	0	\$0.00	\$0.00
Total	196	\$0.99	\$0.26

Adjusted Gross Income for unmarried independent students is the income of the student.

## 4. Institution Choice: University of Minnesota

The following table includes Minnesota State Grant Recipients in the categories highlighted				
Family Status	Choice of Attendance Strategy Choice of Institution Attended			
Dependent Students	Desistered for fourier than 20 gradits	MnSCU 2-Year Colleges		
Married with children, applying as Independent students	Registered for fewer than 30 credits during the fiscal year.	Minnesota Private 2–Year Institutions		
Unmarried with children, applying as Independent students	Registered for at least 30 credits	MnSCU 4–Year Universities		
Married with no children, applying as Independent students	during the fiscal year.	University of Minnesota		
Single independent students		Minnesota Private 4–Year Institutions		

Adjusted Gross Income	Number of Minnesota State Grant Recipients	Combined Federal Pell and Minnesota State Grant Awards (Million)	Minnesota State Grant Awards (Million)
Less than \$10,000	41	\$0.29	\$0.12
\$10,000 to \$19,999	25	\$0.16	\$0.08
\$20,000 to \$29,999	10	\$0.05	\$0.03
\$30,000 to \$39,999	4	\$0.02	\$0.01
\$40,000 to \$49,999	1	\$0.00	\$0.00
\$50,000 to \$59,999	0	\$0.00	\$0.00
\$60,000 to \$69,999	0	\$0.00	\$0.00
\$70,000 and Over	0	\$0.00	\$0.00
Total	81	\$0.53	\$0.24

Adjusted Gross Income for unmarried independent students is the income of the student.

#### 5. Institution Choice: Minnesota Private Four-Year Institutions

The following table includes Minnesota State Grant Recipients in the categories highlighted			
Family Status	Choice of Attendance Strategy	Choice of Institution Attended	
Dependent Students	Registered for fewer than 30 credits	MnSCU 2-Year Colleges	
Married with children, applying as Independent students	during the fiscal year.	Minnesota Private 2–Year Institutions	
Unmarried with children, applying as Independent students	Registered for at least 30 credits	MnSCU 4-Year Universities	
Married with no children, applying as Independent students	during the fiscal year.	University of Minnesota	
Single independent students		Minnesota Private 4–Year Institutions	

Adjusted Gross Income	Number of Minnesota State Grant Recipients	Combined Federal Pell and Minnesota State Grant Awards (Million)	Minnesota State Grant Awards (Million)
Less than \$10,000	164	\$1.34	\$0.69
\$10,000 to \$19,999	122	\$0.98	\$0.51
\$20,000 to \$29,999	98	\$0.73	\$0.42
\$30,000 to \$39,999	37	\$0.22	\$0.14
\$40,000 to \$49,999	12	\$0.04	\$0.03
\$50,000 to \$59,999	2	\$0.01	\$0.01
\$60,000 to \$69,999	0	\$0.00	\$0.00
\$70,000 and Over	0	\$0.00	\$0.00
Total	435	\$3.31	\$1.81

Adjusted Gross Income for unmarried independent students is the income of the student.

## IV. Family Status: Married Students with No Children, Applying as Independent Students

The following table includes Minnesota State Grant Recipients in the categories highlighted			
Family Status	Choice of Attendance Strategy	Choice of Institution Attended	
Dependent Students	Pagistared for fower than 30 credits	MnSCU 2–Year Colleges	
Married with children, applying as Independent students	Registered for fewer than 30 credits during the fiscal year.	Minnesota Private 2–Year Institutions	
Unmarried with children, applying as Independent students	Registered for at least 30 credits	MnSCU 4–Year Universities	
Married with no children, applying as Independent students	during the fiscal year.	University of Minnesota	
Single independent students		Minnesota Private 4–Year Institutions	

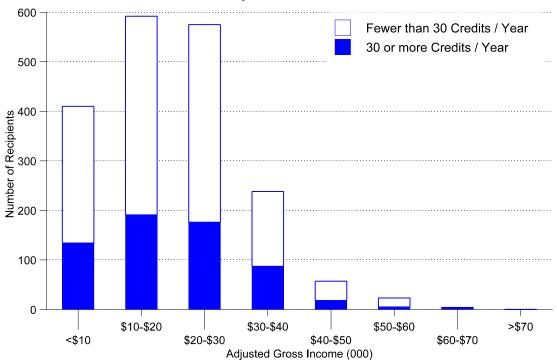
Adjusted Gross Income	Number of Minnesota State Grant Recipients	Combined Federal Pell and Minnesota State Grant Award (Million)	Minnesota State Grant Award (Million)
Less than \$10,000	410	\$1.75	\$0.61
\$10,000 to \$19,999	592	\$2.18	\$1.02
\$20,000 to \$29,999	575	\$1.21	\$0.94
\$30,000 to \$39,999	238	\$0.37	\$0.36
\$40,000 to \$49,999	57	\$0.08	\$0.08
\$50,000 to \$59,999	23	\$0.02	\$0.02
\$60,000 to \$69,999	4	\$0.01	\$0.00
\$70,000 and Over	0	\$0.00	\$0.00
Total	1,899	\$5.61	\$3.02

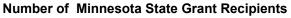
Adjusted Gross Income for married students is the income of the student and spouse.

Source: Minnesota Higher Education Services Office

г

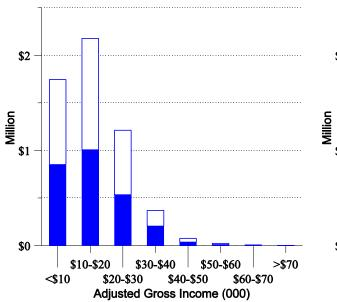
Minnesota State Grant Statistics: Married Students with No Children, Applying as Independent Students, Fiscal Year 2003

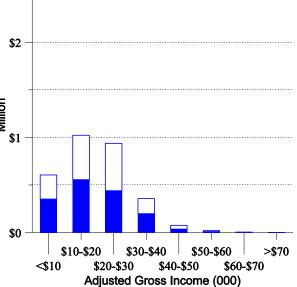




# Combined Federal Pell and Minnesota State Grant Awards

**Minnesota State Grant Awards** 





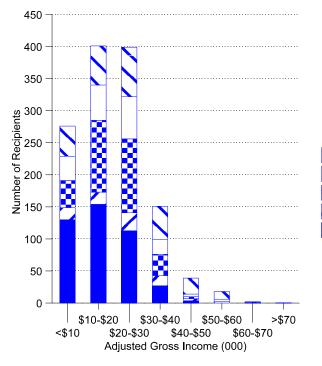
# A. Attendance Strategy: Registered for Fewer Than 30 Credits in Fiscal Year 2003

The following table includes Minnesota State Grant Recipients in the categories highlighted			
Family Status	Choice of Attendance Strategy	Choice of Institution Attended	
Dependent Students	Desigtered for forwar then 20 credite	MnSCU 2–Year Colleges	
Married with children, applying as Independent students	Registered for fewer than 30 credits during the fiscal year.	Minnesota Private 2–Year Institutions	
Unmarried with children, applying as Independent students	Registered for at least 30 credits during	MnSCU 4–Year Universities	
Married with no children, applying as Independent students	the fiscal year.	University of Minnesota	
Single independent students		Minnesota Private 4–Year Institutions	

Adjusted Gross Income	Number of Minnesota State Grant Recipients	Combined Federal Pell and Minnesota State Grant Award (Million)	Minnesota State Grant Award (Million)
Less than \$10,000	276	\$0.89	\$0.25
\$10,000 to \$19,999	401	\$1.17	\$0.47
\$20,000 to \$29,999	399	\$0.68	\$0.50
\$30,000 to \$39,999	151	\$0.17	\$0.16
\$40,000 to \$49,999	39	\$0.04	\$0.04
\$50,000 to \$59,999	18	\$0.01	\$0.01
\$60,000 to \$69,999	2	\$0.00	\$0.00
\$70,000 and Over	0	\$0.00	\$0.00
Total	1,286	\$2.96	\$1.43

Adjusted Gross Income for married students is the income of the student and spouse.

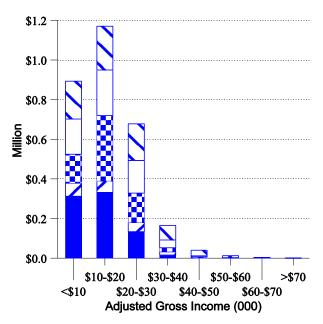
Minnesota State Grant Statistics: Married Students with no Children, Applying as Independent Students, Registered for Fewer Than 30 Credits, Fiscal Year 2003



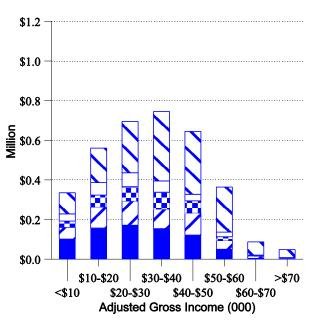
#### Number of Minnesota State Grant Recipients



# Combined Federal Pell and Minnesota State Grant Awards



#### **Minnesota State Grant Awards**



## 1. Institution Choice: MnSCU Two-Year Colleges

The following table includes Minnesota State Grant Recipients in the categories highlighted					
Family Status	Choice of Choice of Attendance Strategy Institution Attended				
Dependent Students		MnSCU 2–Year Colleges			
Married with children, applying as Independent students	Registered for fewer than 30 credits during the fiscal year.	Minnesota Private 2–Year Institutions			
Unmarried with children, applying as Independent students	Registered for at least 30 credits during	MnSCU 4–Year Universities			
Married with no children, applying as Independent students	the fiscal year.	University of Minnesota			
Single independent students		Minnesota Private 4–Year Institutions			

Adjusted Gross Income	Number of Minnesota State Grant Recipients	Combined Federal Pell and Minnesota State Grant Award (Million)	Minnesota State Grant Award (Million)
Less than \$10,000	130	\$0.31	\$0.05
\$10,000 to \$19,999	154	\$0.33	\$0.08
\$20,000 to \$29,999	113	\$0.13	\$0.07
\$30,000 to \$39,999	27	\$0.02	\$0.01
\$40,000 to \$49,999	4	\$0.00	\$0.00
\$50,000 to \$59,999	0	\$0.00	\$0.00
\$60,000 to \$69,999	1	\$0.00	\$0.00
\$70,000 and Over	0	\$0.00	\$0.00
Total	429	\$0.80	\$0.21

Adjusted Gross Income for married students is the income of the student and spouse.

#### 2. Institution Choice: Minnesota Private Two-Year (Career) Institutions

The following table includes Minnesota State Grant Recipients in the categories highlighted			
Family Status	Choice of Attendance Strategy	Choice of Institution Attended	
Dependent Students	Registered for fewer than 30 credits	MnSCU 2-Year Colleges	
Married with children, applying as Independent students	during the fiscal year.	Minnesota Private 2–Year Institutions	
Unmarried with children, applying as Independent students	Registered for at least 30 credits during	MnSCU 4–Year Universities	
Married with no children, applying as Independent students	the fiscal year.	University of Minnesota	
Single independent students		Minnesota Private 4–Year Institutions	

Adjusted Gross Income	Number of Minnesota State Grant Recipients	Combined Federal Pell and Minnesota State Grant Award (Million)	Minnesota State Grant Award (Million)
Less than \$10,000	19	\$0.07	\$0.02
\$10,000 to \$19,999	19	\$0.06	\$0.03
\$20,000 to \$29,999	28	\$0.05	\$0.04
\$30,000 to \$39,999	16	\$0.02	\$0.01
\$40,000 to \$49,999	3	\$0.00	\$0.00
\$50,000 to \$59,999	2	\$0.00	\$0.00
\$60,000 to \$69,999	0	\$0.00	\$0.00
\$70,000 and Over	0	\$0.00	\$0.00
Total	87	\$0.19	\$0.11

Adjusted Gross Income for married students is the income of the student and spouse.

#### 3. Institution Choice: MnSCU Four-Year Universities

The following table includes Minnesota State Grant Recipients in the categories highlighted					
Family Status	Choice of Choice of Attendance Strategy Institution Attended				
Dependent Students	Registered for fewer than 30 credits	MnSCU 2-Year Colleges			
Married with children, applying as Independent students	during the fiscal year.	Minnesota Private 2–Year Institutions			
Unmarried with children, applying as Independent students	Registered for at least 30 credits during	MnSCU 4–Year Universities			
Married with no children, applying as Independent students	the fiscal year.	University of Minnesota			
Single independent students		Minnesota Private 4–Year Institutions			

Adjusted Gross Income	Number of Minnesota State Grant Recipients	Combined Federal Pell and Minnesota State Grant Award (Million)	Minnesota State Grant Award (Million)
Less than \$10,000	42	\$0.15	\$0.03
\$10,000 to \$19,999	112	\$0.33	\$0.11
\$20,000 to \$29,999	115	\$0.15	\$0.10
\$30,000 to \$39,999	33	\$0.02	\$0.02
\$40,000 to \$49,999	3	\$0.00	\$0.00
\$50,000 to \$59,999	0	\$0.00	\$0.00
\$60,000 to \$69,999	0	\$0.00	\$0.00
\$70,000 and Over	0	\$0.00	\$0.00
Total	305	\$0.65	\$0.26

Adjusted Gross Income for married students is the income of the student and spouse.

## 4. Institution Choice: University of Minnesota

The following table includes Minnesota State Grant Recipients in the categories highlighted				
Family Status Choice of Attendance Strategy Choice of Institution Attended				
Dependent Students	Registered for fewer than 30 credits	MnSCU 2-Year Colleges		
Married with children, applying as Independent students	during the fiscal year.	Minnesota Private 2–Year Institutions		
Unmarried with children, applying as Independent students	Registered for at least 30 credits during	MnSCU 4–Year Universities		
Married with no children, applying as Independent students	the fiscal year.	University of Minnesota		
Single independent students		Minnesota Private 4–Year Institutions		

Adjusted Gross Income	Number of Minnesota State Grant Recipients	Combined Federal Pell and Minnesota State Grant Award (Million)	Minnesota State Grant Award (Million)
Less than \$10,000	38	\$0.18	\$0.07
\$10,000 to \$19,999	55	\$0.23	\$0.12
\$20,000 to \$29,999	66	\$0.16	\$0.14
\$30,000 to \$39,999	23	\$0.04	\$0.04
\$40,000 to \$49,999	4	\$0.01	\$0.01
\$50,000 to \$59,999	4	\$0.00	\$0.00
\$60,000 to \$69,999	0	\$0.00	\$0.00
\$70,000 and Over	0	\$0.00	\$0.00
Total	190	\$0.62	\$0.37

Adjusted Gross Income for married students is the income of the student and spouse.

#### 5. Institution Choice: Minnesota Private Four-Year Institutions

The following table includes Minnesota State Grant Recipients in the categories highlighted				
Family Status	amily Status Choice of Choice of Attendance Strategy Choice of Institution Attended			
Dependent Students	Registered for fewer than 30 credits	MnSCU 2–Year Colleges		
Married with children, applying as Independent students	during the fiscal year.	Minnesota Private 2–Year Institutions		
Unmarried with children, applying as Independent students	Registered for at least 30 credits during	MnSCU 4–Year Universities		
Married with no children, applying as Independent students	the fiscal year.	University of Minnesota		
Single independent students		Minnesota Private 4–Year Institutions		

Adjusted Gross Income	Number of Minnesota State Grant Recipients	Combined Federal Pell and Minnesota State Grant Award (Million)	Minnesota State Grant Award (Million)
Less than \$10,000	47	\$0.19	\$0.09
\$10,000 to \$19,999	61	\$0.22	\$0.13
\$20,000 to \$29,999	77	\$0.18	\$0.14
\$30,000 to \$39,999	52	\$0.07	\$0.07
\$40,000 to \$49,999	25	\$0.03	\$0.03
\$50,000 to \$59,999	12	\$0.01	\$0.01
\$60,000 to \$69,999	1	\$0.00	\$0.00
\$70,000 and Over	0	\$0.00	\$0.00
Total	275	\$0.71	\$0.47

Adjusted Gross Income for married students is the income of the student and spouse.

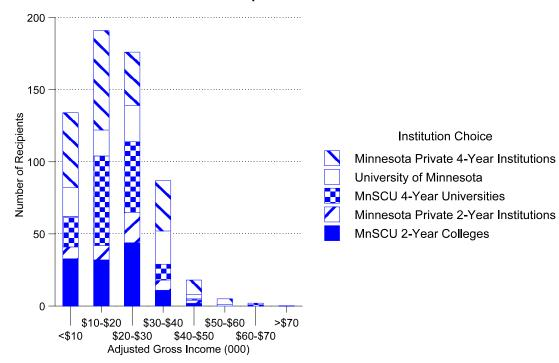
# B. Attendance Strategy: Registered for at Least 30 Credits in Fiscal Year 2003

The following table includes Minnesota State Grant Recipients in the categories highlighted				
Family Status         Choice of Attendance Strategy         Choice of Institution Attended				
Dependent Students	Registered for fewer than 30 credits	MnSCU 2–Year Colleges		
Married with children, applying as Independent students	during the fiscal year.	Minnesota Private 2–Year Institutions		
Unmarried with children, applying as Independent students	Registered for at least 30 credits	MnSCU 4–Year Universities		
Married with no children, applying as Independent students	during the fiscal year.	University of Minnesota		
Single independent students		Minnesota Private 4–Year Institutions		

Adjusted Gross Income	Number of Minnesota State Grant Recipients	Combined Federal Pell and Minnesota State Grant Award (Million)	Minnesota State Grant Award (Million)
Less than \$10,000	134	\$0.85	\$0.35
\$10,000 to \$19,999	191	\$1.01	\$0.56
\$20,000 to \$29,999	176	\$0.53	\$0.44
\$30,000 to \$39,999	87	\$0.20	\$0.20
\$40,000 to \$49,999	18	\$0.04	\$0.04
\$50,000 to \$59,999	5	\$0.01	\$0.01
\$60,000 to \$69,999	2	\$0.00	\$0.00
\$70,000 and Over	0	\$0.00	\$0.00
Total	613	\$2.65	\$1.59

Adjusted Gross Income for married students is the income of the student and spouse.

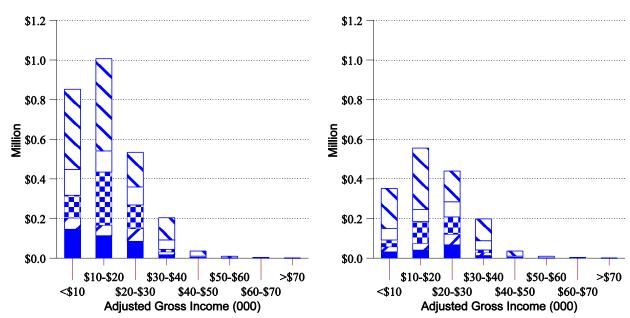
# Minnesota State Grant Statistics: Married Students with No Children, Applying as Independent Students, Registered for at Least 30 Credits, Fiscal Year 2003



#### Number of Minnesota State Grant Recipients

# Combined Federal Pell and Minnesota State Grant Awards

#### **Minnesota State Grant Awards**



#### 1. Institution Choice: MnSCU Two-Year Colleges

The following table includes Minnesota State Grant Recipients in the categories highlighted				
Family Status     Choice of Attendance Strategy     Choice of Institution Attended				
Dependent Students	Desistered for four then 20 gradits	MnSCU 2–Year Colleges		
Married with children, applying as Independent students	Registered for fewer than 30 credits during the fiscal year.	Minnesota Private 2–Year Institutions		
Unmarried with children, applying as Independent students	Registered for at least 30 credits	MnSCU 4-Year Universities		
Married with no children, applying as Independent students	during the fiscal year.	University of Minnesota		
Single independent students		Minnesota Private 4–Year Institutions		

Adjusted Gross Income	Number of Minnesota State Grant Recipients	Combined Federal Pell and Minnesota State Grant Award (Million)	Minnesota State Grant Award (Million)
Less than \$10,000	33	\$0.15	\$0.03
\$10,000 to \$19,999	32	\$0.11	\$0.04
\$20,000 to \$29,999	44	\$0.09	\$0.07
\$30,000 to \$39,999	11	\$0.02	\$0.01
\$40,000 to \$49,999	2	\$0.00	\$0.00
\$50,000 to \$59,999	0	\$0.00	\$0.00
\$60,000 to \$69,999	0	\$0.00	\$0.00
\$70,000 and Over	0	\$0.00	\$0.00
Total	122	\$0.36	\$0.15

Adjusted Gross Income for married students is the income of the student and spouse.

#### 2. Institution Choice: Minnesota Private Two-Year (Career) Institutions

The following table includes Minnesota State Grant Recipients in the categories highlighted				
Family Status     Choice of Attendance Strategy     Choice of Institution Attended				
Dependent Students	Desistand for four than 20 gradits	MnSCU 2-Year Colleges		
Married with children, applying as Independent students	Registered for fewer than 30 credits during the fiscal year.	Minnesota Private 2–Year Institutions		
Unmarried with children, applying as Independent students	Registered for at least 30 credits	MnSCU 4-Year Universities		
Married with no children, applying as Independent students	during the fiscal year.	University of Minnesota		
Single independent students		Minnesota Private 4–Year Institutions		

Adjusted Gross Income	Number of Minnesota State Grant Recipients	Combined Federal Pell and Minnesota State Grant Award (Million)	Minnesota State Grant Award (Million)
Less than \$10,000	8	\$0.06	\$0.03
\$10,000 to \$19,999	10	\$0.05	\$0.03
\$20,000 to \$29,999	21	\$0.06	\$0.05
\$30,000 to \$39,999	7	\$0.02	\$0.02
\$40,000 to \$49,999	2	\$0.00	\$0.00
\$50,000 to \$59,999	0	\$0.00	\$0.00
\$60,000 to \$69,999	0	\$0.00	\$0.00
\$70,000 and Over	0	\$0.00	\$0.00
Total	48	\$0.19	\$0.13

Adjusted Gross Income for married students is the income of the student and spouse.

Source: Minnesota Higher Education Services Office

Г

#### 3. Institution Choice: MnSCU Four-Year Universities

The following table includes Minnesota State Grant Recipients in the categories highlighted				
Family Status	Choice of Choice of Attendance Strategy Institution Attended			
Dependent Students	Degistered for fourier them 20 gradite	MnSCU 2-Year Colleges		
Married with children, applying as Independent students	Registered for fewer than 30 credits during the fiscal year.	Minnesota Private 2–Year Institutions		
Unmarried with children, applying as Independent students	Registered for at least 30 credits	MnSCU 4–Year Universities		
Married with no children, applying as Independent students	during the fiscal year.	University of Minnesota		
Single independent students		Minnesota Private 4–Year Institutions		

Adjusted Gross Income	Number of Minnesota State Grant Recipients	Combined Federal Pell and Minnesota State Grant Award (Million)	Minnesota State Grant Award (Million)
Less than \$10,000	21	\$0.11	\$0.03
\$10,000 to \$19,999	62	\$0.27	\$0.11
\$20,000 to \$29,999	49	\$0.12	\$0.09
\$30,000 to \$39,999	11	\$0.01	\$0.01
\$40,000 to \$49,999	1	\$0.00	\$0.00
\$50,000 to \$59,999	0	\$0.00	\$0.00
\$60,000 to \$69,999	1	\$0.00	\$0.00
\$70,000 and Over	0	\$0.00	\$0.00
Total	145	\$0.52	\$0.25

Adjusted Gross Income for married students is the income of the student and spouse.

#### 4. Institution Choice: University of Minnesota

The following table includes Minnesota State Grant Recipients in the categories highlighted			
Family Status	Choice of Attendance Strategy	Choice of Institution Attended	
Dependent Students	Desistered for fourier than 20 gradite	MnSCU 2-Year Colleges	
Married with children, applying as Independent students	Registered for fewer than 30 credits during the fiscal year.	Minnesota Private 2–Year Institutions	
Unmarried with children, applying as Independent students	Registered for at least 30 credits	MnSCU 4–Year Universities	
Married with no children, applying as Independent students	during the fiscal year.	University of Minnesota	
Single independent students		Minnesota Private 4–Year Institutions	

Adjusted Gross Income	Number of Minnesota State Grant Recipients	Combined Federal Pell and Minnesota State Grant Award (Million)	Minnesota State Grant Award (Million)
Less than \$10,000	20	\$0.13	\$0.06
\$10,000 to \$19,999	18	\$0.11	\$0.06
\$20,000 to \$29,999	25	\$0.09	\$0.08
\$30,000 to \$39,999	23	\$0.05	\$0.05
\$40,000 to \$49,999	3	\$0.01	\$0.01
\$50,000 to \$59,999	1	\$0.00	\$0.00
\$60,000 to \$69,999	0	\$0.00	\$0.00
\$70,000 and Over	0	\$0.00	\$0.00
Total	90	\$0.38	\$0.25

Adjusted Gross Income for married students is the income of the student and spouse.

#### 5. Institution Choice: Minnesota Private Four-Year Institutions

Single independent students		Minnesota Private 4–Year Institutions	
Married with no children, applying as Independent students	during the fiscal year.	University of Minnesota	
Unmarried with children, applying as Independent students	Registered for at least 30 credits	MnSCU 4–Year Universities	
Married with children, applying as Independent students	Registered for fewer than 30 credits during the fiscal year.	Minnesota Private 2–Year Institutions	
Dependent Students	Desistand for fower than 20 and its	MnSCU 2–Year Colleges	
Family Status	Choice of Attendance Strategy	Choice of Institution Attended	
The following table includes Minnesota State Grant Recipients in the categories highlighted			

Adjusted Gross Income	Number of Minnesota State Grant Recipients	Combined Federal Pell and Minnesota State Grant Award (Million)	Minnesota State Grant Award (Million)
Less than \$10,000	52	\$0.40	\$0.20
\$10,000 to \$19,999	69	\$0.47	\$0.31
\$20,000 to \$29,999	37	\$0.17	\$0.16
\$30,000 to \$39,999	35	\$0.11	\$0.11
\$40,000 to \$49,999	10	\$0.03	\$0.03
\$50,000 to \$59,999	4	\$0.01	\$0.01
\$60,000 to \$69,999	1	\$0.00	\$0.00
\$70,000 and Over	0	\$0.00	\$0.00
Total	208	\$1.19	\$0.81

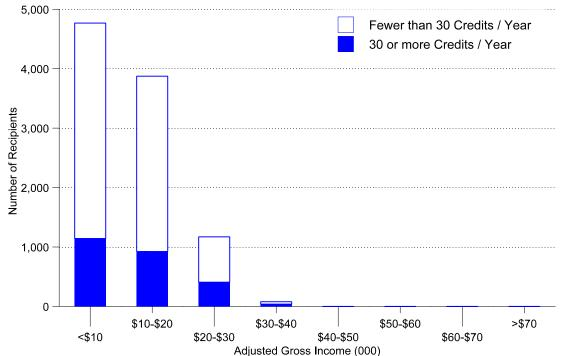
Adjusted Gross Income for married students is the income of the student and spouse.

### V. Family Status: Single Independent Students

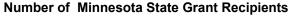
The following table includes Minnesota State Grant Recipients in the categories highlighted			
Family Status	Choice of Attendance Strategy	Choice of Institution Attended	
Dependent Students	Pagistared for fower than 20 prodite	MnSCU 2–Year Colleges	
Married with children, applying as Independent students	Registered for fewer than 30 credits during the fiscal year.	Minnesota Private 2–Year Institutions	
Unmarried with children, applying as Independent students	Registered for at least 30 credits	MnSCU 4–Year Universities	
Married with no children, applying as Independent students	during the fiscal year.	University of Minnesota	
Single independent students		Minnesota Private 4–Year Institutions	

Adjusted Gross Income	Number of Minnesota State Grant Recipients	Combined Federal Pell and Minnesota State Grant Award (Million)	Minnesota State Grant Award (Million)
Less than \$10,000	4,768	\$18.46	\$6.03
\$10,000 to \$19,999	3,874	\$9.32	\$6.43
\$20,000 to \$29,999	1,171	\$1.61	\$1.59
\$30,000 to \$39,999	79	\$0.05	\$0.05
\$40,000 to \$49,999	0	\$0.00	\$0.00
\$50,000 to \$59,999	0	\$0.00	\$0.00
\$60,000 to \$69,999	0	\$0.00	\$0.00
\$70,000 and Over	0	\$0.00	\$0.00
Total	9,892	\$29.45	\$14.11

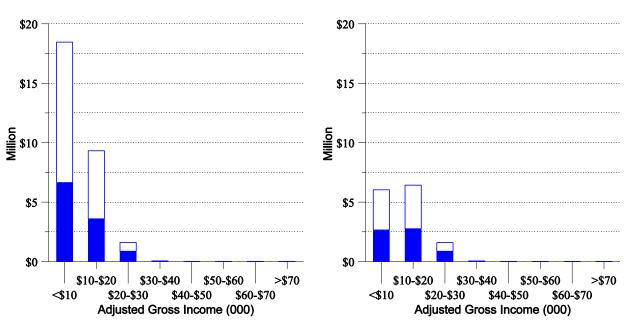
Adjusted Gross Income for single independent students is the income of the student.



# Minnesota State Grant Statistics: Single Independent Students, Fiscal Year 2003



# Combined Federal Pell and Minnesota State Grant Awards



#### **Minnesota State Grant Awards**

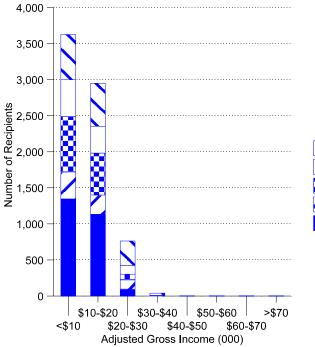
# A. Attendance Strategy: Registered for Fewer Than 30 Credits in Fiscal Year 2003

The following table includes Minnesota State Grant Recipients in the categories highlighted				
Family Status     Choice of Attendance Strategy     Choice of Institution Attended				
Dependent Students	MnSCU 2-Year Colleges			
Married with children, applying as Independent students	Registered for fewer than 30 credits during the fiscal year.	Minnesota Private 2–Year Institutions		
Unmarried with children, applying as Independent students	Registered for at least 30 credits during	MnSCU 4–Year Universities		
Married with no children, applying as Independent students	the fiscal year.	University of Minnesota		
Single independent students		Minnesota Private 4–Year Institutions		

Adjusted Gross Income	Number of Minnesota State Grant Recipients	Combined Federal Pell and Minnesota State Grant Award (Million)	Minnesota State Grant Award (Million)
Less than \$10,000	3,625	\$11.82	\$3.37
\$10,000 to \$19,999	2,950	\$5.73	\$3.67
\$20,000 to \$29,999	763	\$0.74	\$0.73
\$30,000 to \$39,999	40	\$0.02	\$0.02
\$40,000 to \$49,999	0	\$0.00	\$0.00
\$50,000 to \$59,999	0	\$0.00	\$0.00
\$60,000 to \$69,999	0	\$0.00	\$0.00
\$70,000 and Over	0	\$0.00	\$0.00
Total	7,378	\$18.31	\$7.79

Adjusted Gross Income for single independent students is the income of the student.

# Minnesota State Grant Statistics: Single Independent Students, Registered for Fewer Than 30 Credits, Fiscal Year 2003

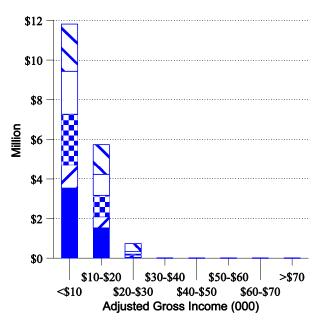


#### Number of Minnesota State Grant Recipients

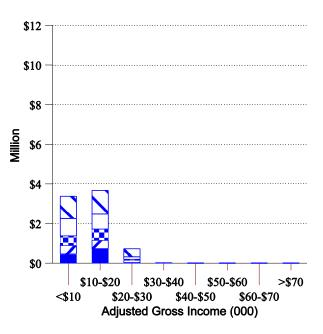


Institution Choice

## Combined Federal Pell and Minnesota State Grant Awards



#### **Minnesota State Grant Awards**



#### 1. Institution Choice: MnSCU Two-Year Colleges

The following table includes Minnesota State Grant Recipients in the categories highlighted				
Family StatusChoice of Attendance StrategyChoice of Institution Attended				
Dependent Students		MnSCU 2–Year Colleges		
Married with children, applying as Independent students	Registered for fewer than 30 credits during the fiscal year.	Minnesota Private 2–Year Institutions		
Unmarried with children, applying as Independent students	Registered for at least 30 credits during	MnSCU 4–Year Universities		
Married with no children, applying as Independent students	the fiscal year.	University of Minnesota		
Single independent students Minnesota Private 4–Year Institutions				

Adjusted Gross Income	Number of Minnesota State Grant Recipients	Combined Federal Pell and Minnesota State Grant Award (Million)	Minnesota State Grant Award (Million)
Less than \$10,000	1,347	\$3.54	\$0.47
\$10,000 to \$19,999	1,133	\$1.53	\$0.73
\$20,000 to \$29,999	97	\$0.04	\$0.04
\$30,000 to \$39,999	0	\$0.00	\$0.00
\$40,000 to \$49,999	0	\$0.00	\$0.00
\$50,000 to \$59,999	0	\$0.00	\$0.00
\$60,000 to \$69,999	0	\$0.00	\$0.00
\$70,000 and Over	0	\$0.00	\$0.00
Total	2,577	\$5.11	\$1.24

Adjusted Gross Income for single independent students is the income of the student.

#### 2. Institution Choice: Minnesota Private Two-Year (Career) Institutions

The following table includes Minnesota State Grant Recipients in the categories highlighted				
Family Status         Choice of Attendance Strategy         Choice of Institution Attended				
Dependent Students	Descriptored for forwar than 20 anodite	MnSCU 2-Year Colleges		
Married with children, applying as Independent students	Registered for fewer than 30 credits during the fiscal year.	Minnesota Private 2–Year Institutions		
Unmarried with children, applying as Independent students	Registered for at least 30 credits during	MnSCU 4–Year Universities		
Married with no children, applying as Independent students	the fiscal year.	University of Minnesota		
Single independent students Minnesota Private 4–Year Institutions				

Adjusted Gross Income	Number of Minnesota State Grant Recipients	Combined Federal Pell and Minnesota State Grant Award (Million)	Minnesota State Grant Award (Million)
Less than \$10,000	373	\$1.17	\$0.43
\$10,000 to \$19,999	268	\$0.56	\$0.42
\$20,000 to \$29,999	127	\$0.12	\$0.11
\$30,000 to \$39,999	6	\$0.00	\$0.00
\$40,000 to \$49,999	0	\$0.00	\$0.00
\$50,000 to \$59,999	0	\$0.00	\$0.00
\$60,000 to \$69,999	0	\$0.00	\$0.00
\$70,000 and Over	0	\$0.00	\$0.00
Total	774	\$1.85	\$0.97

Adjusted Gross Income for single independent students is the income of the student.

Source: Minnesota Higher Education Services Office

Г

#### 3. Institution Choice: MnSCU Four-Year Universities

The following table includes Minnesota State Grant Recipients in the categories highlighted				
Family Status     Choice of Attendance Strategy     Choice of Institution Attended				
Dependent Students	Registered for fewer than 30 credits	MnSCU 2–Year Colleges		
Married with children, applying as Independent students	during the fiscal year.	Minnesota Private 2–Year Institutions		
Unmarried with children, applying as Independent students	Registered for at least 30 credits during	MnSCU 4–Year Universities		
Married with no children, applying as Independent students	the fiscal year.	University of Minnesota		
Single independent students Minnesota Private 4–Year Institutions				

Adjusted Gross Income	Number of Minnesota State Grant Recipients	Combined Federal Pell and Minnesota State Grant Award (Million)	Minnesota State Grant Award (Million)
Less than \$10,000	768	\$2.56	\$0.48
\$10,000 to \$19,999	581	\$1.08	\$0.57
\$20,000 to \$29,999	79	\$0.05	\$0.04
\$30,000 to \$39,999	0	\$0.00	\$0.00
\$40,000 to \$49,999	0	\$0.00	\$0.00
\$50,000 to \$59,999	0	\$0.00	\$0.00
\$60,000 to \$69,999	0	\$0.00	\$0.00
\$70,000 and Over	0	\$0.00	\$0.00
Total	1,428	\$3.69	\$1.09

Adjusted Gross Income for single independent students is the income of the student.

#### 4. Institution Choice: University of Minnesota

The following table includes Minnesota State Grant Recipients in the categories highlighted				
Family Status     Choice of Attendance Strategy     Choice of Institution Attended				
Dependent Students	Desistand for forwar than 20 and its	MnSCU 2-Year Colleges		
Married with children, applying as Independent students	Registered for fewer than 30 credits during the fiscal year.	Minnesota Private 2–Year Institutions		
Unmarried with children, applying as Independent students	Registered for at least 30 credits during	MnSCU 4–Year Universities		
Married with no children, applying as Independent students	the fiscal year.	University of Minnesota		
Single independent students Minnesota Private 4–Year Institutions				

Adjusted Gross Income	Number of Minnesota State Grant Recipients	Combined Federal Pell and Minnesota State Grant Award (Million)	Minnesota State Grant Award (Million)
Less than \$10,000	511	\$2.17	\$0.88
\$10,000 to \$19,999	371	\$1.06	\$0.77
\$20,000 to \$29,999	122	\$0.13	\$0.13
\$30,000 to \$39,999	3	\$0.00	\$0.00
\$40,000 to \$49,999	0	\$0.00	\$0.00
\$50,000 to \$59,999	0	\$0.00	\$0.00
\$60,000 to \$69,999	0	\$0.00	\$0.00
\$70,000 and Over	0	\$0.00	\$0.00
Total	1,007	\$3.36	\$1.78

Adjusted Gross Income for single independent students is the income of the student.

#### 5. Institution Choice: Minnesota Private Four-Year Institutions

The following table includes Minnesota State Grant Recipients in the categories highlighted				
Family Status     Choice of Attendance Strategy     Choice of Institution Attended				
Dependent Students	Desistered for forwar them 20 anadite	MnSCU 2–Year Colleges		
Married with children, applying as Independent students	Registered for fewer than 30 credits during the fiscal year.	Minnesota Private 2–Year Institutions		
Unmarried with children, applying as Independent students	Registered for at least 30 credits during	MnSCU 4-Year Universities		
Married with no children, applying as Independent students	the fiscal year.	University of Minnesota		
Single independent students		Minnesota Private 4–Year Institutions		

Adjusted Gross Income	Number of Minnesota State Grant Recipients	Combined Federal Pell and Minnesota State Grant Award (Million)	Minnesota State Grant Award (Million)
Less than \$10,000	626	\$2.38	\$1.11
\$10,000 to \$19,999	597	\$1.50	\$1.18
\$20,000 to \$29,999	338	\$0.40	\$0.40
\$30,000 to \$39,999	31	\$0.01	\$0.01
\$40,000 to \$49,999	0	\$0.00	\$0.00
\$50,000 to \$59,999	0	\$0.00	\$0.00
\$60,000 to \$69,999	0	\$0.00	\$0.00
\$70,000 and Over	0	\$0.00	\$0.00
Total	1,592	\$4.30	\$2.71

Adjusted Gross Income for single independent students is the income of the student.

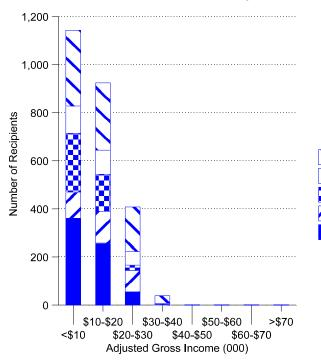
# B. Attendance Strategy: Registered for at Least 30 Credits in Fiscal Year 2003

Dependent Students	Attendance Strategy Registered for fewer than 30 credits	Institution Attended MnSCU 2-Year Colleges
Married with children, applying as Independent students	during the fiscal year.	Minnesota Private 2–Year Institutions
Unmarried with children, applying as Independent students	Registered for at least 30 credits	MnSCU 4–Year Universities
Married with no children, applying as Independent students	during the fiscal year.	University of Minnesota
Single independent students	7	Minnesota Private 4–Year Institutions

Adjusted Gross Income	Number of Minnesota State Grant Recipients	Combined Federal Pell and Minnesota State Grant Awards (Million)	Minnesota State Grant Awards (Million)
Less than \$10,000	1,143	\$6.65	\$2.66
\$10,000 to \$19,999	924	\$3.59	\$2.76
\$20,000 to \$29,999	408	\$0.87	\$0.87
\$30,000 to \$39,999	39	\$0.03	\$0.03
\$40,000 to \$49,999	0	\$0.00	\$0.00
\$50,000 to \$59,999	0	\$0.00	\$0.00
\$60,000 to \$69,999	0	\$0.00	\$0.00
\$70,000 and Over	0	\$0.00	\$0.00
Total	2,514	\$11.14	\$6.32

Adjusted Gross Income for single independent students is the income of the student

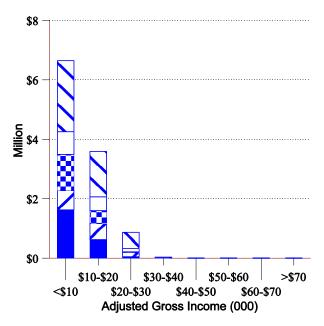
# Minnesota State Grant Statistics: Single Independent Students, Registered for at Least 30 Credits, Fiscal Year 2003



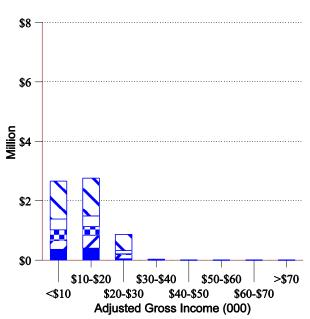
#### Number of Minnesota State Grant Recipients



## Combined Federal Pell and Minnesota State Grant Awards



#### **Minnesota State Grant Awards**



#### 1. Institution Choice: MnSCU Two-Year Colleges

The following table includes Minnesota State Grant Recipients in the categories highlighted				
Family Status     Choice of Attendance Strategy     Choice of Institution Attended				
Dependent Students		MnSCU 2–Year Colleges		
Married with children, applying as Independent students	Registered for fewer than 30 credits during the fiscal year.	Minnesota Private 2-Year Institutions		
Unmarried with children, applying as Independent students	Registered for at least 30 credits	MnSCU 4-Year Universities		
Married with no children, applying as Independent students	during the fiscal year.	University of Minnesota		
Single independent students		Minnesota Private 4–Year Institutions		

Adjusted Gross Income	Number of Minnesota State Grant Recipients	Combined Federal Pell and Minnesota State Grant Awards (Million)	Minnesota State Grant Awards (Million)
Less than \$10,000	361	\$1.63	\$0.36
\$10,000 to \$19,999	258	\$0.62	\$0.41
\$20,000 to \$29,999	55	\$0.05	\$0.05
\$30,000 to \$39,999	0	\$0.00	\$0.00
\$40,000 to \$49,999	0	\$0.00	\$0.00
\$50,000 to \$59,999	0	\$0.00	\$0.00
\$60,000 to \$69,999	0	\$0.00	\$0.00
\$70,000 and Over	0	\$0.00	\$0.00
Total	674	\$2.30	\$0.82

Adjusted Gross Income for single independent students is the income of the student.

#### 2. Institution Choice: Minnesota Private Two-Year (Career) Institutions

The following table includes Minnesota State Grant Recipients in the categories highlighted			
Family Status	Choice of Attendance Strategy	Choice of Institution Attended	
Dependent Students	Registered for fewer than 30 credits	MnSCU 2-Year Colleges	
Married with children, applying as Independent students	during the fiscal year.	Minnesota Private 2–Year Institutions	
Unmarried with children, applying as Independent students	Registered for at least 30 credits	MnSCU 4-Year Universities	
Married with no children, applying as Independent students	during the fiscal year.	University of Minnesota	
Single independent students		Minnesota Private 4–Year Institutions	

Adjusted Gross Income	Number of Minnesota State Grant Recipients	Combined Federal Pell and Minnesota State Grant Awards (Million)	Minnesota State Grant Awards (Million)
Less than \$10,000	109	\$0.65	\$0.30
\$10,000 to \$19,999	132	\$0.54	\$0.43
\$20,000 to \$29,999	89	\$0.15	\$0.15
\$30,000 to \$39,999	2	\$0.00	\$0.00
\$40,000 to \$49,999	0	\$0.00	\$0.00
\$50,000 to \$59,999	0	\$0.00	\$0.00
\$60,000 to \$69,999	0	\$0.00	\$0.00
\$70,000 and Over	0	\$0.00	\$0.00
Total	332	\$1.34	\$0.88

Adjusted Gross Income for single independent students is the income of the student

#### 3. Institution Choice: MnSCU Four-Year Universities

The following table includes Minnesota State Grant Recipients in the categories highlighted			
Family Status	Choice of Attendance Strategy	Choice of Institution Attended	
Dependent Students	Registered for fower than 20 gradite	MnSCU 2–Year Colleges	
Married with children, applying as Independent students	Registered for fewer than 30 credits during the fiscal year.	Minnesota Private 2–Year Institutions	
Unmarried with children, applying as Independent students	Registered for at least 30 credits	MnSCU 4–Year Universities	
Married with no children, applying as Independent students	during the fiscal year.	University of Minnesota	
Single independent students		Minnesota Private 4–Year Institutions	

Adjusted Gross Income	Number of Minnesota State Grant Recipients	Combined Federal Pell and Minnesota State Grant Awards (Million)	Minnesota State Grant Awards (Million)
Less than \$10,000	244	\$1.22	\$0.36
\$10,000 to \$19,999	154	\$0.43	\$0.29
\$20,000 to \$29,999	22	\$0.02	\$0.02
\$30,000 to \$39,999	1	\$0.00	\$0.00
\$40,000 to \$49,999	0	\$0.00	\$0.00
\$50,000 to \$59,999	0	\$0.00	\$0.00
\$60,000 to \$69,999	0	\$0.00	\$0.00
\$70,000 and Over	0	\$0.00	\$0.00
Total	421	\$1.67	\$0.67

Adjusted Gross Income for single independent students is the income of the student.

#### 4. Institution Choice: University of Minnesota

The following table includes Minnesota State Grant Recipients in the categories highlighted				
Family Status Choice of Attendance Strategy Choice of Institution Attended				
Dependent Students	Degistered for fower than 20 prodite	MnSCU 2–Year Colleges		
Married with children, applying as Independent students	Registered for fewer than 30 credits during the fiscal year.	Minnesota Private 2–Year Institutions		
Unmarried with children, applying as Independent students	Registered for at least 30 credits	MnSCU 4–Year Universities		
Married with no children, applying as Independent students	during the fiscal year.	University of Minnesota		
Single independent students		Minnesota Private 4–Year Institutions		

Adjusted Gross Income	Number of Minnesota State Grant Recipients	Combined Federal Pell and Minnesota State Grant Awards (Million)	Minnesota State Grant Awards (Million)
Less than \$10,000	114	\$0.76	\$0.36
\$10,000 to \$19,999	100	\$0.47	\$0.36
\$20,000 to \$29,999	57	\$0.11	\$0.11
\$30,000 to \$39,999	4	\$0.00	\$0.00
\$40,000 to \$49,999	0	\$0.00	\$0.00
\$50,000 to \$59,999	0	\$0.00	\$0.00
\$60,000 to \$69,999	0	\$0.00	\$0.00
\$70,000 and Over	0	\$0.00	\$0.00
Total	275	\$1.34	\$0.83

Adjusted Gross Income for single independent students is the income of the student

#### 5. Institution Choice: Minnesota Private Four-Year Institutions

The following table includes Minnesota State Grant Recipients in the categories highlighted			
Family Status	Choice of Attendance Strategy	Choice of Institution Attended	
Dependent Students	Desistant for forward them 20 and its	MnSCU 2–Year Colleges	
Married with children, applying as Independent students	Registered for fewer than 30 credits during the fiscal year.	Minnesota Private 2–Year Institutions	
Unmarried with children, applying as Independent students	Registered for at least 30 credits	MnSCU 4-Year Universities	
Married with no children, applying as Independent students	during the fiscal year.	University of Minnesota	
Single independent students		Minnesota Private 4–Year Institutions	

Adjusted Gross Income	Number of Minnesota State Grant Recipients	Combined Federal Pell and Minnesota State Grant Awards (Million)	Minnesota State Grant Awards (Million)
Less than \$10,000	315	\$2.39	\$1.28
\$10,000 to \$19,999	280	\$1.53	\$1.27
\$20,000 to \$29,999	185	\$0.54	\$0.54
\$30,000 to \$39,999	32	\$0.03	\$0.03
\$40,000 to \$49,999	0	\$0.00	\$0.00
\$50,000 to \$59,999	0	\$0.00	\$0.00
\$60,000 to \$69,999	0	\$0.00	\$0.00
\$70,000 and Over	0	\$0.00	\$0.00
Total	812	\$4.49	\$3.12

Adjusted Gross Income for single independent students is the income of the student

- 87 -

Sector Attended	Institution	Number of MN State Grant <u>Recipients</u>	Total MN State Grants <u>Received*</u>
MnSCU	Alexandria Technical College	1,027	\$1,490,000
Two-Year	Anoka Technical College	424	\$382,000
Colleges	Anoka-Ramsey Community College	917	\$732,000
	Central Lakes College	1,220	\$1,212,000
	Century College	1,209	\$895,000
	Dakota County Technical College	543	\$493,000
	Fergus Falls Community College	486	\$516,000
	Fond Du Lac Tribal and Community College	276	\$209,000
	Hennepin Technical College	674	\$514,000
	Hibbing Community College	598	\$506,000
	Inver Hills Community College	511	\$390,000
	Itasca Community College	447	\$398,000
	Lake Superior College	896	\$739,000
	Mesabi Range Community and Technical College	512	\$452,000
	Minneapolis Community and Technical College	2,080	\$1,323,000
	Minnesota State College-Southeast Technical	434	\$370,000
	Minnesota West Community and Technical College	751	\$795,000
	Normandale Community College	1,292	\$1,031,000
	North Hennepin Community College	822	\$579,000
	Northland Community and Technical College	649	<b>v</b> = - <b>y</b> = -
	Northwest Technical College	1,497	
	Pine Technical College	135	
	Rainy River Community College	101	
	Ridgewater College	1,483	
	Riverland Community College	839	
	Rochester Community and Technical College	1,055	
	Saint Cloud Technical College	1,087	
	Saint Paul College	723	
	South Central Technical College	823	
	Vermillion Community College	<u>185</u>	
	Total - MnSCU Colleges*	23,696	\$21,240,000
Private -	Adeptio	Fewer than 10	\$2,000
Two-Year	Alexander Institute	190	\$322,000
(Career) Institutions	American Indian OIC	37	\$24,000
motitutions	Aveda Institute	212	\$398,000
	Central Beauty School	34	\$89,000
	Cosmetology Careers Unlimited-Duluth	15	\$6,000
	Cosmetology Careers Unlimited-Hibbing	17	. ,
	Cosmetology Training Center, Mankato	32	
	Duluth Business University	242	
	Dunwoody Institute	648	
	East Metro OIC	65	. ,
	Hastings Beauty School	22	
	Herzing College, Minneapolis Drafting School Campus	77	
	Herzing College, Lakeland Medical Dental Academy	259	
	High-Tech Institute	534	
	Hi-Class Beauty and Massage School	Fewer than 10	\$1,000
	Hi-Tech Beauty Academy	24	\$24,000

### VI. MN State Grant Recipients by Institution, 2003

Sector Attended	Institution	Number of MN State Grant <u>Recipients</u>	Total MN State Grants <u>Received*</u>
	Institute of Production and Recording	94	\$133,000
	KRS Computer and Business School	199	\$275,000
	Minneapolis Business College	208	\$401,000
	Minneapolis School of Massage and Body Work	200	\$28,000
	Minnesota Institute of Technologies (RMD)	Fewer than 10	\$1,000
	Minnesota School of Cosmetology	31	\$46,000
	Minnesota School of Barbering	40	\$59,000
	Model College of Hair Design	101	\$211,000
	Moler Barber School	22	\$23,000
	Musictech College	119	\$256,000
	NEI College of Technology	312	\$609,000
	Northern Cosmetology Institute	20	\$47,000
	NTI School of CAD Technology	60	\$185,000
	Pro-Image Beauty School	Fewer than 10	\$8,000
	Rasmussen College Eagan	258	\$437,000
	Rasmussen College Mankato	316	\$518,000
	Rasmussen College Minnetonka	231	\$360,000
	Rasmussen College Saint Cloud	365	\$640,000
	Regency Beauty Academy	150	\$276,000
	Regency Beauty Institute Burnsville	65	\$166,000
	Rita's Moorhead Beauty School	10	\$21,000
	Rochester School of Cosmetology	31	\$63,000
	Rose Beauty School	Fewer than 10	\$2,000
	Saint Cloud Hospital School of Radiologic Technology	Fewer than 10	\$4,000
	Saint Cloud Regency Beauty Academy	145	\$387,000
	Scot Lewis School - Bloomington	162	\$292,000
	Scot Lewis School - Plymouth	124	\$243,000
	Summit Academy OIC	74	\$105,000
	Transportation Center for Excellence	Fewer than 10	\$4,000
	Total - Private Two-Year Institutions*	5,589	\$10,536,000
MnSCU	Bemidji State University	1,620	\$2,506,000
Four-Year	Metropolitan State University	967	\$695,000
Universities	Minnesota State University, Mankato	3,555	\$5,471,000
	Minnesota State University Moorhead	1,656	\$2,260,000
	Saint Cloud State University	3,713	\$5,004,000
	Southwest Minnesota State University	943	\$1,473,000
	Winona State University	<u>1,535</u>	\$2,853,000
	Total - MnSCU Universities*	13,989	\$20,262,000
University of	University of Minnesota Crookston	422	\$941,000
Minnesota	University of Minnesota Duluth	2,596	\$6,409,000
	University of Minnesota Morris	710	\$1,850,000
	University of Minnesota Twin Cities	<u>6,673</u>	<u>\$16,595,000</u>
	Total - University of Minnesota*	10,401	\$25,795,000
Private 4-Yr	Academy College	115	\$199,000
Institutions	Argosy University, Twin Cities	461	\$1,164,000
	Art Institutes International Minnesota	544	\$1,719,000
	Augsburg College	819	\$2,367,000
	Bethany Lutheran College	200	\$719,000
	Bethel College	761	\$2,500,000

Sector Attended	Institution	Number of MN State Grant <u>Recipients</u>	Total MN State Grants <u>Received*</u>
	Brown College	1,692	\$5,504,000
	Cardinal Stritch College	86	\$138,000
	Carleton College	106	\$371,000
	College of Saint Benedict	673	\$2,402,000
	College of Saint Catherine	1,548	\$3,696,000
	College of Saint Scholastica	1,010	\$3,243,000
	College of Visual Arts	112	\$327,000
	Concordia College, Moorhead	855	\$2,896,000
	Concordia University, Saint Paul	508	\$1,421,000
	Crossroads College	44	\$129,000
	Crown College	377	\$1,079,000
	Globe College	640	\$1,392,000
	Gustavus Adolphus College	773	\$2,623,000
	Hamline University	802	\$2,858,000
	Macalester College	176	\$612,000
	Martin Luther College	91	\$232,000
	Minneapolis College of Art and Design	175	\$593,000
	Minnesota School of Business	1,468	\$2,936,000
	NAES College, Native American Education Service	Fewer than 10	\$8,000
	National American University, Minnesota	573	\$1,134,000
	North Central University	267	\$845,000
	Northwestern College, Minnesota	821	\$2,533,000
	Northwestern Health Sciences University	13	\$24,000
	Oak Hills Christian College	102	\$344,000
	Pillsbury Baptist Bible College	94	\$296,000
	Saint John's University	551	\$1,850,000
	Saint Mary's University of MN	348	\$1,152,000
	Saint Olaf College	521	\$1,828,000
	University of Saint Thomas	<u>1,389</u>	\$4,619,000
	Total - Private Four-Year Institutions	18,721	\$55,753,000
Total		72,396	133,586,000

MnSCU two-year colleges - The colleges are part of the Minnesota State College and University system and offer programs that can be completed in two years of full-time study or less.

Minnesota private two-year (career) institutions - Institutions offering only programs that can be completed in two years of full-time study or less.

MnSCU four-year universities - The universities are part of the Minnesota State College and University system.

University of Minnesota - The universities are part of the University of Minnesota system.

Minnesota private four-year institutions - Include liberal arts, religious, and for-profit career colleges that offered bachelor's degrees in Fiscal Year 2003.

\*Amounts are rounded to the nearest \$1,000.

### VII. Summary by Institution Type Recipients Attended

Institutional Choice	Number of Minnesota State Grant Recipients	Combined Federal Pell and Minnesota State Grant Awards (Million)	Minnesota State Grant Awards (Million)
MnSCU Two-Year Colleges	23,696	\$62.77	\$21.24
Minnesota Private Two-Year Institutions	5,589	\$19.55	\$10.54
MnSCU Four-Year Universities	13,989	\$41.47	\$20.26
University of Minnesota	10,401	\$40.02	\$25.79
Minnesota Private Four-Year Institutions	18,721	\$80.12	\$55.75
Total	72,396	\$243.93	\$133.59

MnSCU two-year colleges - The colleges are part of the Minnesota State College and University system and offer programs that can be completed in two years of full-time study or less.

Minnesota private two-year (career) institutions - Institutions offering only programs that can be completed in two years of full-time study or less.

MnSCU four-year universities - The universities are part of the Minnesota State College and University system.

University of Minnesota - The universities are part of the University of Minnesota system.

Minnesota private four-year institutions - Include liberal arts, religious, and for-profit career colleges that offered bachelor's degrees in Fiscal Year 2003.