## Minnesota State Grant Program End of Year Statistics Fiscal Year 2001

Prepared by:

Staff of the Minnesota Higher Education Services Office



## **Contents**

Summa	ary of	Minnesota State Grant Statistics, Fiscal Year 2001	1
I.		plication Status: Dependent Students	
	A.	Attendance Strategy: Register for Fewer Than 30 Credits in Fiscal Year 2001	20
		1. Institution Choice: MnSCU Two-Year College	
		2. Institution Choice: Minnesota Private Two-Year (Career) Institutions	
		3. Institution Choice: MnSCU Four-Year Universities	
		4. Institution Choice: University of Minnesota	
		5. Institution Choice: Minnesota Private Four-Year Institutions	25
	B.	Attendance Strategy: Register for at Least 30 Credits in the Fiscal Year 2001	26
		1. Institution Choice: MnSCU Two-Year College	27
		2. Institution Choice: Minnesota Private Two-Year (Career) Institutions	
		3. Institution Choice: MnSCU Four-Year Universities	29
		4. Institution Choice: University of Minnesota	
		5. Institution Choice: Minnesota Private Four-Year Institutions	31
II.		plication Status: Married Students with Dependents Applying as Independent Students .	
	A.	Attendance Strategy: Register for Fewer Than 30 Credits in Fiscal Year 2001	33
		1. Institution Choice: MnSCU Two-Year College	
		2. Institution Choice: Minnesota Private Two-Year (Career) Institutions	
		3. Institution Choice: MnSCU Four-Year Universities	
		4. Institution Choice: University of Minnesota	
		5. Institution Choice: Minnesota Private Four-Year Institutions	
	В.	Attendance Strategy: Register for at Least 30 Credits in the Fiscal Year 2001	
		1. Institution Choice: MnSCU Two-Year College	
		2. Institution Choice: Minnesota Private Two-Year (Career) Institutions	
		3. Institution Choice: MnSCU Four-Year Universities	
		4. Institution Choice: University of Minnesota	
		5. Institution Choice: Minnesota Private Four-Year Institutions	44
III	Ap	plication Status: Unmarried Students with Dependents Applying as Independent Students	
	A.	Attendance Strategy: Register for Fewer Than 30 Credits in Fiscal Year 2001	
		1. Institution Choice: MnSCU Two-Year College	
		2. Institution Choice: Minnesota Private Two-Year (Career) Institutions	
		3. Institution Choice: MnSCU Four-Year Universities	
		4. Institution Choice: University of Minnesota	
	_	5. Institution Choice: Minnesota Private Four-Year Institutions	
	В.	Attendance Strategy: Register for at Least 30 Credits in the Fiscal Year 2001	
		1. Institution Choice: MnSCU Two-Year College	
		2. Institution Choice: Minnesota Private Two-Year (Career) Institutions	
		3. Institution Choice: MnSCU Four-Year Universities	
		4. Institution Choice: University of Minnesota	
		5. Institution Choice: Minnesota Private Four-Year Institutions	57
IV		plication Status: Married Students with No Other Dependents Applying as Independent	<b>-</b> 0
		dents	
	A.	Attendance Strategy: Register for Fewer Than 30 Credits in Fiscal Year 2001	
		1. Institution Choice: MnSCU Two-Year College	
		2. Institution Choice: Minnesota Private Two-Year (Career) Institutions	
		3. Institution Choice: MnSCU Four-Year Universities	62

		4.	Institution Choice: University of Minnesota	63
		5.	Institution Choice: Minnesota Private Four-Year Institutions	64
	B.	Atte	endance Strategy: Register for at Least 30 Credits in Fiscal Year 2001	65
		1.	Institution Choice: MnSCU Two-Year College	66
		2.	Institution Choice: Minnesota Private Two-Year (Career) Institutions	67
		3.	Institution Choice: MnSCU Four-Year Universities	68
		4.	Institution Choice: University of Minnesota	69
		5.	Institution Choice: Minnesota Private Four-Year Institutions	70
V.	App	olicat	ion Status: Unmarried Students with No Dependents Applying as Independent Stude	ents
				71
	A.	Atte	endance Strategy: Register for Fewer Than 30 Credits in Fiscal Year 2001	72
		1.	Institution Choice: MnSCU Two-Year College	
		2.	Institution Choice: Minnesota Private Two-Year (Career) Institutions	
		3.	Institution Choice: MnSCU Four-Year Universities	75
		4.	Institution Choice: University of Minnesota	76
		5.	Institution Choice: Minnesota Private Four-Year Institutions	
	B.	Atte	endance Strategy: Register for at Least 30 Credits in Fiscal Year 2001	78
		1.	Institution Choice: MnSCU Two-Year College	
		2.	Institution Choice: Minnesota Private Two-Year (Career) Institutions	
		3.	Institution Choice: MnSCU Four-Year Universities	81
		4.	Institution Choice: University of Minnesota	82
		5.	Institution Choice: Minnesota Private Four-Year Institutions	83
VI.	Sun	nmar	by Institutional Choices of Recipients	84

# **Summary of Minnesota State Grant Statistics, Fiscal Year 2001**

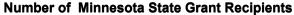
Adjusted Gross Income	Number of Minnesota State Grant Recipients	Combined Federal Pell and Minnesota State Grant Awards (Million)	Minnesota State Grant Awards (Million)
Less than \$10,000	14,905	\$53.07	\$19.70
\$10,000 to \$19,999	13,069	\$42.79	\$21.20
\$20,000 to \$29,999	11,151	\$37.11	\$22.64
\$30,000 to \$39,999	9,561	\$28.25	\$20.79
\$40,000 to \$49,999	7,868	\$18.96	\$16.22
\$50,000 to \$59,999	5,115	\$10.28	\$9.55
\$60,000 to \$69,999	2,267	\$3.93	\$3.82
\$70,000 and Over	1,310	\$1.88	\$1.84
Total	65,246	\$196.28	\$115.75

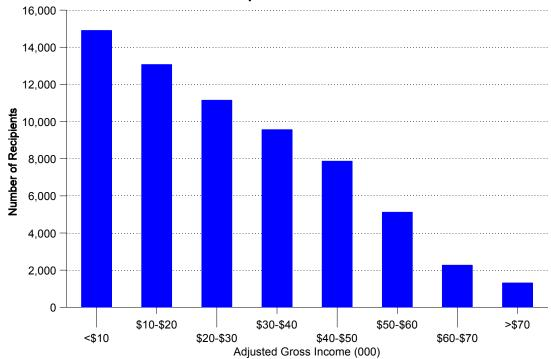
Adjusted Gross Income is parental income for dependent students and student and spouse income for others.

Application Status	Number of Minnesota State Grant Recipients	Combined Federal Pell and Minnesota State Grant Awards (Million)	Minnesota State Grant Awards (Million)
Dependent Students	40,809	\$127.57	\$87.93
Married Students with Dependents Applying as Independent Students	5,786	\$14.95	\$5.70
Unmarried Students with Dependents Applying as Independent Students	10,008	\$31.57	\$10.97
Married Students with No Other Dependents Applying as Independent Students	1,539	\$4.12	\$2.23
Unmarried Students with No Dependents Applying as Independent Students	7,104	\$18.08	\$8.91
Total	65,246	\$196.28	\$115.75

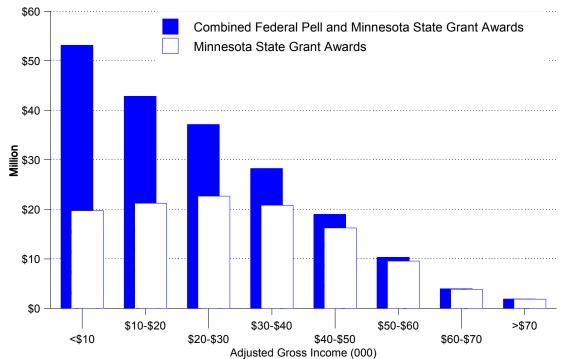
Source: Minnesota Higher Education Services Office

## **Minnesota State Grant Statistics, Fiscal Year 2001**





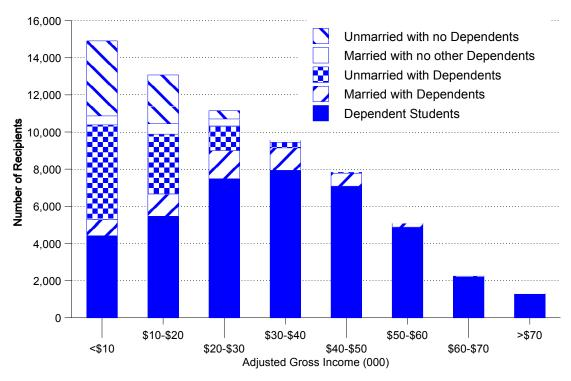
### **Combined Federal Pell and Minnesota State Grant Awards**



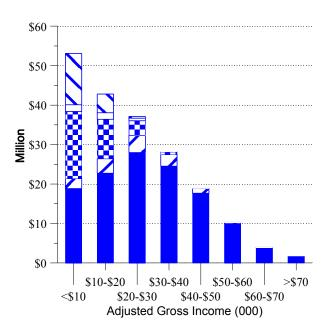
Source: Minnesota Higher Education Services Office

### Minnesota State Grant Statistics, Fiscal Year 2001

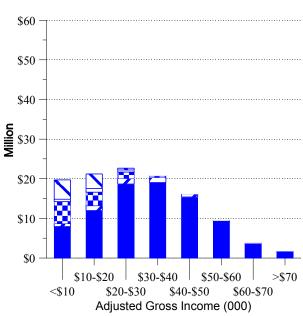
### **Number of Minnesota State Grant Recipients**



## **Combined Federal Pell and Minnesota State Grant Awards**



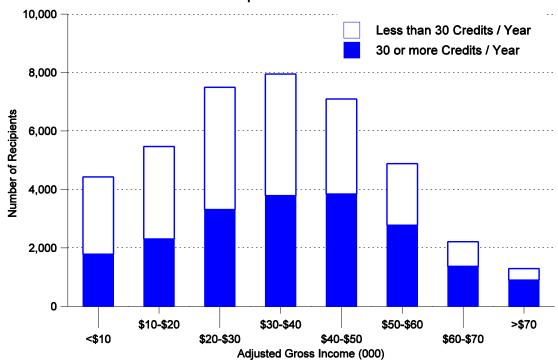
#### **Minnesota State Grant Awards**



Source: Minnesota Higher Education Services Office

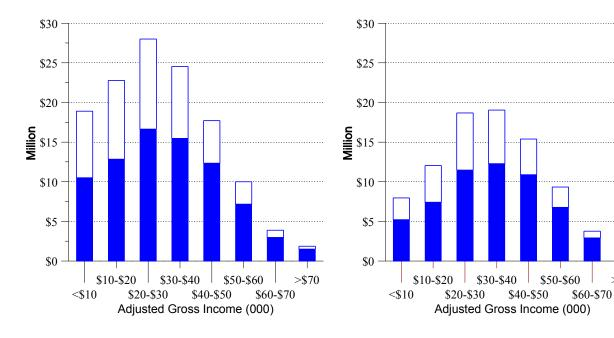
## Minnesota State Grant Statistics: Recipients Applying as Dependent Students, Fiscal Year 2001

#### **Number of Minnesota State Grant Recipients**



## **Combined Federal Pell and Minnesota State Grant Awards**

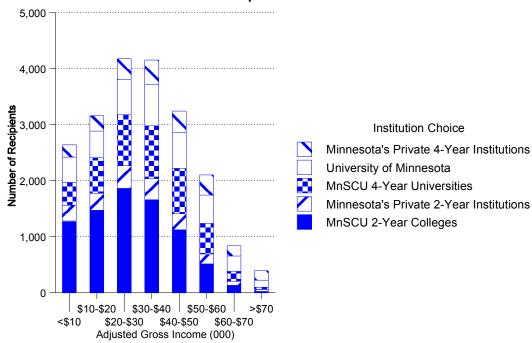
## Minnesota State Grant Awards



Source: Minnesota Higher Education Services Office

## Minnesota State Grant Statistics: Recipients Applying as Dependent Students Registering for Less Than 30 Credits, Fiscal Year 2001

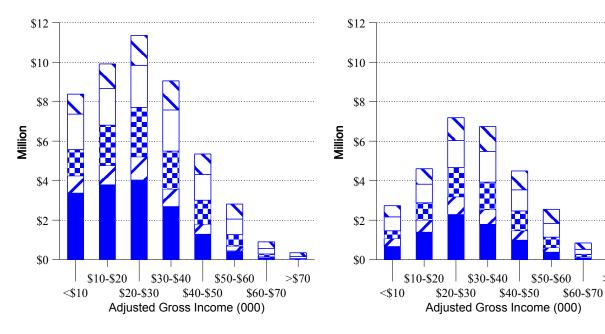




## **Combined Federal Pell and Minnesota State Grant Awards**

#### Minnesota State Grant Awards

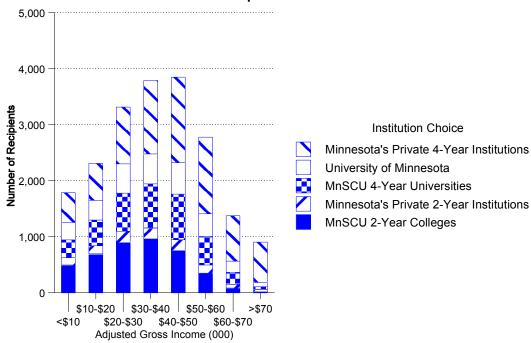
>\$70



Source: Minnesota Higher Education Services Office

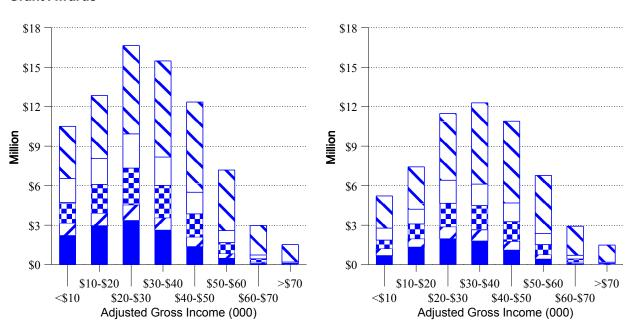
## Minnesota State Grant Statistics: Recipients Applying as Dependent Students Registering for at Least 30 Credits, Fiscal Year 2001





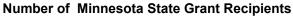
## **Combined Federal Pell and Minnesota State Grant Awards**

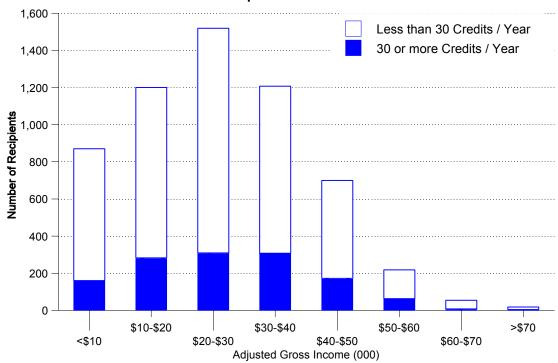
#### **Minnesota State Grant Awards**



Source: Minnesota Higher Education Services Office

# Minnesota State Grant Statistics: Married Students with Dependents Applying as Independent Students, Fiscal Year 2001



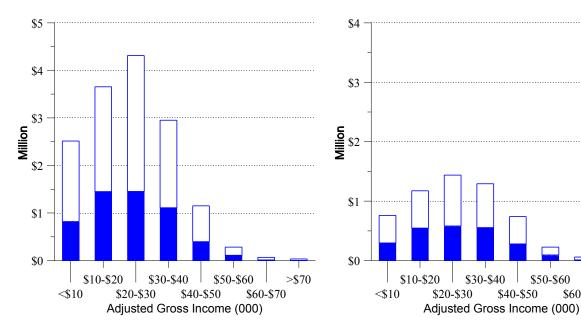


## **Combined Federal Pell and Minnesota State Grant Awards**

### **Minnesota State Grant Awards**

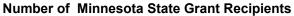
>\$70

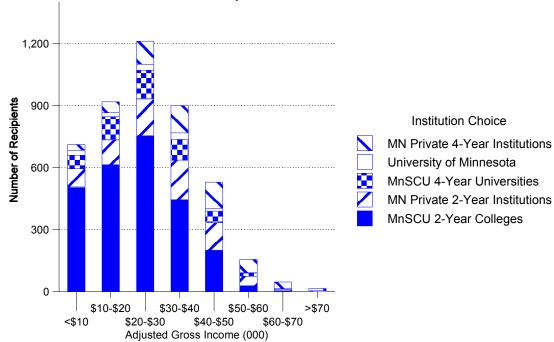
\$60-\$70



Source: Minnesota Higher Education Services Office

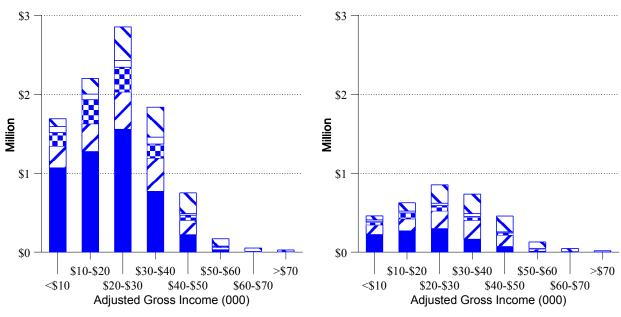
# Minnesota State Grant Statistics: Married Students with Dependents Applying as Dependent Students Registering for Less Than 30 Credits, Fiscal Year 2001





## Combined Federal Pell and Minnesota State Grant Awards

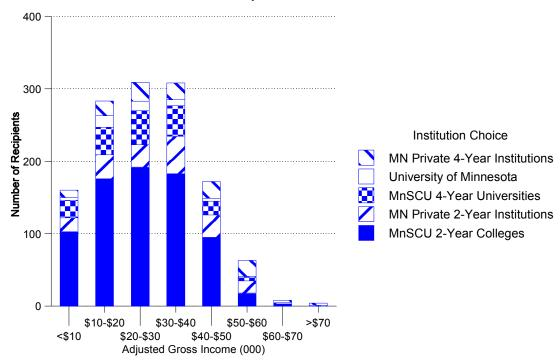
## tate Minnesota State Grant Awards



Source: Minnesota Higher Education Services Office

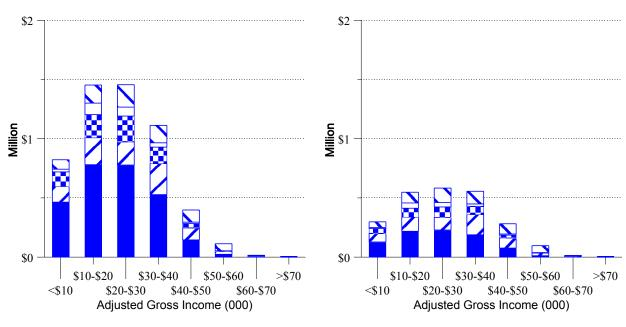
## Minnesota State Grant Statistics: Married Students with Dependents Applying as Independent Students Registering for at Least 30 Credits, Fiscal Year 2001

#### **Number of Minnesota State Grant Recipients**



## **Combined Federal Pell and Minnesota State Grant Awards**

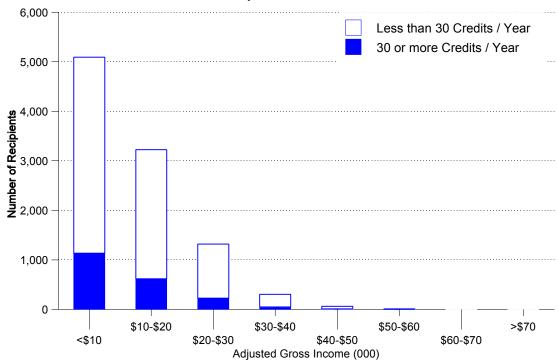
#### **Minnesota State Grant Awards**



Source: Minnesota Higher Education Services Office

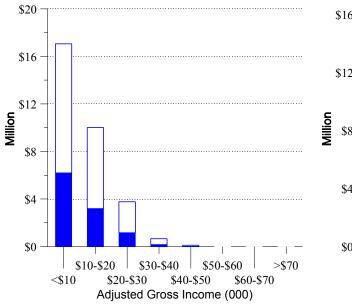
## Minnesota State Grant Statistics: Unmarried Students with Dependents Applying as Independent Students, Fiscal Year 2001

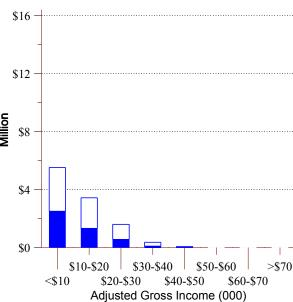
### **Number of Minnesota State Grant Recipients**



## **Combined Federal Pell and Minnesota State Grant Awards**

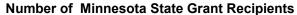
### **Minnesota State Grant Awards**

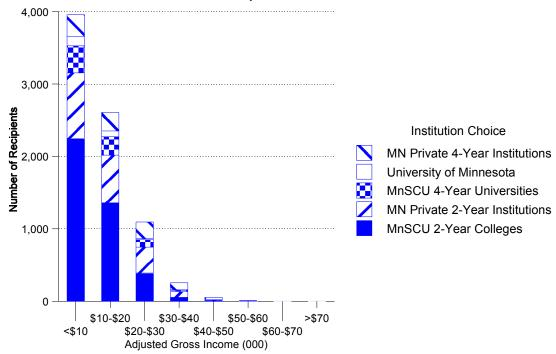




Source: Minnesota Higher Education Services Office

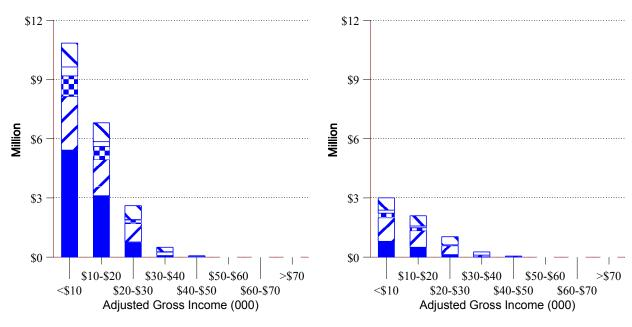
# Minnesota State Grant Statistics: Unmarried Students with Dependents Applying as Independent Students Registering for Less Than 30 Credits, Fiscal Year 2001





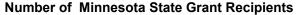
## **Combined Federal Pell and Minnesota State Grant Awards**

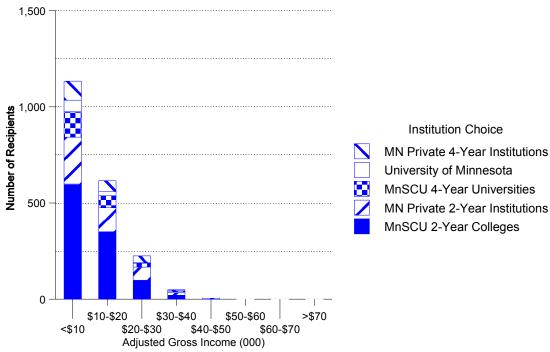
#### **Minnesota State Grant Awards**



Source: Minnesota Higher Education Services Office

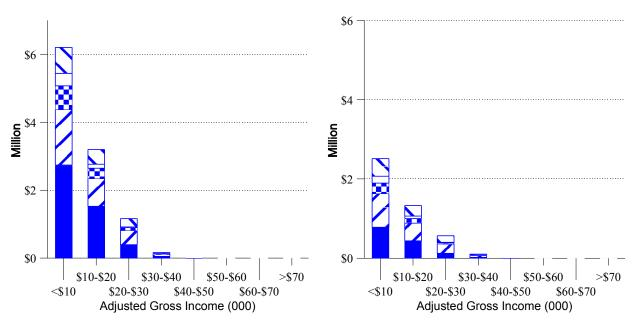
# Minnesota State Grant Statistics: Unmarried Students with Dependents Applying as Independent Students Registering for at Least 30 Credits, Fiscal Year 2001





## Combined Federal Pell and Minnesota State Grant Awards

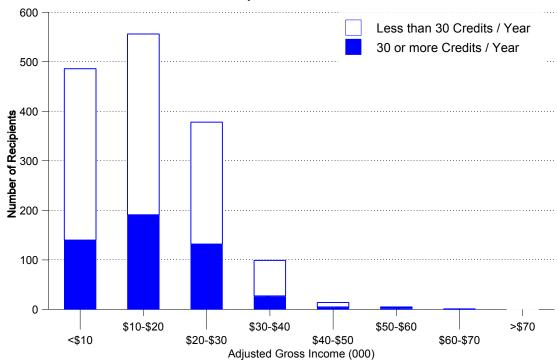
#### **Minnesota State Grant Awards**



Source: Minnesota Higher Education Services Office

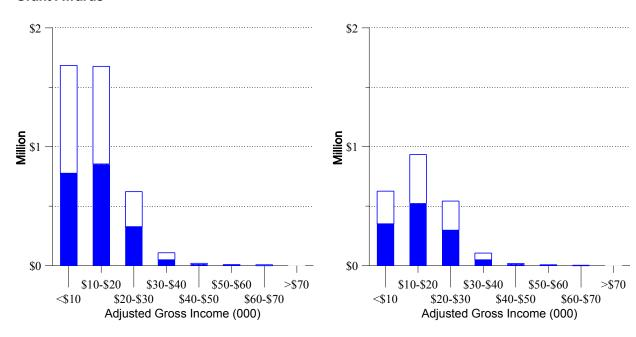
## Minnesota State Grant Statistics: Married Students with No Other Dependents Applying as Independent Students, Fiscal Year 2001

### **Number of Minnesota State Grant Recipients**



## **Combined Federal Pell and Minnesota State Grant Awards**

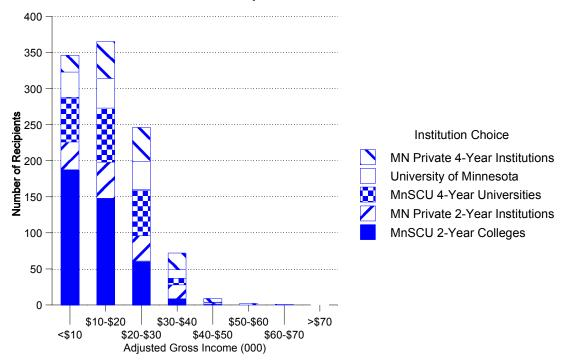
#### **Minnesota State Grant Awards**



Source: Minnesota Higher Education Services Office

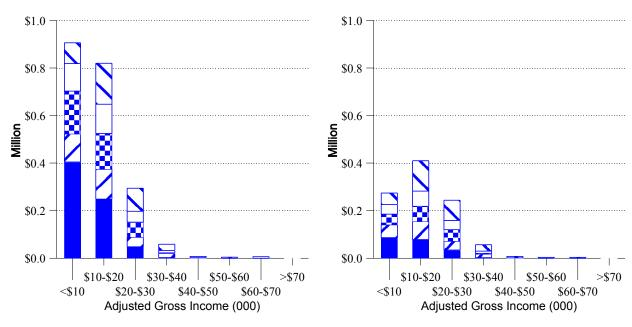
# Minnesota State Grant Statistics: Married Students with no Other Dependents Applying as Independent Students Registering for Less Than 30 Credits, Fiscal Year 2001

#### **Number of Minnesota State Grant Recipients**



## **Combined Federal Pell and Minnesota State Grant Awards**

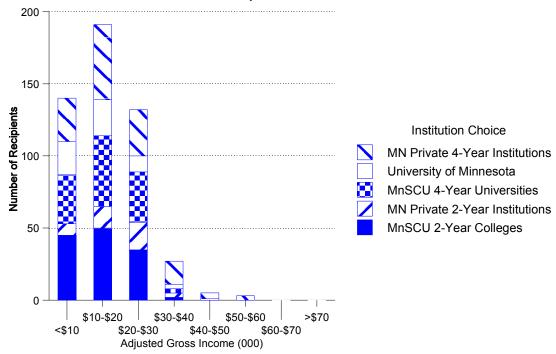
#### **Minnesota State Grant Awards**



Source: Minnesota Higher Education Services Office

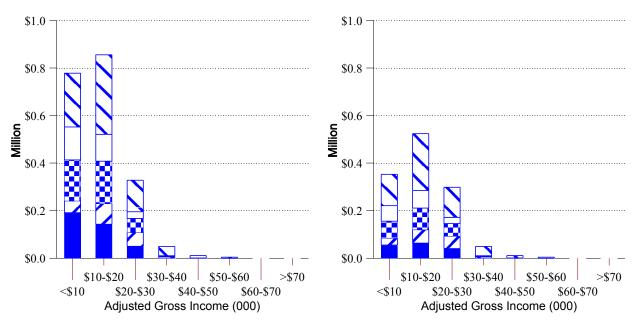
# Minnesota State Grant Statistics: Married Students with No Other Dependents Applying as Independent Students Registering for at Least 30 Credits, Fiscal Year 2001





## **Combined Federal Pell and Minnesota State Grant Awards**

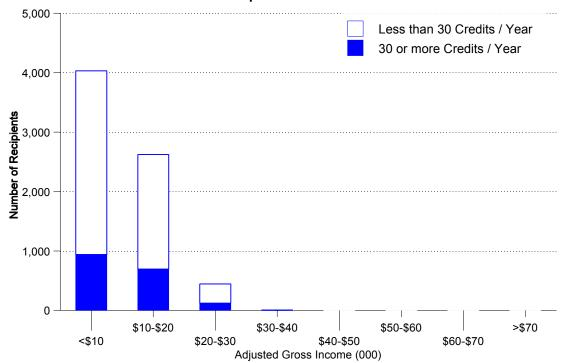
#### **Minnesota State Grant Awards**



Source: Minnesota Higher Education Services Office

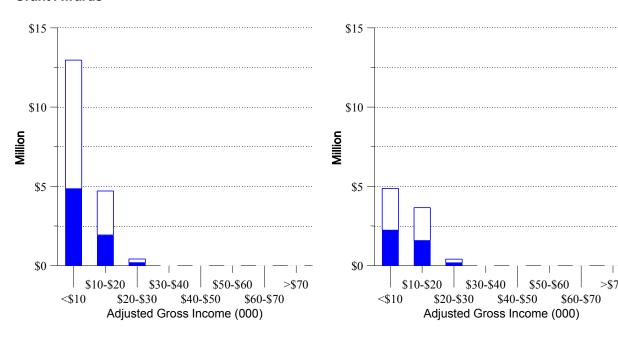
## Minnesota State Grant Statistics: Unmarried Students with no Dependents Applying as Independent Students, Fiscal Year 2001

#### **Number of Minnesota State Grant Recipients**



## **Combined Federal Pell and Minnesota State Grant Awards**

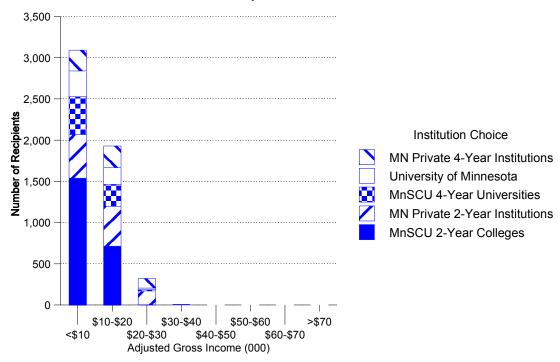
#### Minnesota State Grant Awards



Source: Minnesota Higher Education Services Office

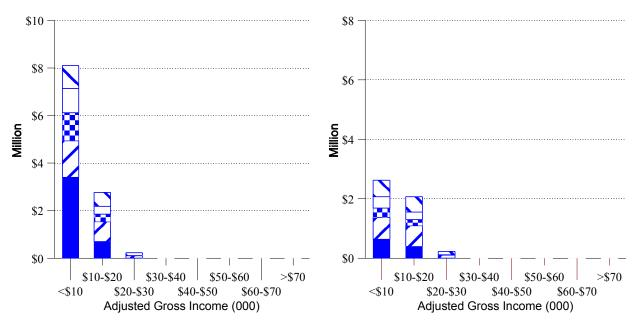
# Minnesota State Grant Statistics: Unmarried Students with no Dependents Applying as Independent Students Registering for Less Than 30 Credits, Fiscal Year 2001

#### **Number of Minnesota State Grant Recipients**



## **Combined Federal Pell and Minnesota State Grant Awards**

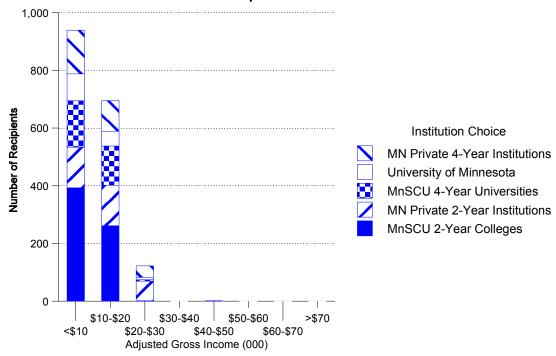
#### **Minnesota State Grant Awards**



Source: Minnesota Higher Education Services Office

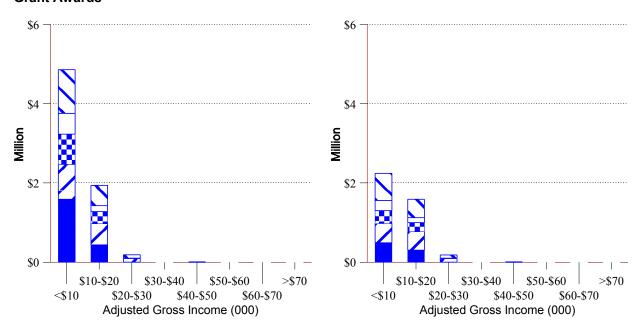
# Minnesota State Grant Statistics: Unmarried Students with no Dependents Applying as Independent Students Registering for at Least 30 Credits, Fiscal Year 2001

#### **Number of Minnesota State Grant Recipients**



## **Combined Federal Pell and Minnesota State Grant Awards**

#### **Minnesota State Grant Awards**



Source: Minnesota Higher Education Services Office

## I. Application Status: Dependent Students

The following table and charts include Minnesota State Grant Recipients in the categories highlighted				
Application Status	Choice of Attendance Strategy	Choice of Institution Attended		
Dependent Students	Description of four forward them 20 are disc	MnSCU 2-Year Colleges		
Married with dependents applying as Independent Students	Registered for fewer than 30 credits during the fiscal year.	Minnesota Private 2–Year Institutions		
Unmarried with dependents applying as Independent Students	Registered for at least 30 credits	MnSCU 4-Year Universities		
Married with no other dependents applying as Independent Students	during the fiscal year.	University of Minnesota		
Unmarried with no dependents applying as Independent Students		Minnesota Private 4–Year Institutions		

Adjusted Gross Income	Number of Minnesota State Grant Recipients	Combined Federal Pell and Minnesota State Grant Awards (Million)	Minnesota State Grant Awards (Million)
Less than \$10,000	4,428	\$18.88	\$7.95
\$10,000 to \$19,999	5,467	\$22.76	\$12.03
\$20,000 to \$29,999	7,493	\$28.00	\$18.66
\$30,000 to \$39,999	7,945	\$24.53	\$19.03
\$40,000 to \$49,999	7,091	\$17.70	\$15.38
\$50,000 to \$59,999	4,882	\$9.99	\$9.31
\$60,000 to \$69,999	2,212	\$3.86	\$3.76
\$70,000 and Over	1,291	\$1.85	\$1.81
Total	40,809	\$127.57	\$87.93

Adjusted Gross Income is parental income for dependent students and student and spouse income for others.

Source: Minnesota Higher Education Services Office

# A. Attendance Strategy: Register for Fewer Than 30 Credits in Fiscal Year 2001

The following table and charts include Minnesota State Grant Recipients in the categories highlighted				
Application Status  Choice of Attendance Strategy  Choice of Institution Attended				
		MnSCU 2-Year Colleges		
Married with dependents applying as Independent Students	Registered for fewer than 30 credits during the fiscal year.  Minnesota Private 2–Yea			
Unmarried with dependents applying as Independent Students	Registered for at least 30 credits during	MnSCU 4-Year Universities		
Married with no other dependents applying as Independent Students	the fiscal year.	University of Minnesota		
Unmarried with no dependents applying as Independent Students  Minnesota Private 4–Year Institution				

Adjusted Gross Income	Number of Minnesota State Grant Recipients	Combined Federal Pell and Minnesota State Grant Awards (Million)	Minnesota State Grant Awards (Million)
Less than \$10,000	2,641	\$8.38	\$2.73
\$10,000 to \$19,999	3,159	\$9.91	\$4.60
\$20,000 to \$29,999	4,177	\$11.35	\$7.18
\$30,000 to \$39,999	4,155	\$9.05	\$6.74
\$40,000 to \$49,999	3,243	\$5.35	\$4.49
\$50,000 to \$59,999	2,104	\$2.81	\$2.55
\$60,000 to \$69,999	838	\$0.89	\$0.84
\$70,000 and Over	390	\$0.34	\$0.33
Total	20,707	\$48.08	\$29.47

Adjusted Gross Income is parental income for dependent students and student and spouse income for others.

Source: Minnesota Higher Education Services Office

## 1. Institution Choice: MnSCU Two-Year College

The following table includes Minnesota State Grant Recipients in the categories highlighted				
Application Status  Choice of Attendance Strategy  Choice of Institution Attended				
Dependent Students	Registered for fewer than 30 credits	MnSCU 2-Year Colleges		
Married with dependents applying as Independent Students	during the fiscal year.	Minnesota Private 2–Year Institutions		
Unmarried with dependents applying as Independent Students	Registered for at least 30 credits during	MnSCU 4–Year Universities		
Married with no other dependents applying as Independent Students	the fiscal year.	University of Minnesota		
Unmarried with no dependents applying as Independent Students		Minnesota Private 4–Year Institutions		

Adjusted Gross Income	Number of Minnesota State Grant Recipients	Combined Federal Pell and Minnesota State Grant Awards (Million)	Minnesota State Grant Awards (Million)
Less than \$10,000	1,282	\$3.37	\$0.67
\$10,000 to \$19,999	1,475	\$3.79	\$1.39
\$20,000 to \$29,999	1,867	\$4.04	\$2.29
\$30,000 to \$39,999	1,662	\$2.69	\$1.79
\$40,000 to \$49,999	1,130	\$1.28	\$0.99
\$50,000 to \$59,999	516	\$0.44	\$0.37
\$60,000 to \$69,999	133	\$0.09	\$0.08
\$70,000 and Over	24	\$0.02	\$0.01
Total	8,089	\$15.71	\$7.59

Adjusted Gross Income is parental income for dependent students and student and spouse income for others.

Source: Minnesota Higher Education Services Office

## 2. Institution Choice: Minnesota Private Two-Year (Career) Institutions

The following table includes Minnesota State Grant Recipients in the categories highlighted				
Application Status	Choice of Attendance Strategy	Choice of Institution Attended		
Dependent Students	Registered for fewer than 30 credits	MnSCU 2-Year Colleges		
Married with dependents applying as Independent Students	during the fiscal year.	Minnesota Private 2–Year Institutions		
Unmarried with dependents applying as Independent Students	pendent Students  Registered for at least 30 credits during the fiscal year.			
Married with no other dependents applying as Independent Students				
Unmarried with no dependents applying as Independent Students		Minnesota Private 4–Year Institutions		

Adjusted Gross Income	Number of Minnesota State Grant Recipients	Combined Federal Pell and Minnesota State Grant Awards (Million)	Minnesota State Grant Awards (Million)
Less than \$10,000	282	\$0.88	\$0.41
\$10,000 to \$19,999	303	\$0.97	\$0.60
\$20,000 to \$29,999	405	\$1.17	\$0.89
\$30,000 to \$39,999	377	\$0.88	\$0.74
\$40,000 to \$49,999	283	\$0.51	\$0.48
\$50,000 to \$59,999	178	\$0.24	\$0.24
\$60,000 to \$69,999	72	\$0.07	\$0.07
\$70,000 and Over	34	\$0.02	\$0.02
Total	1,934	\$4.75	\$3.44

Adjusted Gross Income is parental income for dependent students and student and spouse income for others.

Source: Minnesota Higher Education Services Office

## 3. Institution Choice: MnSCU Four-Year Universities

The following table includes Minnesota State Grant Recipients in the categories highlighted			
Application Status	Choice of Attendance Strategy	Choice of Institution Attended	
Dependent Students	Registered for fewer than 30 credits	MnSCU 2-Year Colleges	
Married with dependents applying as Independent Students	during the fiscal year.	Minnesota Private 2–Year Institutions	
Unmarried with dependents applying as Independent Students	Registered for at least 30 credits during	MnSCU 4–Year Universities	
Married with no other dependents applying as Independent Students	the fiscal year.	University of Minnesota	
Unmarried with no dependents applying as Independent Students		Minnesota Private 4–Year Institutions	

Adjusted Gross Income	Number of Minnesota State Grant Recipients	Combined Federal Pell and Minnesota State Grant Awards (Million)	Minnesota State Grant Awards (Million)
Less than \$10,000	407	\$1.33	\$0.39
\$10,000 to \$19,999	640	\$2.05	\$0.89
\$20,000 to \$29,999	912	\$2.51	\$1.49
\$30,000 to \$39,999	943	\$1.93	\$1.39
\$40,000 to \$49,999	811	\$1.22	\$1.01
\$50,000 to \$59,999	545	\$0.59	\$0.53
\$60,000 to \$69,999	178	\$0.13	\$0.12
\$70,000 and Over	43	\$0.02	\$0.02
Total	4,479	\$9.77	\$5.84

Adjusted Gross Income is parental income for dependent students and student and spouse income for others.

Source: Minnesota Higher Education Services Office

## 4. Institution Choice: University of Minnesota

The following table includes Minnesota State Grant Recipients in the categories highlighted			
Application Status	Choice of Attendance Strategy	Choice of Institution Attended	
Dependent Students	Registered for fewer than 30 credits	MnSCU 2-Year Colleges	
Married with dependents applying as Independent Students	during the fiscal year.	Minnesota Private 2–Year Institutions	
Unmarried with dependents applying as Independent Students	Registered for at least 30 credits during	MnSCU 4–Year Universities	
Married with no other dependents applying as Independent Students	the fiscal year.	University of Minnesota	
Unmarried with no dependents applying as Independent Students		Minnesota Private 4–Year Institutions	

Adjusted Gross Income	Number of Minnesota State Grant Recipients	Combined Federal Pell and Minnesota State Grant Awards (Million)	Minnesota State Grant Awards (Million)
Less than \$10,000	452	\$1.80	\$0.71
\$10,000 to \$19,999	472	\$1.86	\$0.94
\$20,000 to \$29,999	622	\$2.13	\$1.37
\$30,000 to \$39,999	740	\$2.08	\$1.55
\$40,000 to \$49,999	641	\$1.30	\$1.07
\$50,000 to \$59,999	508	\$0.78	\$0.69
\$60,000 to \$69,999	275	\$0.28	\$0.26
\$70,000 and Over	125	\$0.10	\$0.10
Total	3,835	\$10.34	\$6.69

Adjusted Gross Income is parental income for dependent students and student and spouse income for others.

Source: Minnesota Higher Education Services Office

## 5. Institution Choice: Minnesota Private Four-Year Institutions

The following table includes Minnesota State Grant Recipients in the categories highlighted			
Application Status  Choice of Attendance Strategy  Choice of Institution Attended			
Dependent Students	Registered for fewer than 30 credits	MnSCU 2-Year Colleges	
Married with dependents applying as Independent Students	during the fiscal year.	Minnesota Private 2–Year Institutions	
Unmarried with dependents applying as Independent Students	Registered for at least 30 credits during	MnSCU 4–Year Universities	
Married with no other dependents applying as Independent Students	the fiscal year.	University of Minnesota	
Unmarried with no dependents applying as Independent Students		Minnesota Private 4–Year Institutions	

Adjusted Gross Income	Number of Minnesota State Grant Recipients	Combined Federal Pell and Minnesota State Grant Awards (Million)	Minnesota State Grant Awards (Million)
Less than \$10,000	218	\$1.00	\$0.56
\$10,000 to \$19,999	269	\$1.24	\$0.78
\$20,000 to \$29,999	371	\$1.50	\$1.15
\$30,000 to \$39,999	433	\$1.46	\$1.26
\$40,000 to \$49,999	378	\$1.03	\$0.95
\$50,000 to \$59,999	357	\$0.75	\$0.71
\$60,000 to \$69,999	180	\$0.33	\$0.32
\$70,000 and Over	164	\$0.19	\$0.19
Total	2,370	\$7.50	\$5.91

Adjusted Gross Income is parental income for dependent students and student and spouse income for others.

Source: Minnesota Higher Education Services Office

# B. Attendance Strategy: Register for at Least 30 Credits in the Fiscal Year 2001

The following table and charts include Minnesota State Grant Recipients in the categories highlighted			
Application Status  Choice of Attendance Strategy  Choice of Institution Attended			
Dependent Students	Degistered for fower than 20 gradita	MnSCU 2-Year Colleges	
Married with dependents applying as Independent Students	Registered for fewer than 30 credits during the fiscal year.	Minnesota Private 2–Year Institutions	
Unmarried with dependents applying as Independent Students	Registered for at least 30 credits	MnSCU 4-Year Universities	
Married with no other dependents applying as Independent Students	during the fiscal year.	University of Minnesota	
Unmarried with no dependents applying as Independent Students		Minnesota Private 4–Year Institutions	

Adjusted Gross Income	Number of Minnesota State Grant Recipients	Combined Federal Pell and Minnesota State Grant Awards (Million)	Minnesota State Grant Awards (Million)
Less than \$10,000	1,787	\$10.50	\$5.21
\$10,000 to \$19,999	2,308	\$12.85	\$7.42
\$20,000 to \$29,999	3,316	\$16.65	\$11.48
\$30,000 to \$39,999	3,790	\$15.48	\$12.29
\$40,000 to \$49,999	3,848	\$12.35	\$10.89
\$50,000 to \$59,999	2,778	\$7.18	\$6.76
\$60,000 to \$69,999	1,374	\$2.97	\$2.92
\$70,000 and Over	901	\$1.51	\$1.48
Total	20,102	\$79.49	\$58.46

Adjusted Gross Income is parental income for dependent students and student and spouse income for others.

Source: Minnesota Higher Education Services Office

## 1. Institution Choice: MnSCU Two-Year College

The following table includes Minnesota State Grant Recipients in the categories highlighted			
Application Status	Choice of Attendance Strategy	Choice of Institution Attended	
Dependent Students	Pagistared for fower than 20 gradita	MnSCU 2-Year Colleges	
Married with dependents applying as Independent Students	Registered for fewer than 30 credits during the fiscal year.	Minnesota Private 2–Year Institutions	
Unmarried with dependents applying as Independent Students	Registered for at least 30 credits	MnSCU 4–Year Universities	
Married with no other dependents applying as Independent Students	during the fiscal year.	University of Minnesota	
Unmarried with no dependents applying as Independent Students		Minnesota Private 4–Year Institutions	

Adjusted Gross Income	Number of Minnesota State Grant Recipients	Combined Federal Pell and Minnesota State Grant Awards (Million)	Minnesota State Grant Awards (Million)
Less than \$10,000	496	\$2.21	\$0.69
\$10,000 to \$19,999	698	\$2.96	\$1.33
\$20,000 to \$29,999	900	\$3.36	\$1.96
\$30,000 to \$39,999	963	\$2.62	\$1.79
\$40,000 to \$49,999	757	\$1.36	\$1.10
\$50,000 to \$59,999	352	\$0.47	\$0.41
\$60,000 to \$69,999	85	\$0.07	\$0.07
\$70,000 and Over	17	\$0.02	\$0.01
Total	4,268	\$13.08	\$7.35

Adjusted Gross Income is parental income for dependent students and student and spouse income for others.

Source: Minnesota Higher Education Services Office

## 2. Institution Choice: Minnesota Private Two-Year (Career) Institutions

The following table includes Minnesota State Grant Recipients in the categories highlighted			
Application Status  Choice of Attendance Strategy  Choice of Institution Attended			
Dependent Students	Pagintared for fower than 20 gradita	MnSCU 2-Year Colleges	
Married with dependents applying as Independent Students	Registered for fewer than 30 credits during the fiscal year.	Minnesota Private 2–Year Institutions	
Unmarried with dependents applying as Independent Students	Registered for at least 30 credits	MnSCU 4–Year Universities	
Married with no other dependents applying as Independent Students	during the fiscal year.	University of Minnesota	
Unmarried with no dependents applying as Independent Students		Minnesota Private 4–Year Institutions	

Adjusted Gross Income	Number of Minnesota State Grant Recipients	Combined Federal Pell and Minnesota State Grant Awards (Million)	Minnesota State Grant Awards (Million)
Less than \$10,000	133	\$0.94	\$0.53
\$10,000 to \$19,999	141	\$0.94	\$0.63
\$20,000 to \$29,999	199	\$1.18	\$0.92
\$30,000 to \$39,999	193	\$0.95	\$0.85
\$40,000 to \$49,999	192	\$0.73	\$0.67
\$50,000 to \$59,999	146	\$0.36	\$0.35
\$60,000 to \$69,999	67	\$0.13	\$0.13
\$70,000 and Over	42	\$0.05	\$0.05
Total	1,113	\$5.27	\$4.13

Adjusted Gross Income is parental income for dependent students and student and spouse income for others.

Source: Minnesota Higher Education Services Office

## 3. Institution Choice: MnSCU Four-Year Universities

The following table includes Minnesota State Grant Recipients in the categories highlighted			
Application Status	Choice of Attendance Strategy	Choice of Institution Attended	
Dependent Students	Registered for fewer than 30 credits	MnSCU 2-Year Colleges	
Married with dependents applying as Independent Students	during the fiscal year.	Minnesota Private 2–Year Institutions	
Unmarried with dependents applying as Independent Students	Registered for at least 30 credits	MnSCU 4-Year Universities	
Married with no other dependents applying as Independent Students	during the fiscal year.	University of Minnesota	
Unmarried with no dependents applying as Independent Students		Minnesota Private 4–Year Institutions	

Adjusted Gross Income	Number of Minnesota State Grant Recipients	Combined Federal Pell and Minnesota State Grant Awards (Million)	Minnesota State Grant Awards (Million)
Less than \$10,000	316	\$1.56	\$0.64
\$10,000 to \$19,999	460	\$2.19	\$1.12
\$20,000 to \$29,999	681	\$2.79	\$1.79
\$30,000 to \$39,999	789	\$2.46	\$1.85
\$40,000 to \$49,999	814	\$1.76	\$1.50
\$50,000 to \$59,999	508	\$0.85	\$0.76
\$60,000 to \$69,999	212	\$0.24	\$0.24
\$70,000 and Over	48	\$0.04	\$0.04
Total	3,828	\$11.9	\$7.95

Adjusted Gross Income is parental income for dependent students and student and spouse income for others.

Source: Minnesota Higher Education Services Office

## 4. Institution Choice: University of Minnesota

The following table includes Minnesota State Grant Recipients in the categories highlighted			
Application Status	Choice of Attendance Strategy	Choice of Institution Attended	
Dependent Students	Pagintared for fawar than 20 gradita	MnSCU 2-Year Colleges	
Married with dependents applying as Independent Students	Registered for fewer than 30 credits during the fiscal year.	Minnesota Private 2–Year Institutions	
Unmarried with dependents applying as Independent Students	Registered for at least 30 credits	MnSCU 4–Year Universities	
Married with no other dependents applying as Independent Students	during the fiscal year.	University of Minnesota	
Unmarried with no dependents applying as Independent Students		Minnesota Private 4–Year Institutions	

Adjusted Gross Income	Number of Minnesota State Grant Recipients	Combined Federal Pell and Minnesota State Grant Awards (Million)	Minnesota State Grant Awards (Million)
Less than \$10,000	311	\$1.83	\$0.90
\$10,000 to \$19,999	352	\$1.97	\$1.12
\$20,000 to \$29,999	523	\$2.61	\$1.76
\$30,000 to \$39,999	536	\$2.16	\$1.62
\$40,000 to \$49,999	563	\$1.65	\$1.41
\$50,000 to \$59,999	406	\$0.91	\$0.84
\$60,000 to \$69,999	201	\$0.30	\$0.29
\$70,000 and Over	79	\$0.09	\$0.09
Total	2,971	\$11.53	\$8.04

Adjusted Gross Income is parental income for dependent students and student and spouse income for others.

Source: Minnesota Higher Education Services Office

## 5. Institution Choice: Minnesota Private Four-Year Institutions

The following table includes Minnesota State Grant Recipients in the categories highlighted			
Application Status	Choice of Attendance Strategy	Choice of Institution Attended	
Dependent Students	Registered for fewer than 30 credits	MnSCU 2-Year Colleges	
Married with dependents applying as Independent Students	during the fiscal year.	Minnesota Private 2–Year Institutions	
Unmarried with dependents applying as Independent Students	Registered for at least 30 credits	MnSCU 4–Year Universities	
Married with no other dependents applying as Independent Students	during the fiscal year.	University of Minnesota	
Unmarried with no dependents applying as Independent Students		Minnesota Private 4–Year Institutions	

Adjusted Gross Income	Number of Minnesota State Grant Recipients	Combined Federal Pell and Minnesota State Grant Awards (Million)	Minnesota State Grant Awards (Million)
Less than \$10,000	531	\$3.95	\$2.44
\$10,000 to \$19,999	657	\$4.77	\$3.22
\$20,000 to \$29,999	1,013	\$6.70	\$5.06
\$30,000 to \$39,999	1,309	\$7.30	\$6.17
\$40,000 to \$49,999	1,522	\$6.85	\$6.21
\$50,000 to \$59,999	1,366	\$4.59	\$4.40
\$60,000 to \$69,999	809	\$2.23	\$2.20
\$70,000 and Over	715	\$1.31	\$1.29
Total	7,922	\$37.71	\$30.99

Adjusted Gross Income is parental income for dependent students and student and spouse income for others.

Source: Minnesota Higher Education Services Office

# II. Application Status: Married Students with Dependents Applying as Independent Students

The following table and charts include Minnesota State Grant Recipients in the categories highlighted			
Application Status	Choice of Attendance Strategy	Choice of Institution Attended	
Dependent Students	Description of four forward them 20 and the	MnSCU 2-Year Colleges	
Married with dependents applying as Independent Students	Registered for fewer than 30 credits during the fiscal year.	Minnesota Private 2–Year Institutions	
Unmarried with dependents applying as Independent Students	Registered for at least 30 credits	MnSCU 4-Year Universities	
Married with no other dependents applying as Independent Students	during the fiscal year.	University of Minnesota	
Unmarried with no dependents applying as Independent Students		Minnesota Private 4–Year Institutions	

Adjusted Gross Income	Number of Minnesota State Grant Recipients	Combined Federal Pell and Minnesota State Grant Award (Million)	Minnesota State Grant Award (Million)
Less than \$10,000	870	\$2.51	\$0.76
\$10,000 to \$19,999	1,200	\$3.65	\$1.17
\$20,000 to \$29,999	1,519	\$4.31	\$1.44
\$30,000 to \$39,999	1,207	\$2.95	\$1.29
\$40,000 to \$49,999	700	\$1.15	\$0.74
\$50,000 to \$59,999	218	\$0.28	\$0.22
\$60,000 to \$69,999	54	\$0.07	\$0.06
\$70,000 and Over	18	\$0.03	\$0.02
Total	5,786	\$14.95	\$5.70

Adjusted Gross Income is parental income for dependent students and student and spouse income for others.

Source: Minnesota Higher Education Services Office

# A. Attendance Strategy: Register for Fewer Than 30 Credits in Fiscal Year 2001

The following table and charts include Minnesota State Grant Recipients in the categories highlighted			
Application Status	Choice of Attendance Strategy	Choice of Institution Attended	
Dependent Students	Registered for fewer than 30 credits	MnSCU 2-Year Colleges	
Married with dependents applying as Independent Students	during the fiscal year.	Minnesota Private 2-Year Institutions	
Unmarried with dependents applying as Independent Students	Registered for at least 30 credits during	MnSCU 4-Year Universities	
Married with no other dependents applying as Independent Students	the fiscal year.	University of Minnesota	
Unmarried with no dependents applying as Independent Students		Minnesota Private 4–Year Institutions	

Adjusted Gross Income	Number of Minnesota State Grant Recipients	Combined Federal Pell and Minnesota State Grant Award (Million)	Minnesota State Grant Award (Million)
Less than \$10,000	710	\$1.69	\$0.46
\$10,000 to \$19,999	917	\$2.20	\$0.62
\$20,000 to \$29,999	1,210	\$2.85	\$0.85
\$30,000 to \$39,999	899	\$1.84	\$0.74
\$40,000 to \$49,999	528	\$0.75	\$0.46
\$50,000 to \$59,999	155	\$0.17	\$0.13
\$60,000 to \$69,999	46	\$0.05	\$0.04
\$70,000 and Over	14	\$0.03	\$0.02
Total	4,479	\$9.57	\$3.32

Adjusted Gross Income is parental income for dependent students and student and spouse income for others.

Source: Minnesota Higher Education Services Office

## 1. Institution Choice: MnSCU Two-Year College

The following table includes Minnesota State Grant Recipients in the categories highlighted				
Application Status	Choice of Attendance Strategy	Choice of Institution Attended		
Dependent Students	Registered for fewer than 30 credits	MnSCU 2-Year Colleges		
Married with dependents applying as Independent Students	during the fiscal year.	Minnesota Private 2–Year Institutions		
Unmarried with dependents applying as Independent Students	Registered for at least 30 credits during	MnSCU 4–Year Universities		
Married with no other dependents applying as Independent Students	the fiscal year.	University of Minnesota		
Unmarried with no dependents applying as Independent Students		Minnesota Private 4–Year Institutions		

Adjusted Gross Income	Number of Minnesota State Grant Recipients	Combined Federal Pell and Minnesota State Grant Award (Million)	Minnesota State Grant Award (Million)
Less than \$10,000	506	\$1.07	\$0.22
\$10,000 to \$19,999	614	\$1.28	\$0.27
\$20,000 to \$29,999	755	\$1.56	\$0.30
\$30,000 to \$39,999	444	\$0.77	\$0.16
\$40,000 to \$49,999	200	\$0.22	\$0.07
\$50,000 to \$59,999	29	\$0.03	\$0.01
\$60,000 to \$69,999	4	\$0.00	\$0.00
\$70,000 and Over	1	\$0.00	\$0.00
Total	2,553	\$4.93	\$1.05

Adjusted Gross Income is parental income for dependent students and student and spouse income for others.

Source: Minnesota Higher Education Services Office

## 2. Institution Choice: Minnesota Private Two-Year (Career) Institutions

The following table includes Minnesota State Grant Recipients in the categories highlighted			
Application Status	Choice of Attendance Strategy	Choice of Institution Attended	
Dependent Students	Pagistared for fower than 20 aredita	MnSCU 2-Year Colleges	
Married with dependents applying as Independent Students	Registered for fewer than 30 credits during the fiscal year.	Minnesota Private 2–Year Institutions	
Unmarried with dependents applying as Independent Students	Registered for at least 30 credits during	MnSCU 4–Year Universities	
Married with no other dependents applying as Independent Students	the fiscal year.	University of Minnesota	
Unmarried with no dependents applying as Independent Students		Minnesota Private 4–Year Institutions	

Adjusted Gross Income	Number of Minnesota State Grant Recipients	Combined Federal Pell and Minnesota State Grant Award (Million)	Minnesota State Grant Award (Million)
Less than \$10,000	88	\$0.27	\$0.12
\$10,000 to \$19,999	119	\$0.35	\$0.15
\$20,000 to \$29,999	176	\$0.47	\$0.22
\$30,000 to \$39,999	192	\$0.42	\$0.24
\$40,000 to \$49,999	134	\$0.18	\$0.14
\$50,000 to \$59,999	45	\$0.03	\$0.03
\$60,000 to \$69,999	7	\$0.00	\$0.00
\$70,000 and Over	2	\$0.00	\$0.00
Total	763	\$1.73	\$0.91

Adjusted Gross Income is parental income for dependent students and student and spouse income for others.

Source: Minnesota Higher Education Services Office

### 3. Institution Choice: MnSCU Four-Year Universities

The following table includes Minnesota State Grant Recipients in the categories highlighted				
Application Status	Choice of Attendance Strategy	Choice of Institution Attended		
Dependent Students	Registered for fewer than 30 credits	MnSCU 2-Year Colleges		
Married with dependents applying as Independent Students	during the fiscal year.	Minnesota Private 2–Year Institutions		
Unmarried with dependents applying as Independent Students	Registered for at least 30 credits during	MnSCU 4-Year Universities		
Married with no other dependents applying as Independent Students	the fiscal year.	University of Minnesota		
Unmarried with no dependents applying as Independent Students		Minnesota Private 4–Year Institutions		

Adjusted Gross Income	Number of Minnesota State Grant Recipients	Combined Federal Pell and Minnesota State Grant Award (Million)	Minnesota State Grant Award (Million)
Less than \$10,000	65	\$0.17	\$0.04
\$10,000 to \$19,999	113	\$0.31	\$0.07
\$20,000 to \$29,999	139	\$0.32	\$0.07
\$30,000 to \$39,999	100	\$0.18	\$0.05
\$40,000 to \$49,999	55	\$0.07	\$0.03
\$50,000 to \$59,999	16	\$0.01	\$0.01
\$60,000 to \$69,999	3	\$0.00	\$0.00
\$70,000 and Over	1	\$0.00	\$0.00
Total	492	\$1.06	\$0.27

Adjusted Gross Income is parental income for dependent students and student and spouse income for others.

Source: Minnesota Higher Education Services Office

## 4. Institution Choice: University of Minnesota

The following table includes Minnesota State Grant Recipients in the categories highlighted			
Application Status	Choice of Attendance Strategy	Choice of Institution Attended	
Dependent Students	Pagintared for fower than 20 aredita	MnSCU 2-Year Colleges	
Married with dependents applying as Independent Students	Registered for fewer than 30 credits during the fiscal year.	Minnesota Private 2–Year Institutions	
Unmarried with dependents applying as Independent Students	Registered for at least 30 credits during	MnSCU 4–Year Universities	
Married with no other dependents applying as Independent Students	the fiscal year.	University of Minnesota	
Unmarried with no dependents applying as Independent Students		Minnesota Private 4–Year Institutions	

Adjusted Gross Income	Number of Minnesota State Grant Recipients	Combined Federal Pell and Minnesota State Grant Award (Million)	Minnesota State Grant Award (Million)
Less than \$10,000	24	\$0.08	\$0.02
\$10,000 to \$19,999	20	\$0.07	\$0.02
\$20,000 to \$29,999	29	\$0.09	\$0.03
\$30,000 to \$39,999	31	\$0.09	\$0.04
\$40,000 to \$49,999	14	\$0.02	\$0.01
\$50,000 to \$59,999	1	\$0.00	\$0.00
\$60,000 to \$69,999	0	\$0.00	\$0.00
\$70,000 and Over	0	\$0.00	\$0.00
Total	119	\$0.34	\$0.13

Adjusted Gross Income is parental income for dependent students and student and spouse income for others.

Source: Minnesota Higher Education Services Office

### 5. Institution Choice: Minnesota Private Four-Year Institutions

The following table includes Minnesota State Grant Recipients in the categories highlighted			
Application Status	Choice of Attendance Strategy	Choice of Institution Attended	
Dependent Students	Pagistared for fower than 20 aredita	MnSCU 2-Year Colleges	
Married with dependents applying as Independent Students	Registered for fewer than 30 credits during the fiscal year.	Minnesota Private 2–Year Institutions	
Unmarried with dependents applying as Independent Students	Registered for at least 30 credits during	MnSCU 4–Year Universities	
Married with no other dependents applying as Independent Students	the fiscal year.	University of Minnesota	
Unmarried with no dependents applying as Independent Students		Minnesota Private 4–Year Institutions	

Adjusted Gross Income	Number of Minnesota State Grant Recipients	Combined Federal Pell and Minnesota State Grant Award (Million)	Minnesota State Grant Award (Million)
Less than \$10,000	27	\$0.10	\$0.05
\$10,000 to \$19,999	51	\$0.20	\$0.10
\$20,000 to \$29,999	111	\$0.42	\$0.23
\$30,000 to \$39,999	132	\$0.38	\$0.25
\$40,000 to \$49,999	125	\$0.26	\$0.20
\$50,000 to \$59,999	64	\$0.09	\$0.08
\$60,000 to \$69,999	32	\$0.04	\$0.04
\$70,000 and Over	10	\$0.02	\$0.01
Total	552	\$1.51	\$0.96

Adjusted Gross Income is parental income for dependent students and student and spouse income for others.

Source: Minnesota Higher Education Services Office

# B. Attendance Strategy: Register for at Least 30 Credits in the Fiscal Year 2001

The following table and charts include Minnesota State Grant Recipients in the categories highlighted				
Application Status  Choice of Attendance Strategy  Choice of Institution Attended				
Dependent Students	MnSCU 2-Year Colleges			
Married with dependents applying as Independent Students	Registered for fewer than 30 credits during the fiscal year.  Minnesota Private 2–Year Institution			
Unmarried with dependents applying as Independent Students	MnSCU 4–Year Universities Registered for at least 30 credits			
Married with no other dependents applying as Independent Students	during the fiscal year.	University of Minnesota		
Unmarried with no dependents applying as Independent Students		Minnesota Private 4–Year Institutions		

Adjusted Gross Income	Number of Minnesota State Grant Recipients	Combined Federal Pell and Minnesota State Grant Awards (Million)	Minnesota State Grant Awards (Million)
Less than \$10,000	160	\$0.82	\$0.30
\$10,000 to \$19,999	283	\$1.45	\$0.55
\$20,000 to \$29,999	309	\$1.46	\$0.58
\$30,000 to \$39,999	308	\$1.11	\$0.56
\$40,000 to \$49,999	172	\$0.40	\$0.28
\$50,000 to \$59,999	63	\$0.11	\$0.10
\$60,000 to \$69,999	8	\$0.02	\$0.01
\$70,000 and Over	4	\$0.01	\$0.01
Total	1,307	\$5.37	\$2.38

Adjusted Gross Income is parental income for dependent students and student and spouse income for others.

Source: Minnesota Higher Education Services Office

## 1. Institution Choice: MnSCU Two-Year College

The following table includes Minnesota State Grant Recipients in the categories highlighted			
Application Status	Choice of Attendance Strategy	Choice of Institution Attended	
Dependent Students	Degistered for fower than 20 gradite	MnSCU 2-Year Colleges	
Married with dependents applying as Independent Students	Registered for fewer than 30 credits during the fiscal year.	Minnesota Private 2–Year Institutions	
Unmarried with dependents applying as Independent Students	Registered for at least 30 credits	MnSCU 4–Year Universities	
Married with no other dependents applying as Independent Students	during the fiscal year.	University of Minnesota	
Unmarried with no dependents applying as Independent Students		Minnesota Private 4–Year Institutions	

Adjusted Gross Income	Number of Minnesota State Grant Recipients	Combined Federal Pell and Minnesota State Grant Awards (Million)	Minnesota State Grant Awards (Million)
Less than \$10,000	103	\$0.47	\$0.13
\$10,000 to \$19,999	176	\$0.78	\$0.22
\$20,000 to \$29,999	192	\$0.78	\$0.23
\$30,000 to \$39,999	183	\$0.53	\$0.19
\$40,000 to \$49,999	95	\$0.15	\$0.08
\$50,000 to \$59,999	18	\$0.02	\$0.01
\$60,000 to \$69,999	3	\$0.00	\$0.00
\$70,000 and Over	0	\$0.00	\$0.00
Total	770	\$2.73	\$0.86

Adjusted Gross Income is parental income for dependent students and student and spouse income for others.

Source: Minnesota Higher Education Services Office

## 2. Institution Choice: Minnesota Private Two-Year (Career) Institutions

The following table includes Minnesota State Grant Recipients in the categories highlighted			
Application Status	Choice of Attendance Strategy	Choice of Institution Attended	
Dependent Students	Degistered for fower than 20 gradita	MnSCU 2-Year Colleges	
Married with dependents applying as Independent Students	Registered for fewer than 30 credits during the fiscal year.	Minnesota Private 2–Year Institutions	
Unmarried with dependents applying as Independent Students	Registered for at least 30 credits	MnSCU 4–Year Universities	
Married with no other dependents applying as Independent Students	during the fiscal year.	University of Minnesota	
Unmarried with no dependents applying as Independent Students		Minnesota Private 4–Year Institutions	

Adjusted Gross Income	Number of Minnesota State Grant Recipients	Combined Federal Pell and Minnesota State Grant Awards (Million)	Minnesota State Grant Awards (Million)
Less than \$10,000	19	\$0.13	\$0.07
\$10,000 to \$19,999	33	\$0.23	\$0.12
\$20,000 to \$29,999	31	\$0.19	\$0.10
\$30,000 to \$39,999	52	\$0.26	\$0.17
\$40,000 to \$49,999	31	\$0.10	\$0.09
\$50,000 to \$59,999	17	\$0.02	\$0.02
\$60,000 to \$69,999	2	\$0.01	\$0.01
\$70,000 and Over	0	\$0.00	\$0.00
Total	185	\$0.95	\$0.58

Adjusted Gross Income is parental income for dependent students and student and spouse income for others.

Source: Minnesota Higher Education Services Office

### 3. Institution Choice: MnSCU Four-Year Universities

The following table includes Minnesota State Grant Recipients in the categories highlighted			
Application Status	Choice of Attendance Strategy	Choice of Institution Attended	
Dependent Students	Pagintared for fawar than 20 gradita	MnSCU 2-Year Colleges	
Married with dependents applying as Independent Students	Registered for fewer than 30 credits during the fiscal year.	Minnesota Private 2–Year Institutions	
Unmarried with dependents applying as Independent Students	Registered for at least 30 credits	MnSCU 4-Year Universities	
Married with no other dependents applying as Independent Students	during the fiscal year.	University of Minnesota	
Unmarried with no dependents applying as Independent Students		Minnesota Private 4–Year Institutions	

Adjusted Gross Income	Number of Minnesota State Grant Recipients	Combined Federal Pell and Minnesota State Grant Awards (Million)	Minnesota State Grant Awards (Million)
Less than \$10,000	24	\$0.12	\$0.04
\$10,000 to \$19,999	38	\$0.20	\$0.07
\$20,000 to \$29,999	47	\$0.22	\$0.09
\$30,000 to \$39,999	42	\$0.14	\$0.07
\$40,000 to \$49,999	19	\$0.04	\$0.02
\$50,000 to \$59,999	6	\$0.01	\$0.01
\$60,000 to \$69,999	0	\$0.00	\$0.00
\$70,000 and Over	1	\$0.00	\$0.00
Total	177	\$0.72	\$0.31

Adjusted Gross Income is parental income for dependent students and student and spouse income for others.

Source: Minnesota Higher Education Services Office

## 4. Institution Choice: University of Minnesota

The following table includes Minnesota State Grant Recipients in the categories highlighted			
Application Status	Choice of Attendance Strategy	Choice of Institution Attended	
Dependent Students	Degistered for fower than 20 gradita	MnSCU 2-Year Colleges	
Married with dependents applying as Independent Students	Registered for fewer than 30 credits during the fiscal year.	Minnesota Private 2–Year Institutions	
Unmarried with dependents applying as Independent Students	Registered for at least 30 credits	MnSCU 4–Year Universities	
Married with no other dependents applying as Independent Students	during the fiscal year.	University of Minnesota	
Unmarried with no dependents applying as Independent Students		Minnesota Private 4–Year Institutions	

Adjusted Gross Income	Number of Minnesota State Grant Recipients	Combined Federal Pell and Minnesota State Grant Awards (Million)	Minnesota State Grant Awards (Million)
Less than \$10,000	4	\$0.02	\$0.01
\$10,000 to \$19,999	16	\$0.10	\$0.05
\$20,000 to \$29,999	13	\$0.08	\$0.04
\$30,000 to \$39,999	8	\$0.04	\$0.02
\$40,000 to \$49,999	4	\$0.01	\$0.01
\$50,000 to \$59,999	0	\$0.00	\$0.00
\$60,000 to \$69,999	0	\$0.00	\$0.00
\$70,000 and Over	0	\$0.00	\$0.00
Total	45	\$0.24	\$0.12

Adjusted Gross Income is parental income for dependent students and student and spouse income for others.

Source: Minnesota Higher Education Services Office

### 5. Institution Choice: Minnesota Private Four-Year Institutions

The following table includes Minnesota State Grant Recipients in the categories highlighted			
Application Status	Choice of Attendance Strategy	Choice of Institution Attended	
Dependent Students	Degistered for fower than 20 gradita	MnSCU 2-Year Colleges	
Married with dependents applying as Independent Students	Registered for fewer than 30 credits during the fiscal year.	Minnesota Private 2–Year Institutions	
Unmarried with dependents applying as Independent Students	Registered for at least 30 credits	MnSCU 4–Year Universities	
Married with no other dependents applying as Independent Students	during the fiscal year.	University of Minnesota	
Unmarried with no dependents applying as Independent Students		Minnesota Private 4–Year Institutions	

Adjusted Gross Income	Number of Minnesota State Grant Recipients	Combined Federal Pell and Minnesota State Grant Awards (Million)	Minnesota State Grant Awards (Million)
Less than \$10,000	10	\$0.08	\$0.05
\$10,000 to \$19,999	20	\$0.15	\$0.09
\$20,000 to \$29,999	26	\$0.19	\$0.12
\$30,000 to \$39,999	23	\$0.15	\$0.11
\$40,000 to \$49,999	23	\$0.10	\$0.09
\$50,000 to \$59,999	22	\$0.06	\$0.06
\$60,000 to \$69,999	3	\$0.00	\$0.00
\$70,000 and Over	3	\$0.01	\$0.01
Total	130	\$0.73	\$0.51

Adjusted Gross Income is parental income for dependent students and student and spouse income for others.

Source: Minnesota Higher Education Services Office

# III Application Status: Unmarried Students with Dependents Applying as Independent Students

The following table and chart include Minnesota State Grant Recipients in the categories highlighted			
Application Status  Choice of Attendance Strategy  Choice of Institution Attended			
Dependent Students	Registered for fewer than 30 credits	MnSCU 2-Year Colleges	
Married with dependents applying as Independent Students	during the fiscal year.	Minnesota Private 2–Year Institutions	
Unmarried with dependents applying as Independent Students	MnSCU 4-Year Universities Registered for at least 30 credits		
Married with no other dependents applying as Independent Students	during the fiscal year.	University of Minnesota	
Unmarried with no dependents applying as Independent Students		Minnesota Private 4–Year Institutions	

Adjusted Gross Income	Number of Minnesota State Grant Recipients	Combined Federal Pell and Minnesota State Grant Award (Million)	Minnesota State Grant Award (Million)
Less than \$10,000	5,091	\$17.04	\$5.51
\$10,000 to \$19,999	3,224	\$10.00	\$3.42
\$20,000 to \$29,999	1,318	\$3.77	\$1.60
\$30,000 to \$39,999	303	\$0.66	\$0.36
\$40,000 to \$49,999	62	\$0.09	\$0.07
\$50,000 to \$59,999	10	\$0.01	\$0.01
\$60,000 to \$69,999	0	\$0.00	\$0.00
\$70,000 and Over	0	\$0.00	\$0.00
Total	10,008	\$31.57	\$10.97

Adjusted Gross Income is parental income for dependent students and student and spouse income for others.

Source: Minnesota Higher Education Services Office

# A. Attendance Strategy: Register for Fewer Than 30 Credits in Fiscal Year 2001

The following table includes Minnesota State Grant Recipients in the categories highlighted			
Application Status	Choice of Attendance Strategy	Choice of Institution Attended	
Dependent Students	Registered for fewer than 30 credits	MnSCU 2-Year Colleges	
Married with dependents applying as Independent Students	during the fiscal year.	Minnesota Private 2–Year Institutions	
Unmarried with dependents applying as Independent Students	Registered for at least 30 credits during	MnSCU 4–Year Universities	
Married with no other dependents applying as Independent Students	the fiscal year.	University of Minnesota	
Unmarried with no dependents applying as Independent Students		Minnesota Private 4–Year Institutions	

Adjusted Gross Income	Number of Minnesota State Grant Recipients	Combined Federal Pell and Minnesota State Grant Award (Million)	Minnesota State Grant Award (Million)
Less than \$10,000	3,958	\$10.84	\$3.00
\$10,000 to \$19,999	2,608	\$6.81	\$2.10
\$20,000 to \$29,999	1,093	\$2.61	\$1.03
\$30,000 to \$39,999	254	\$0.50	\$0.26
\$40,000 to \$49,999	52	\$0.07	\$0.05
\$50,000 to \$59,999	9	\$0.01	\$0.00
\$60,000 to \$69,999	0	\$0.00	\$0.00
\$70,000 and Over	0	\$0.00	\$0.00
Total	7,974	\$20.83	\$6.45

Adjusted Gross Income is parental income for dependent students and student and spouse income for others.

Source: Minnesota Higher Education Services Office

## 1. Institution Choice: MnSCU Two-Year College

The following table includes Minnesota State Grant Recipients in the categories highlighted			
Application Status Choice of Attendance Strategy Choice of Institution Attended			
Dependent Students	Registered for fewer than 30 credits	MnSCU 2-Year Colleges	
Married with dependents applying as Independent Students	during the fiscal year.	Minnesota Private 2–Year Institutions	
Unmarried with dependents applying as Independent Students	Registered for at least 30 credits during	MnSCU 4–Year Universities	
Married with no other dependents applying as Independent Students	the fiscal year.	University of Minnesota	
Unmarried with no dependents applying as Independent Students		Minnesota Private 4–Year Institutions	

Adjusted Gross Income	Number of Minnesota State Grant Recipients	Combined Federal Pell and Minnesota State Grant Award (Million)	Minnesota State Grant Award (Million)
Less than \$10,000	2,250	\$5.43	\$0.81
\$10,000 to \$19,999	1,360	\$3.11	\$0.50
\$20,000 to \$29,999	390	\$0.78	\$0.13
\$30,000 to \$39,999	56	\$0.10	\$0.02
\$40,000 to \$49,999	14	\$0.01	\$0.00
\$50,000 to \$59,999	1	\$0.00	\$0.00
\$60,000 to \$69,999	0	\$0.00	\$0.00
\$70,000 and Over	0	\$0.00	\$0.00
Total	4,071	\$9.43	\$1.46

Adjusted Gross Income is parental income for dependent students and student and spouse income for others.

Source: Minnesota Higher Education Services Office

# 2. Institution Choice: Minnesota Private Two-Year (Career) Institutions

The following table includes Minnesota State Grant Recipients in the categories highlighted			
Application Status	Choice of Attendance Strategy	Choice of Institution Attended	
Dependent Students	Registered for fewer than 30 credits	MnSCU 2-Year Colleges	
Married with dependents applying as Independent Students	during the fiscal year.	Minnesota Private 2–Year Institutions	
Unmarried with dependents applying as Independent Students	Registered for at least 30 credits during	MnSCU 4–Year Universities	
Married with no other dependents applying as Independent Students	the fiscal year.	University of Minnesota	
Unmarried with no dependents applying as Independent Students		Minnesota Private 4–Year Institutions	

Adjusted Gross Income	Number of Minnesota State Grant Recipients	Combined Federal Pell and Minnesota State Grant Award (Million)	Minnesota State Grant Award (Million)
Less than \$10,000	906	\$2.72	\$1.19
\$10,000 to \$19,999	659	\$1.83	\$0.84
\$20,000 to \$29,999	360	\$0.92	\$0.45
\$30,000 to \$39,999	81	\$0.15	\$0.08
\$40,000 to \$49,999	11	\$0.01	\$0.01
\$50,000 to \$59,999	1	\$0.00	\$0.00
\$60,000 to \$69,999	0	\$0.00	\$0.00
\$70,000 and Over	0	\$0.00	\$0.00
Total	2,018	\$5.63	\$2.57

Adjusted Gross Income is parental income for dependent students and student and spouse income for others.

Source: Minnesota Higher Education Services Office

### 3. Institution Choice: MnSCU Four-Year Universities

The following table includes Minnesota State Grant Recipients in the categories highlighted			
Application Status	Choice of Attendance Strategy	Choice of Institution Attended	
Dependent Students	Registered for fewer than 30 credits	MnSCU 2-Year Colleges	
Married with dependents applying as Independent Students	during the fiscal year.	Minnesota Private 2–Year Institutions	
Unmarried with dependents applying as Independent Students	Registered for at least 30 credits during	MnSCU 4-Year Universities	
Married with no other dependents applying as Independent Students	the fiscal year.	University of Minnesota	
Unmarried with no dependents applying as Independent Students		Minnesota Private 4–Year Institutions	

Adjusted Gross Income	Number of Minnesota State Grant Recipients	Combined Federal Pell and Minnesota State Grant Award (Million)	Minnesota State Grant Award (Million)
Less than \$10,000	373	\$1.03	\$0.23
\$10,000 to \$19,999	256	\$0.66	\$0.15
\$20,000 to \$29,999	104	\$0.20	\$0.05
\$30,000 to \$39,999	16	\$0.02	\$0.01
\$40,000 to \$49,999	1	\$0.00	\$0.00
\$50,000 to \$59,999	1	\$0.00	\$0.00
\$60,000 to \$69,999	0	\$0.00	\$0.00
\$70,000 and Over	0	\$0.00	\$0.00
Total	751	\$1.92	\$0.43

Adjusted Gross Income is parental income for dependent students and student and spouse income for others.

Source: Minnesota Higher Education Services Office

## 4. Institution Choice: University of Minnesota

The following table includes Minnesota State Grant Recipients in the categories highlighted			
Application Status	Choice of Attendance Strategy	Choice of Institution Attended	
Dependent Students	Registered for fewer than 30 credits	MnSCU 2-Year Colleges	
Married with dependents applying as Independent Students	during the fiscal year.	Minnesota Private 2–Year Institutions	
Unmarried with dependents applying as Independent Students	Registered for at least 30 credits during	MnSCU 4–Year Universities	
Married with no other dependents applying as Independent Students	the fiscal year.	University of Minnesota	
Unmarried with no dependents applying as Independent Students		Minnesota Private 4–Year Institutions	

Adjusted Gross Income	Number of Minnesota State Grant Recipients	Combined Federal Pell and Minnesota State Grant Award (Million)	Minnesota State Grant Award (Million)
Less than \$10,000	129	\$0.46	\$0.16
\$10,000 to \$19,999	78	\$0.25	\$0.09
\$20,000 to \$29,999	11	\$0.02	\$0.01
\$30,000 to \$39,999	6	\$0.01	\$0.00
\$40,000 to \$49,999	1	\$0.00	\$0.00
\$50,000 to \$59,999	0	\$0.00	\$0.00
\$60,000 to \$69,999	0	\$0.00	\$0.00
\$70,000 and Over	0	\$0.00	\$0.00
Total	225	\$0.74	\$0.26

Adjusted Gross Income is parental income for dependent students and student and spouse income for others.

Source: Minnesota Higher Education Services Office

### 5. Institution Choice: Minnesota Private Four-Year Institutions

The following table includes Minnesota State Grant Recipients in the categories highlighted			
Application Status	Choice of Attendance Strategy	Choice of Institution Attended	
Dependent Students	Registered for fewer than 30 credits	MnSCU 2-Year Colleges	
Married with dependents applying as Independent Students	during the fiscal year.	Minnesota Private 2–Year Institutions	
Unmarried with dependents applying as Independent Students	Registered for at least 30 credits during	MnSCU 4–Year Universities	
Married with no other dependents applying as Independent Students	the fiscal year.	University of Minnesota	
Unmarried with no dependents applying as Independent Students		Minnesota Private 4–Year Institutions	

Adjusted Gross Income	Number of Minnesota State Grant Recipients	Combined Federal Pell and Minnesota State Grant Award (Million)	Minnesota State Grant Award (Million)
Less than \$10,000	300	\$1.19	\$0.62
\$10,000 to \$19,999	255	\$0.95	\$0.51
\$20,000 to \$29,999	228	\$0.69	\$0.41
\$30,000 to \$39,999	95	\$0.22	\$0.15
\$40,000 to \$49,999	25	\$0.05	\$0.04
\$50,000 to \$59,999	6	\$0.00	\$0.00
\$60,000 to \$69,999	0	\$0.00	\$0.00
\$70,000 and Over	0	\$0.00	\$0.00
Total	909	\$3.10	\$1.73

Adjusted Gross Income is parental income for dependent students and student and spouse income for others.

Source: Minnesota Higher Education Services Office

# B. Attendance Strategy: Register for at Least 30 Credits in the Fiscal Year 2001

The following table includes Minnesota State Grant Recipients in the categories highlighted				
Application Status  Choice of Attendance Strategy  Choice of Institution Attended				
Dependent Students	Designation of four forward them 20 are different	MnSCU 2-Year Colleges		
Married with dependents applying as Independent Students	Registered for fewer than 30 credits during the fiscal year.  Minnesota Private 2–Year Institution			
Unmarried with dependents applying as Independent Students	MnSCU 4–Year Universities Registered for at least 30 credits			
Married with no other dependents applying as Independent Students	during the fiscal year.	University of Minnesota		
Unmarried with no dependents applying as Independent Students		Minnesota Private 4–Year Institutions		

Adjusted Gross Income	Number of Minnesota State Grant Recipients	Combined Federal Pell and Minnesota State Grant Awards (Million)	Minnesota State Grant Awards (Million)
Less than \$10,000	1,133	\$6.20	\$2.51
\$10,000 to \$19,999	616	\$3.19	\$1.33
\$20,000 to \$29,999	225	\$1.16	\$0.56
\$30,000 to \$39,999	49	\$0.16	\$0.10
\$40,000 to \$49,999	10	\$0.02	\$0.02
\$50,000 to \$59,999	1	\$0.00	\$0.00
\$60,000 to \$69,999	0	\$0.00	\$0.00
\$70,000 and Over	0	\$0.00	\$0.00
Total	2,034	\$10.74	\$4.52

Adjusted Gross Income is parental income for dependent students and student and spouse income for others.

Source: Minnesota Higher Education Services Office

## 1. Institution Choice: MnSCU Two-Year College

The following table includes Minnesota State Grant Recipients in the categories highlighted				
Application Status	Choice of Attendance Strategy Choice of Institution Attended			
Dependent Students	Pagistared for fower than 20 aredita	MnSCU 2-Year Colleges		
Married with dependents applying as Independent Students	Registered for fewer than 30 credits during the fiscal year.	Minnesota Private 2–Year Institutions		
Unmarried with dependents applying as Independent Students	MnSCU 4–Year Universities  Registered for at least 30 credits			
Married with no other dependents applying as Independent Students	during the fiscal year.	University of Minnesota		
Unmarried with no dependents applying as Independent Students		Minnesota Private 4–Year Institutions		

Adjusted Gross Income	Number of Minnesota State Grant Recipients	Combined Federal Pell and Minnesota State Grant Awards (Million)	Minnesota State Grant Awards (Million)
Less than \$10,000	599	\$2.74	\$0.78
\$10,000 to \$19,999	352	\$1.53	\$0.44
\$20,000 to \$29,999	99	\$0.40	\$0.12
\$30,000 to \$39,999	21	\$0.05	\$0.02
\$40,000 to \$49,999	3	\$0.00	\$0.00
\$50,000 to \$59,999	0	\$0.00	\$0.00
\$60,000 to \$69,999	0	\$0.00	\$0.00
\$70,000 and Over	0	\$0.00	\$0.00
Total	1,074	\$4.72	\$1.36

Adjusted Gross Income is parental income for dependent students and student and spouse income for others.

Source: Minnesota Higher Education Services Office

## 2. Institution Choice: Minnesota Private Two-Year (Career) Institutions

The following table includes Minnesota State Grant Recipients in the categories highlighted			
Application Status	Choice of Attendance Strategy	Choice of Institution Attended	
Dependent Students	Registered for fewer than 30 credits	MnSCU 2-Year Colleges	
Married with dependents applying as Independent Students	during the fiscal year.	Minnesota Private 2–Year Institutions	
Unmarried with dependents applying as Independent Students	Registered for at least 30 credits	MnSCU 4–Year Universities	
Married with no other dependents applying as Independent Students	during the fiscal year.	University of Minnesota	
Unmarried with no dependents applying as Independent Students		Minnesota Private 4–Year Institutions	

Adjusted Gross Income	Number of Minnesota State Grant Recipients	Combined Federal Pell and Minnesota State Grant Awards (Million)	Minnesota State Grant Awards (Million)
Less than \$10,000	244	\$1.63	\$0.85
\$10,000 to \$19,999	124	\$0.82	\$0.44
\$20,000 to \$29,999	68	\$0.42	\$0.24
\$30,000 to \$39,999	13	\$0.06	\$0.04
\$40,000 to \$49,999	5	\$0.01	\$0.01
\$50,000 to \$59,999	1	\$0.00	\$0.00
\$60,000 to \$69,999	0	\$0.00	\$0.00
\$70,000 and Over	0	\$0.00	\$0.00
Total	455	\$2.93	\$1.58

Adjusted Gross Income is parental income for dependent students and student and spouse income for others.

Source: Minnesota Higher Education Services Office

### 3. Institution Choice: MnSCU Four-Year Universities

The following table includes Minnesota State Grant Recipients in the categories highlighted			
Application Status	Choice of Attendance Strategy	Choice of Institution Attended	
Dependent Students	Registered for fewer than 30 credits	MnSCU 2-Year Colleges	
Married with dependents applying as Independent Students	during the fiscal year.	Minnesota Private 2–Year Institutions	
Unmarried with dependents applying as Independent Students	Registered for at least 30 credits	MnSCU 4-Year Universities	
Married with no other dependents applying as Independent Students	during the fiscal year.	University of Minnesota	
Unmarried with no dependents applying as Independent Students		Minnesota Private 4–Year Institutions	

Adjusted Gross Income	Number of Minnesota State Grant Recipients	Combined Federal Pell and Minnesota State Grant Awards (Million)	Minnesota State Grant Awards (Million)
Less than \$10,000	133	\$0.70	\$0.27
\$10,000 to \$19,999	63	\$0.31	\$0.12
\$20,000 to \$29,999	20	\$0.09	\$0.04
\$30,000 to \$39,999	9	\$0.02	\$0.01
\$40,000 to \$49,999	1	\$0.00	\$0.00
\$50,000 to \$59,999	0	\$0.00	\$0.00
\$60,000 to \$69,999	0	\$0.00	\$0.00
\$70,000 and Over	0	\$0.00	\$0.00
Total	226	\$1.13	\$0.44

Adjusted Gross Income is parental income for dependent students and student and spouse income for others.

Source: Minnesota Higher Education Services Office

## 4. Institution Choice: University of Minnesota

The following table includes Minnesota State Grant Recipients in the categories highlighted				
Application Status  Choice of Attendance Strategy  Choice of Institution Attended				
Dependent Students	Registered for fewer than 30 credits	MnSCU 2-Year Colleges		
Married with dependents applying as Independent Students	during the fiscal year.	Minnesota Private 2–Year Institutions		
Unmarried with dependents applying as Independent Students	Registered for at least 30 credits	MnSCU 4–Year Universities		
Married with no other dependents applying as Independent Students	during the fiscal year.	University of Minnesota		
Unmarried with no dependents applying as Independent Students		Minnesota Private 4–Year Institutions		

Adjusted Gross Income	Number of Minnesota State Grant Recipients	Combined Federal Pell and Minnesota State Grant Awards (Million)	Minnesota State Grant Awards (Million)
Less than \$10,000	59	\$0.36	\$0.17
\$10,000 to \$19,999	21	\$0.11	\$0.06
\$20,000 to \$29,999	3	\$0.02	\$0.01
\$30,000 to \$39,999	1	\$0.01	\$0.00
\$40,000 to \$49,999	0	\$0.00	\$0.00
\$50,000 to \$59,999	0	\$0.00	\$0.00
\$60,000 to \$69,999	0	\$0.00	\$0.00
\$70,000 and Over	0	\$0.00	\$0.00
Total	84	\$0.50	\$0.24

Adjusted Gross Income is parental income for dependent students and student and spouse income for others.

Source: Minnesota Higher Education Services Office

### 5. Institution Choice: Minnesota Private Four-Year Institutions

The following table includes Minnesota State Grant Recipients in the categories highlighted			
Application Status	Choice of Attendance Strategy	Choice of Institution Attended	
Dependent Students	Registered for fewer than 30 credits	MnSCU 2-Year Colleges	
Married with dependents applying as Independent Students	during the fiscal year.	Minnesota Private 2–Year Institutions	
Unmarried with dependents applying as Independent Students	Registered for at least 30 credits	MnSCU 4–Year Universities	
Married with no other dependents applying as Independent Students	during the fiscal year.	University of Minnesota	
Unmarried with no dependents applying as Independent Students		Minnesota Private 4–Year Institutions	

Adjusted Gross Income	Number of Minnesota State Grant Recipients	Combined Federal Pell and Minnesota State Grant Awards (Million)	Minnesota State Grant Awards (Million)
Less than \$10,000	98	\$0.76	\$0.44
\$10,000 to \$19,999	56	\$0.43	\$0.26
\$20,000 to \$29,999	35	\$0.24	\$0.16
\$30,000 to \$39,999	5	\$0.02	\$0.02
\$40,000 to \$49,999	1	\$0.00	\$0.00
\$50,000 to \$59,999	0	\$0.00	\$0.00
\$60,000 to \$69,999	0	\$0.00	\$0.00
\$70,000 and Over	0	\$0.00	\$0.00
Total	195	\$1.46	\$0.89

Adjusted Gross Income is parental income for dependent students and student and spouse income for others.

Source: Minnesota Higher Education Services Office

# IV Application Status: Married Students with No Other Dependents Applying as Independent Students

The following table includes Minnesota State Grant Recipients in the categories highlighted			
Application Status  Choice of Attendance Strategy  Choice of Institution Attended			
Dependent Students	Description of four forward them 20 and the	MnSCU 2-Year Colleges	
Married with dependents applying as Independent Students	Registered for fewer than 30 credits during the fiscal year.	Minnesota Private 2–Year Institutions	
Unmarried with dependents applying as Independent Students	MnSCU 4–Year Universities Registered for at least 30 credits		
Married with no other dependents applying as Independent Students	during the fiscal year.	University of Minnesota	
Unmarried with no dependents applying as Independent Students		Minnesota Private 4–Year Institutions	

Adjusted Gross Income	Number of Minnesota State Grant Recipients	Combined Federal Pell and Minnesota State Grant Award (Million)	Minnesota State Grant Award (Million)
Less than \$10,000	486	\$1.68	\$0.63
\$10,000 to \$19,999	556	\$1.67	\$0.93
\$20,000 to \$29,999	378	\$0.62	\$0.54
\$30,000 to \$39,999	99	\$0.11	\$0.10
\$40,000 to \$49,999	14	\$0.02	\$0.02
\$50,000 to \$59,999	5	\$0.01	\$0.01
\$60,000 to \$69,999	1	\$0.01	\$0.00
\$70,000 and Over	0	\$0.00	\$0.00
Total	1,539	\$4.12	\$2.23

Adjusted Gross Income is parental income for dependent students and student and spouse income for others.

Source: Minnesota Higher Education Services Office

# A. Attendance Strategy: Register for Fewer Than 30 Credits in Fiscal Year 2001

The following table includes Minnesota State Grant Recipients in the categories highlighted			
Application Status  Choice of Attendance Strategy  Choice of Institution Attended			
Dependent Students	Degistered for fewer then 20 andits	MnSCU 2-Year Colleges	
Married with dependents applying as Independent Students	Registered for fewer than 30 credits during the fiscal year.	Minnesota Private 2–Year Institutions	
Unmarried with dependents applying as Independent Students	Registered for at least 30 credits during	MnSCU 4–Year Universities	
Married with no other dependents applying as Independent Students	the fiscal year.	University of Minnesota	
Unmarried with no dependents applying as Independent Students		Minnesota Private 4–Year Institutions	

Adjusted Gross Income	Number of Minnesota State Grant Recipients	Combined Federal Pell and Minnesota State Grant Award (Million)	Minnesota State Grant Award (Million)
Less than \$10,000	346	\$0.91	\$0.27
\$10,000 to \$19,999	365	\$0.82	\$0.41
\$20,000 to \$29,999	246	\$0.29	\$0.24
\$30,000 to \$39,999	72	\$0.06	\$0.06
\$40,000 to \$49,999	9	\$0.01	\$0.01
\$50,000 to \$59,999	2	\$0.00	\$0.00
\$60,000 to \$69,999	1	\$0.01	\$0.00
\$70,000 and Over	0	\$0.00	\$0.00
Total	1,041	\$2.09	\$0.99

Adjusted Gross Income is parental income for dependent students and student and spouse income for others.

Source: Minnesota Higher Education Services Office

## 1. Institution Choice: MnSCU Two-Year College

The following table includes Minnesota State Grant Recipients in the categories highlighted			
Application Status  Choice of Attendance Strategy  Choice of Institution Attended			
Dependent Students	Registered for fewer than 30 credits	MnSCU 2-Year Colleges	
Married with dependents applying as Independent Students	during the fiscal year.	Minnesota Private 2–Year Institutions	
Unmarried with dependents applying as Independent Students	Registered for at least 30 credits during	MnSCU 4-Year Universities	
Married with no other dependents applying as Independent Students	the fiscal year.	University of Minnesota	
Unmarried with no dependents applying as Independent Students		Minnesota Private 4–Year Institutions	

Adjusted Gross Income	Number of Minnesota State Grant Recipients	Combined Federal Pell and Minnesota State Grant Award (Million)	Minnesota State Grant Award (Million)
Less than \$10,000	188	\$0.40	\$0.09
\$10,000 to \$19,999	148	\$0.25	\$0.08
\$20,000 to \$29,999	61	\$0.05	\$0.03
\$30,000 to \$39,999	9	\$0.00	\$0.00
\$40,000 to \$49,999	1	\$0.00	\$0.00
\$50,000 to \$59,999	0	\$0.00	\$0.00
\$60,000 to \$69,999	0	\$0.00	\$0.00
\$70,000 and Over	0	\$0.00	\$0.00
Total	407	\$0.70	\$0.20

Adjusted Gross Income is parental income for dependent students and student and spouse income for others.

Source: Minnesota Higher Education Services Office

# 2. Institution Choice: Minnesota Private Two-Year (Career) Institutions

The following table includes Minnesota State Grant Recipients in the categories highlighted			
Application Status  Choice of Attendance Strategy  Choice of Institution Attended			
Dependent Students	Registered for fewer than 30 credits	MnSCU 2-Year Colleges	
Married with dependents applying as Independent Students	during the fiscal year.	Minnesota Private 2–Year Institutions	
Unmarried with dependents applying as Independent Students	Registered for at least 30 credits during	MnSCU 4–Year Universities	
Married with no other dependents applying as Independent Students	the fiscal year.	University of Minnesota	
Unmarried with no dependents applying as Independent Students		Minnesota Private 4–Year Institutions	

Adjusted Gross Income	Number of Minnesota State Grant Recipients	Combined Federal Pell and Minnesota State Grant Award (Million)	Minnesota State Grant Award (Million)
Less than \$10,000	38	\$0.12	\$0.05
\$10,000 to \$19,999	50	\$0.13	\$0.08
\$20,000 to \$29,999	35	\$0.04	\$0.04
\$30,000 to \$39,999	19	\$0.02	\$0.02
\$40,000 to \$49,999	2	\$0.00	\$0.00
\$50,000 to \$59,999	0	\$0.00	\$0.00
\$60,000 to \$69,999	0	\$0.00	\$0.00
\$70,000 and Over	0	\$0.00	\$0.00
Total	144	\$0.30	\$0.18

Adjusted Gross Income is parental income for dependent students and student and spouse income for others.

Source: Minnesota Higher Education Services Office

### 3. Institution Choice: MnSCU Four-Year Universities

The following table includes Minnesota State Grant Recipients in the categories highlighted			
Application Status	Choice of Attendance Strategy	Choice of Institution Attended	
Dependent Students	Registered for fewer than 30 credits	MnSCU 2-Year Colleges	
Married with dependents applying as Independent Students	during the fiscal year.	Minnesota Private 2–Year Institutions	
Unmarried with dependents applying as Independent Students	Registered for at least 30 credits during	MnSCU 4-Year Universities	
Married with no other dependents applying as Independent Students	the fiscal year.	University of Minnesota	
Unmarried with no dependents applying as Independent Students		Minnesota Private 4–Year Institutions	

Adjusted Gross Income	Number of Minnesota State Grant Recipients	Combined Federal Pell and Minnesota State Grant Award (Million)	Minnesota State Grant Award (Million)
Less than \$10,000	62	\$0.18	\$0.04
\$10,000 to \$19,999	75	\$0.15	\$0.06
\$20,000 to \$29,999	64	\$0.06	\$0.05
\$30,000 to \$39,999	9	\$0.00	\$0.00
\$40,000 to \$49,999	1	\$0.00	\$0.00
\$50,000 to \$59,999	0	\$0.00	\$0.00
\$60,000 to \$69,999	0	\$0.00	\$0.00
\$70,000 and Over	0	\$0.00	\$0.00
Total	211	\$0.40	\$0.16

Adjusted Gross Income is parental income for dependent students and student and spouse income for others.

Source: Minnesota Higher Education Services Office

## 4. Institution Choice: University of Minnesota

The following table includes Minnesota State Grant Recipients in the categories highlighted			
Application Status	Choice of Attendance Strategy	Choice of Institution Attended	
Dependent Students	Registered for fewer than 30 credits	MnSCU 2-Year Colleges	
Married with dependents applying as Independent Students	during the fiscal year.	Minnesota Private 2–Year Institutions	
Unmarried with dependents applying as Independent Students	Registered for at least 30 credits during	MnSCU 4–Year Universities	
Married with no other dependents applying as Independent Students	the fiscal year.	University of Minnesota	
Unmarried with no dependents applying as Independent Students		Minnesota Private 4–Year Institutions	

Adjusted Gross Income	Number of Minnesota State Grant Recipients	Combined Federal Pell and Minnesota State Grant Award (Million)	Minnesota State Grant Award (Million)
Less than \$10,000	35	\$0.12	\$0.04
\$10,000 to \$19,999	41	\$0.12	\$0.06
\$20,000 to \$29,999	39	\$0.05	\$0.04
\$30,000 to \$39,999	12	\$0.01	\$0.01
\$40,000 to \$49,999	0	\$0.00	\$0.00
\$50,000 to \$59,999	0	\$0.00	\$0.00
\$60,000 to \$69,999	0	\$0.00	\$0.00
\$70,000 and Over	0	\$0.00	\$0.00
Total	127	\$0.29	\$0.15

Adjusted Gross Income is parental income for dependent students and student and spouse income for others.

Source: Minnesota Higher Education Services Office

### 5. Institution Choice: Minnesota Private Four-Year Institutions

The following table includes Minnesota State Grant Recipients in the categories highlighted			
Application Status	Choice of Attendance Strategy	Choice of Institution Attended	
Dependent Students	Designation of four forward them 20 are different	MnSCU 2-Year Colleges	
Married with dependents applying as Independent Students	Registered for fewer than 30 credits during the fiscal year.	Minnesota Private 2–Year Institutions	
Unmarried with dependents applying as Independent Students		MnSCU 4–Year Universities	
Married with no other dependents applying as Independent Students	Registered for at least 30 credits during the fiscal year.	University of Minnesota	
Unmarried with no dependents applying as Independent Students		Minnesota Private 4–Year Institutions	

Adjusted Gross Income	Number of Minnesota State Grant Recipients	Combined Federal Pell and Minnesota State Grant Award (Million)	Minnesota State Grant Award (Million)
Less than \$10,000	23	\$0.09	\$0.05
\$10,000 to \$19,999	51	\$0.17	\$0.13
\$20,000 to \$29,999	47	\$0.10	\$0.08
\$30,000 to \$39,999	23	\$0.03	\$0.03
\$40,000 to \$49,999	5	\$0.01	\$0.01
\$50,000 to \$59,999	2	\$0.00	\$0.00
\$60,000 to \$69,999	1	\$0.01	\$0.00
\$70,000 and Over	0	\$0.00	\$0.00
Total	152	\$0.40	\$0.30

Adjusted Gross Income is parental income for dependent students and student and spouse income for others.

Source: Minnesota Higher Education Services Office

# B. Attendance Strategy: Register for at Least 30 Credits in Fiscal Year 2001

The following table includes Minnesota State Grant Recipients in the categories highlighted			
Application Status  Choice of Attendance Strategy  Choice of Institution Attended			
Dependent Students		MnSCU 2-Year Colleges	
Married with dependents applying as Independent Students	Registered for fewer than 30 credits during the fiscal year.	Minnesota Private 2–Year Institutions	
Unmarried with dependents applying as Independent Students		MnSCU 4-Year Universities	
Married with no other dependents applying as Independent Students	Registered for at least 30 credits during the fiscal year.	University of Minnesota	
Unmarried with no dependents applying as Independent Students		Minnesota Private 4–Year Institutions	

Adjusted Gross Income	Number of Minnesota State Grant Recipients	Combined Federal Pell and Minnesota State Grant Award (Million)	Minnesota State Grant Award (Million)
Less than \$10,000	140	\$0.78	\$0.35
\$10,000 to \$19,999	191	\$0.86	\$0.52
\$20,000 to \$29,999	132	\$0.33	\$0.30
\$30,000 to \$39,999	27	\$0.05	\$0.05
\$40,000 to \$49,999	5	\$0.01	\$0.01
\$50,000 to \$59,999	3	\$0.00	\$0.00
\$60,000 to \$69,999	0	\$0.00	\$0.00
\$70,000 and Over	0	\$0.00	\$0.00
Total	498	\$2.02	\$1.24

Adjusted Gross Income is parental income for dependent students and student and spouse income for others.

Source: Minnesota Higher Education Services Office

## 1. Institution Choice: MnSCU Two-Year College

The following table includes Minnesota State Grant Recipients in the categories highlighted				
Application Status  Choice of Attendance Strategy  Choice of Institution Attended				
Dependent Students	Registered for fewer than 30 credits	MnSCU 2-Year Colleges		
Married with dependents applying as Independent Students	during the fiscal year.	Minnesota Private 2–Year Institutions		
Unmarried with dependents applying as Independent Students		MnSCU 4–Year Universities		
Married with no other dependents applying as Independent Students	Registered for at least 30 credits during the fiscal year.	University of Minnesota		
Unmarried with no dependents applying as Independent Students		Minnesota Private 4–Year Institutions		

Adjusted Gross Income	Number of Minnesota State Grant Recipients	Combined Federal Pell and Minnesota State Grant Award (Million)	Minnesota State Grant Award (Million)
Less than \$10,000	45	\$0.19	\$0.06
\$10,000 to \$19,999	50	\$0.14	\$0.06
\$20,000 to \$29,999	35	\$0.05	\$0.04
\$30,000 to \$39,999	2	\$0.00	\$0.00
\$40,000 to \$49,999	0	\$0.00	\$0.00
\$50,000 to \$59,999	0	\$0.00	\$0.00
\$60,000 to \$69,999	0	\$0.00	\$0.00
\$70,000 and Over	0	\$0.00	\$0.00
Total	132	\$0.39	\$0.16

Adjusted Gross Income is parental income for dependent students and student and spouse income for others.

Source: Minnesota Higher Education Services Office

# 2. Institution Choice: Minnesota Private Two-Year (Career) Institutions

The following table includes Minnesota State Grant Recipients in the categories highlighted			
Application Status Choice of Attendance Strategy Choice of Institution Attended			
Dependent Students		MnSCU 2-Year Colleges	
Married with dependents applying as Independent Students	Registered for fewer than 30 credits during the fiscal year.	Minnesota Private 2–Year Institutions	
Unmarried with dependents applying as Independent Students		MnSCU 4–Year Universities	
Married with no other dependents applying as Independent Students	Registered for at least 30 credits during the fiscal year.	University of Minnesota	
Unmarried with no dependents applying as Independent Students		Minnesota Private 4–Year Institutions	

Adjusted Gross Income	Number of Minnesota State Grant Recipients	Combined Federal Pell and Minnesota State Grant Award (Million)	Minnesota State Grant Award (Million)
Less than \$10,000	8	\$0.05	\$0.03
\$10,000 to \$19,999	15	\$0.09	\$0.06
\$20,000 to \$29,999	19	\$0.06	\$0.05
\$30,000 to \$39,999	3	\$0.01	\$0.01
\$40,000 to \$49,999	0	\$0.00	\$0.00
\$50,000 to \$59,999	0	\$0.00	\$0.00
\$60,000 to \$69,999	0	\$0.00	\$0.00
\$70,000 and Over	0	\$0.00	\$0.00
Total	45	\$0.20	\$0.14

Adjusted Gross Income is parental income for dependent students and student and spouse income for others.

Source: Minnesota Higher Education Services Office

### 3. Institution Choice: MnSCU Four-Year Universities

The following table includes Minnesota State Grant Recipients in the categories highlighted			
Application Status	Choice of Attendance Strategy	Choice of Institution Attended	
Dependent Students	Degistered for fower than 20 gradite	MnSCU 2-Year Colleges	
Married with dependents applying as Independent Students	Registered for fewer than 30 credits during the fiscal year.	Minnesota Private 2–Year Institutions	
Unmarried with dependents applying as Independent Students		MnSCU 4–Year Universities	
Married with no other dependents applying as Independent Students	Registered for at least 30 credits during the fiscal year.	University of Minnesota	
Unmarried with no dependents applying as Independent Students		Minnesota Private 4–Year Institutions	

Adjusted Gross Income	Number of Minnesota State Grant Recipients	Combined Federal Pell and Minnesota State Grant Award (Million)	Minnesota State Grant Award (Million)
Less than \$10,000	34	\$0.17	\$0.07
\$10,000 to \$19,999	49	\$0.18	\$0.09
\$20,000 to \$29,999	35	\$0.06	\$0.05
\$30,000 to \$39,999	3	\$0.00	\$0.00
\$40,000 to \$49,999	0	\$0.00	\$0.00
\$50,000 to \$59,999	0	\$0.00	\$0.00
\$60,000 to \$69,999	0	\$0.00	\$0.00
\$70,000 and Over	0	\$0.00	\$0.00
Total	121	\$0.41	\$0.22

Adjusted Gross Income is parental income for dependent students and student and spouse income for others.

Source: Minnesota Higher Education Services Office

## 4. Institution Choice: University of Minnesota

The following table includes Minnesota State Grant Recipients in the categories highlighted			
Application Status	Choice of Attendance Strategy	Choice of Institution Attended	
Dependent Students	Degistered for fower than 20 gradita	MnSCU 2-Year Colleges	
Married with dependents applying as Independent Students	Registered for fewer than 30 credits during the fiscal year.	Minnesota Private 2–Year Institutions	
Unmarried with dependents applying as Independent Students		MnSCU 4–Year Universities	
Married with no other dependents applying as Independent Students	Registered for at least 30 credits during the fiscal year.	University of Minnesota	
Unmarried with no dependents applying as Independent Students		Minnesota Private 4–Year Institutions	

Adjusted Gross Income	Number of Minnesota State Grant Recipients	Combined Federal Pell and Minnesota State Grant Award (Million)	Minnesota State Grant Award (Million)
Less than \$10,000	23	\$0.14	\$0.07
\$10,000 to \$19,999	25	\$0.11	\$0.07
\$20,000 to \$29,999	11	\$0.03	\$0.03
\$30,000 to \$39,999	3	\$0.00	\$0.00
\$40,000 to \$49,999	1	\$0.00	\$0.00
\$50,000 to \$59,999	0	\$0.00	\$0.00
\$60,000 to \$69,999	0	\$0.00	\$0.00
\$70,000 and Over	0	\$0.00	\$0.00
Total	63	\$0.28	\$0.17

Adjusted Gross Income is parental income for dependent students and student and spouse income for others.

Source: Minnesota Higher Education Services Office

#### 5. Institution Choice: Minnesota Private Four-Year Institutions

The following table includes Minnesota State Grant Recipients in the categories highlighted			
Application Status Choice of Attendance Strategy Choice of Institution Attended			
Dependent Students	Designation of for forward them 20 and the	MnSCU 2-Year Colleges	
Married with dependents applying as Independent Students	Registered for fewer than 30 credits during the fiscal year.	Minnesota Private 2–Year Institutions	
Unmarried with dependents applying as Independent Students		MnSCU 4–Year Universities	
Married with no other dependents applying as Independent Students	Registered for at least 30 credits during the fiscal year.	University of Minnesota	
Unmarried with no dependents applying as Independent Students		Minnesota Private 4–Year Institutions	

Adjusted Gross Income	Number of Minnesota State Grant Recipients	Combined Federal Pell and Minnesota State Grant Award (Million)	Minnesota State Grant Award (Million)
Less than \$10,000	30	\$0.23	\$0.13
\$10,000 to \$19,999	52	\$0.33	\$0.24
\$20,000 to \$29,999	32	\$0.13	\$0.13
\$30,000 to \$39,999	16	\$0.04	\$0.04
\$40,000 to \$49,999	4	\$0.01	\$0.01
\$50,000 to \$59,999	3	\$0.00	\$0.00
\$60,000 to \$69,999	0	\$0.00	\$0.00
\$70,000 and Over	0	\$0.00	\$0.00
Total	137	\$0.74	\$0.55

Adjusted Gross Income is parental income for dependent students and student and spouse income for others.

Source: Minnesota Higher Education Services Office

# V. Application Status: Unmarried Students with No Dependents Applying as Independent Students

The following table includes Minnesota State Grant Recipients in the categories highlighted			
Application Status	Choice of Attendance Strategy	Choice of Institution Attended	
Dependent Students	Deviate and for forces then 20	MnSCU 2-Year Colleges	
Married with dependents applying as Independent Students	Registered for fewer than 30 credits during the fiscal year.	Minnesota Private 2–Year Institutions	
Unmarried with dependents applying as Independent Students	Registered for at least 30	MnSCU 4–Year Universities	
Married with no other dependents applying as Independent Students	credits during the fiscal year.	University of Minnesota	
Unmarried with no dependents applying as Independent Students		Minnesota Private 4–Year Institutions	

Adjusted Gross Income	Number of Minnesota State Grant Recipients	Combined Federal Pell and Minnesota State Grant Award (Million)	Minnesota State Grant Award (Million)
Less than \$10,000	4,030	\$12.96	\$4.86
\$10,000 to \$19,999	2,622	\$4.70	\$3.65
\$20,000 to \$29,999	443	\$0.41	\$0.40
\$30,000 to \$39,999	7	\$0.00	\$0.00
\$40,000 to \$49,999	1	\$0.01	\$0.00
\$50,000 to \$59,999	0	\$0.00	\$0.00
\$60,000 to \$69,999	0	\$0.00	\$0.00
\$70,000 and Over	1	\$0.00	\$0.00
Total	7,104	\$18.08	\$8.91

Adjusted Gross Income is parental income for dependent students and student and spouse income for others.

Source: Minnesota Higher Education Services Office

## A. Attendance Strategy: Register for Fewer Than 30 Credits in Fiscal Year 2001

The following table includes Minnesota State Grant Recipients in the categories highlighted				
Application Status	Application Status Choice of Attendance Strategy Choice of Institution Attended			
Dependent Students	Denistant den famen them 20	MnSCU 2-Year Colleges		
Married with dependents applying as Independent Students	Registered for fewer than 30 credits during the fiscal year.	Minnesota Private 2–Year Institutions		
Unmarried with dependents applying as Independent Students	Registered for at least 30 credits during	MnSCU 4–Year Universities		
Married with no other dependents applying as Independent Students	the fiscal year.	University of Minnesota		
Unmarried with no dependents applying as Independent Students		Minnesota Private 4–Year Institutions		

Adjusted Gross Income	Number of Minnesota State Grant Recipients	Combined Federal Pell and Minnesota State Grant Award (Million)	Minnesota State Grant Award (Million)
Less than \$10,000	3,091	\$8.10	\$2.62
\$10,000 to \$19,999	1,927	\$2.77	\$2.06
\$20,000 to \$29,999	321	\$0.23	\$0.22
\$30,000 to \$39,999	7	\$0.00	\$0.00
\$40,000 to \$49,999	0	\$0.00	\$0.00
\$50,000 to \$59,999	0	\$0.00	\$0.00
\$60,000 to \$69,999	0	\$0.00	\$0.00
\$70,000 and Over	1	\$0.00	\$0.00
Total	5,347	\$11.10	\$4.91

Adjusted Gross Income is parental income for dependent students and student and spouse income for others.

Source: Minnesota Higher Education Services Office

## 1. Institution Choice: MnSCU Two-Year College

The following table includes Minnesota State Grant Recipients in the categories highlighted			
Application Status  Choice of Attendance Strategy  Choice of Institution Attended			
Dependent Students	Registered for fewer than 30	MnSCU 2-Year Colleges	
Married with dependents applying as Independent Students	credits during the fiscal year.	Minnesota Private 2–Year Institutions	
Unmarried with dependents applying as Independent Students	Registered for at least 30 credits during	MnSCU 4–Year Universities	
Married with no other dependents applying as Independent Students	the fiscal year.	University of Minnesota	
Unmarried with no dependents applying as Independent Students		Minnesota Private 4–Year Institutions	

Adjusted Gross Income	Number of Minnesota State Grant Recipients	Combined Federal Pell and Minnesota State Grant Award (Million)	Minnesota State Grant Award (Million)
Less than \$10,000	1,539	\$3.40	\$0.64
\$10,000 to \$19,999	714	\$0.70	\$0.39
\$20,000 to \$29,999	5	\$0.00	\$0.00
\$30,000 to \$39,999	0	\$0.00	\$0.00
\$40,000 to \$49,999	0	\$0.00	\$0.00
\$50,000 to \$59,999	0	\$0.00	\$0.00
\$60,000 to \$69,999	0	\$0.00	\$0.00
\$70,000 and Over	0	\$0.00	\$0.00
Total	2,258	\$4.11	\$1.03

Adjusted Gross Income is parental income for dependent students and student and spouse income for others.

Source: Minnesota Higher Education Services Office

## 2. Institution Choice: Minnesota Private Two-Year (Career) Institutions

The following table includes Minnesota State Grant Recipients in the categories highlighted			
Application Status	Choice of Attendance Strategy Choice of Institution Attended		
Dependent Students	Davidous different succession and the succession an	MnSCU 2-Year Colleges	
Married with dependents applying as Independent Students	Registered for fewer than 30 credits during the fiscal year.  Minnesota Private 2–Year Institutions		
Unmarried with dependents applying as Independent Students	Registered for at least 30 credits during	MnSCU 4–Year Universities	
Married with no other dependents applying as Independent Students	the fiscal year.	University of Minnesota	
Unmarried with no dependents applying as Independent Students		Minnesota Private 4–Year Institutions	

Adjusted Gross Income	Number of Minnesota State Grant Recipients	Combined Federal Pell and Minnesota State Grant Award (Million)	Minnesota State Grant Award (Million)
Less than \$10,000	531	\$1.53	\$0.73
\$10,000 to \$19,999	484	\$0.83	\$0.70
\$20,000 to \$29,999	167	\$0.10	\$0.10
\$30,000 to \$39,999	2	\$0.00	\$0.00
\$40,000 to \$49,999	0	\$0.00	\$0.00
\$50,000 to \$59,999	0	\$0.00	\$0.00
\$60,000 to \$69,999	0	\$0.00	\$0.00
\$70,000 and Over	0	\$0.00	\$0.00
Total	1,184	\$2.46	\$1.53

Adjusted Gross Income is parental income for dependent students and student and spouse income for others.

Source: Minnesota Higher Education Services Office

#### 3. Institution Choice: MnSCU Four-Year Universities

The following table includes Minnesota State Grant Recipients in the categories highlighted				
Application Status  Choice of Attendance Strategy  Choice of Institution Attended				
Dependent Students	Registered for fewer than 30	MnSCU 2-Year Colleges		
Married with dependents applying as Independent Students	credits during the fiscal year.	Minnesota Private 2–Year Institutions		
Unmarried with dependents applying as Independent Students	Registered for at least 30 credits during	MnSCU 4–Year Universities		
Married with no other dependents applying as Independent Students	the fiscal year.	University of Minnesota		
Unmarried with no dependents applying as Independent Students  Minnesota Private 4-Year Institutions				

Adjusted Gross Income	Number of Minnesota State Grant Recipients	Combined Federal Pell and Minnesota State Grant Award (Million)	Minnesota State Grant Award (Million)
Less than \$10,000	457	\$1.18	\$0.32
\$10,000 to \$19,999	265	\$0.32	\$0.21
\$20,000 to \$29,999	14	\$0.00	\$0.00
\$30,000 to \$39,999	0	\$0.00	\$0.00
\$40,000 to \$49,999	0	\$0.00	\$0.00
\$50,000 to \$59,999	0	\$0.00	\$0.00
\$60,000 to \$69,999	0	\$0.00	\$0.00
\$70,000 and Over	0	\$0.00	\$0.00
Total	736	\$1.51	\$0.53

Adjusted Gross Income is parental income for dependent students and student and spouse income for others.

Source: Minnesota Higher Education Services Office

## 4. Institution Choice: University of Minnesota

The following table includes Minnesota State Grant Recipients in the categories highlighted			
Application Status Choice of Attendance Strategy Choice of Institution Attended			
Dependent Students	Registered for fewer than 30	MnSCU 2-Year Colleges	
Married with dependents applying as Independent Students	credits during the fiscal year.	Minnesota Private 2–Year Institutions	
Unmarried with dependents applying as Independent Students	Registered for at least 30 credits during	MnSCU 4–Year Universities	
Married with no other dependents applying as Independent Students	the fiscal year.	University of Minnesota	
Unmarried with no dependents applying as Independent Students  Minnesota Private 4-Year Institutions			

Adjusted Gross Income	Number of Minnesota State Grant Recipients	Combined Federal Pell and Minnesota State Grant Award (Million)	Minnesota State Grant Award (Million)
Less than \$10,000	313	\$1.02	\$0.39
\$10,000 to \$19,999	205	\$0.33	\$0.25
\$20,000 to \$29,999	20	\$0.01	\$0.01
\$30,000 to \$39,999	0	\$0.00	\$0.00
\$40,000 to \$49,999	0	\$0.00	\$0.00
\$50,000 to \$59,999	0	\$0.00	\$0.00
\$60,000 to \$69,999	0	\$0.00	\$0.00
\$70,000 and Over	0	\$0.00	\$0.00
Total	538	\$1.37	\$0.65

Adjusted Gross Income is parental income for dependent students and student and spouse income for others.

Source: Minnesota Higher Education Services Office

#### 5. Institution Choice: Minnesota Private Four-Year Institutions

The following table includes Minnesota State Grant Recipients in the categories highlighted				
Application Status  Choice of Attendance Strategy  Choice of Institution Attended				
Dependent Students	Registered for fewer than 30	MnSCU 2-Year Colleges		
Married with dependents applying as Independent Students	credits during the fiscal year.	Minnesota Private 2–Year Institutions		
Unmarried with dependents applying as Independent Students	Registered for at least 30 credits during	MnSCU 4–Year Universities		
Married with no other dependents applying as Independent Students	the fiscal year.	University of Minnesota		
Unmarried with no dependents applying as Independent Students		Minnesota Private 4–Year Institutions		

Adjusted Gross Income	Number of Minnesota State Grant Recipients	Combined Federal Pell and Minnesota State Grant Award (Million)	Minnesota State Grant Award (Million)
Less than \$10,000	251	\$0.96	\$0.55
\$10,000 to \$19,999	259	\$0.58	\$0.51
\$20,000 to \$29,999	115	\$0.11	\$0.11
\$30,000 to \$39,999	5	\$0.00	\$0.00
\$40,000 to \$49,999	0	\$0.00	\$0.00
\$50,000 to \$59,999	0	\$0.00	\$0.00
\$60,000 to \$69,999	0	\$0.00	\$0.00
\$70,000 and Over	1	\$0.00	\$0.00
Total	631	\$1.65	\$1.17

Adjusted Gross Income is parental income for dependent students and student and spouse income for others.

Source: Minnesota Higher Education Services Office

## B. Attendance Strategy: Register for at Least 30 Credits in Fiscal Year 2001

The following table includes Minnesota State Grant Recipients in the categories highlighted				
Application Status Choice of Attendance Strategy Choice of Institution Attended				
Dependent Students		MnSCU 2-Year Colleges		
Married with dependents applying as Independent Students	Registered for fewer than 30 credits during the fiscal year.	Minnesota Private 2–Year Institutions		
Unmarried with dependents applying as Independent Students	Registered for at least 30	MnSCU 4-Year Universities		
Married with no other dependents applying as Independent Students	credits during the fiscal year.	University of Minnesota		
Unmarried with no dependents applying as Independent Students		Minnesota Private 4–Year Institutions		

Adjusted Gross Income	Number of Minnesota State Grant Recipients	Combined Federal Pell and Minnesota State Grant Awards (Million)	Minnesota State Grant Awards (Million)
Less than \$10,000	939	\$4.85	\$2.24
\$10,000 to \$19,999	695	\$1.94	\$1.58
\$20,000 to \$29,999	122	\$0.18	\$0.18
\$30,000 to \$39,999	0	\$0.00	\$0.00
\$40,000 to \$49,999	1	\$0.01	\$0.00
\$50,000 to \$59,999	0	\$0.00	\$0.00
\$60,000 to \$69,999	0	\$0.00	\$0.00
\$70,000 and Over	0	\$0.00	\$0.00
Total	1,757	\$6.98	\$4.01

Adjusted Gross Income is parental income for dependent students and student and spouse income for others.

Source: Minnesota Higher Education Services Office

## 1. Institution Choice: MnSCU Two-Year College

The following table includes Minnesota State Grant Recipients in the categories highlighted				
Application Status  Choice of Attendance Strategy  Choice of Institution Attended				
Dependent Students	Registered for fewer than 30 credits	MnSCU 2-Year Colleges		
Married with dependents applying as Independent Students	during the fiscal year.	Minnesota Private 2–Year Institutions		
Unmarried with dependents applying as Independent Students	Registered for at least 30	MnSCU 4–Year Universities		
Married with no other dependents applying as Independent Students	credits during the fiscal year.	University of Minnesota		
Unmarried with no dependents applying as Independent Students  Minnesota Private 4-Year Institutions				

Adjusted Gross Income	Number of Minnesota State Grant Recipients	Combined Federal Pell and Minnesota State Grant Awards (Million)	Minnesota State Grant Awards (Million)
Less than \$10,000	393	\$1.59	\$0.49
\$10,000 to \$19,999	262	\$0.44	\$0.30
\$20,000 to \$29,999	3	\$0.00	\$0.00
\$30,000 to \$39,999	0	\$0.00	\$0.00
\$40,000 to \$49,999	0	\$0.00	\$0.00
\$50,000 to \$59,999	0	\$0.00	\$0.00
\$60,000 to \$69,999	0	\$0.00	\$0.00
\$70,000 and Over	0	\$0.00	\$0.00
Total	658	\$2.03	\$0.80

Adjusted Gross Income is parental income for dependent students and student and spouse income for others.

Source: Minnesota Higher Education Services Office

## 2. Institution Choice: Minnesota Private Two-Year (Career) Institutions

The following table includes Minnesota State Grant Recipients in the categories highlighted				
Application Status	Choice of Attendance Strategy	Choice of Institution Attended		
Dependent Students		MnSCU 2-Year Colleges		
Married with dependents applying as Independent Students	Registered for fewer than 30 credits during the fiscal year.	Minnesota Private 2–Year Institutions		
Unmarried with dependents applying as Independent Students	Registered for at least 30	MnSCU 4–Year Universities		
Married with no other dependents applying as Independent Students	credits during the fiscal year.	University of Minnesota		
Unmarried with no dependents applying as Independent Students		Minnesota Private 4–Year Institutions		

Adjusted Gross Income	Number of Minnesota State Grant Recipients	Combined Federal Pell and Minnesota State Grant Awards (Million)	Minnesota State Grant Awards (Million)
Less than \$10,000	141	\$0.88	\$0.49
\$10,000 to \$19,999	140	\$0.54	\$0.46
\$20,000 to \$29,999	67	\$0.09	\$0.09
\$30,000 to \$39,999	0	\$0.00	\$0.00
\$40,000 to \$49,999	0	\$0.00	\$0.00
\$50,000 to \$59,999	0	\$0.00	\$0.00
\$60,000 to \$69,999	0	\$0.00	\$0.00
\$70,000 and Over	0	\$0.00	\$0.00
Total	348	\$1.51	\$1.04

Adjusted Gross Income is parental income for dependent students and student and spouse income for others.

Source: Minnesota Higher Education Services Office

#### 3. Institution Choice: MnSCU Four-Year Universities

The following table includes Minnesota State Grant Recipients in the categories highlighted			
Application Status	Choice of Attendance Strategy	Choice of Institution Attended	
Dependent Students	Pagintared for fower than 20 gradita	MnSCU 2-Year Colleges	
Married with dependents applying as Independent Students	Registered for fewer than 30 credits during the fiscal year.	Minnesota Private 2–Year Institutions	
Unmarried with dependents applying as Independent Students	Registered for at least 30	MnSCU 4–Year Universities	
Married with no other dependents applying as Independent Students	credits during the fiscal year.	University of Minnesota	
Unmarried with no dependents applying as Independent Students		Minnesota Private 4–Year Institutions	

Adjusted Gross Income	Number of Minnesota State Grant Recipients	Combined Federal Pell and Minnesota State Grant Awards (Million)	Minnesota State Grant Awards (Million)
Less than \$10,000	161	\$0.76	\$0.32
\$10,000 to \$19,999	136	\$0.30	\$0.23
\$20,000 to \$29,999	5	\$0.00	\$0.00
\$30,000 to \$39,999	0	\$0.00	\$0.00
\$40,000 to \$49,999	0	\$0.00	\$0.00
\$50,000 to \$59,999	0	\$0.00	\$0.00
\$60,000 to \$69,999	0	\$0.00	\$0.00
\$70,000 and Over	0	\$0.00	\$0.00
Total	302	\$1.07	\$0.56

Adjusted Gross Income is parental income for dependent students and student and spouse income for others.

Source: Minnesota Higher Education Services Office

## 4. Institution Choice: University of Minnesota

The following table includes Minnesota State Grant Recipients in the categories highlighted			
Application Status	Choice of Attendance Strategy	Choice of Institution Attended	
Dependent Students	Pogiatored for fower than 20 gradita	MnSCU 2-Year Colleges	
Married with dependents applying as Independent Students	Registered for fewer than 30 credits during the fiscal year.	Minnesota Private 2–Year Institutions	
Unmarried with dependents applying as Independent Students	Registered for at least 30	MnSCU 4–Year Universities	
Married with no other dependents applying as Independent Students	credits during the fiscal year.	University of Minnesota	
Unmarried with no dependents applying as Independent Students		Minnesota Private 4–Year Institutions	

Adjusted Gross Income	Number of Minnesota State Grant Recipients	Combined Federal Pell and Minnesota State Grant Awards (Million)	Minnesota State Grant Awards (Million)
Less than \$10,000	93	\$0.52	\$0.26
\$10,000 to \$19,999	51	\$0.15	\$0.12
\$20,000 to \$29,999	8	\$0.01	\$0.01
\$30,000 to \$39,999	0	\$0.00	\$0.00
\$40,000 to \$49,999	0	\$0.00	\$0.00
\$50,000 to \$59,999	0	\$0.00	\$0.00
\$60,000 to \$69,999	0	\$0.00	\$0.00
\$70,000 and Over	0	\$0.00	\$0.00
Total	152	\$0.68	\$0.39

Adjusted Gross Income is parental income for dependent students and student and spouse income for others.

Source: Minnesota Higher Education Services Office

#### 5. Institution Choice: Minnesota Private Four-Year Institutions

The following table includes Minnesota State Grant Recipients in the categories highlighted			
Application Status	Choice of Attendance Strategy	Choice of Institution Attended	
Dependent Students	Pogiatored for fower than 20 gradita	MnSCU 2-Year Colleges	
Married with dependents applying as Independent Students	Registered for fewer than 30 credits during the fiscal year.	Minnesota Private 2–Year Institutions	
Unmarried with dependents applying as Independent Students	Registered for at least 30	MnSCU 4–Year Universities	
Married with no other dependents applying as Independent Students	credits during the fiscal year.	University of Minnesota	
Unmarried with no dependents applying as Independent Students		Minnesota Private 4–Year Institutions	

Adjusted Gross Income	Number of Minnesota State Grant Recipients	Combined Federal Pell and Minnesota State Grant Awards (Million)	Minnesota State Grant Awards (Million)
Less than \$10,000	151	\$1.10	\$0.68
\$10,000 to \$19,999	106	\$0.51	\$0.46
\$20,000 to \$29,999	39	\$0.08	\$0.08
\$30,000 to \$39,999	0	\$0.00	\$0.00
\$40,000 to \$49,999	1	\$0.01	\$0.00
\$50,000 to \$59,999	0	\$0.00	\$0.00
\$60,000 to \$69,999	0	\$0.00	\$0.00
\$70,000 and Over	0	\$0.00	\$0.00
Total	297	\$1.69	\$1.22

Adjusted Gross Income is parental income for dependent students and student and spouse income for others.

Source: Minnesota Higher Education Services Office

## VI. Summary by Institutional Choices of Recipients

Institutional Choice	Number of Minnesota State Grant Recipients	Combined Federal Pell and Minnesota State Grant Awards (Million)	Minnesota State Grant Awards (Million)
MnSCU Two-Year Colleges	24,280	\$57.83	\$21.87
Minnesota's Private Two-Year Institutions	8,189	\$25.75	\$16.11
MnSCU Four-Year Universities	11,323	\$29.90	\$16.71
University of Minnesota	8,159	\$26.32	\$16.85
Minnesota's Private Four-Year Institutions	13,295	\$56.49	\$44.22
Total	65,246	\$196.28	\$115.75

Source: Minnesota Higher Education Services Office