

# OFFICE OF HIGHER EDUCATION

**OHE.STATE.MN.US** 

PUBLISHED BY:

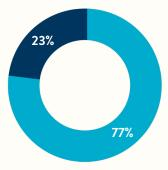


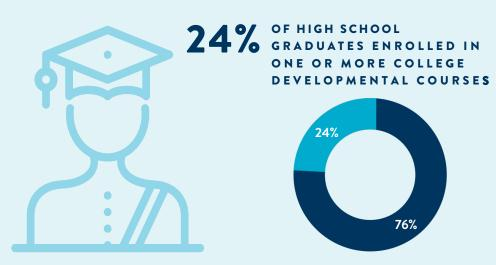


All information is from the Minnesota public high school class of 2014. College enrollment and developmental education activity are within two years of graduation. The term "college" is used to reference any type of postsecondary institution, including both academic and vocational training.

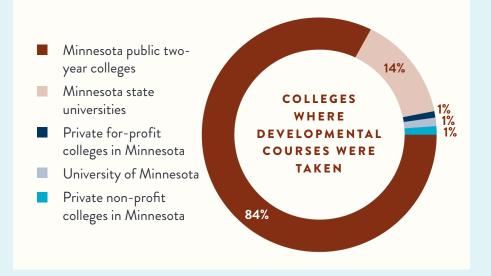
# **77%** OF HIGH SCHOOL GRADUATES GO TO COLLEGE

Minnesota does well in moving students from high school to college. However gaps in enrollment exist for key groups of students, including students of color and lower income students.



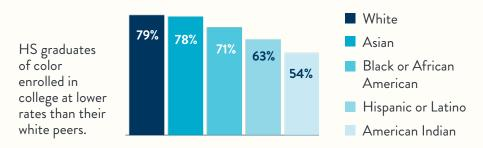


Six-year completion rates for developmental education enrollees ranged from 37% at for profit institutions to 66% at state universities.



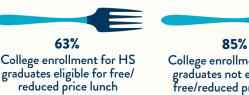
### ENROLLING IN COLLEGE





#### FREE-OR-REDUCED-PRICE-LUNCH GRADUATES DURING SENIOR YEAR OF HIGH SCHOOL

HS graduates not eligible for free/ reduced price lunch enrolled in college at higher rates.



College enrollment for HS graduates not eligible for free/reduced price lunch

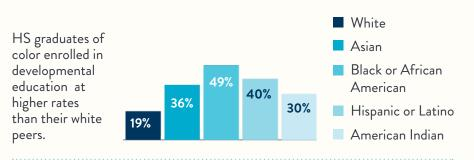
SOMALI

#### LANGUAGE SPOKEN AT HOME

HS graduates 83%

## DEVELOPMENTAL EDUCATION

**RACE / ETHNICITY** 



#### FREE-OR-REDUCED-PRICE-LUNCH GRADUATES DURING SENIOR YEAR OF HIGH SCHOOL

HS graduates eligible for free/ reduced price lunch enrolled in Dev. Ed. at higher rates.

36% Dev Ed enrollment for HS graduates eligible for free/ reduced price lunch



#### LANGUAGE SPOKEN AT HOME

HS graduates whose

SOMALI

who spoke Somali at home had the highest rates of college enrollment.

90%

of HS

math



#### TESTING

MATH 67% not graduates meeting math meeting standards standards enrolled enrolled in college. in college.

HS graduates meeting standards on statewide accountability tests have higher college enrollment rates.

#### READING

85% 59% of HS not graduates meeting meeting reading reading standards standards enrolled enrolled in in college. college.

#### primary home language was not English enrolled in Dev. Ed. at higher rates than English speakers.

MATH

9%

of HS

math

graduates

meeting

standards

enrolled in

Dev. Ed.



#### TESTING

#### HS graduates 44% meeting standards not on statewide meeting math accountability standards tests have enrolled lower Dev. Ed. in Dev. enrollment rates. Ed.

#### READING

17%		55%
of HS		not
graduates		meeting
meeting		reading
reading		standards
standards		enrolled
enrolled in	W	in Dev.
Dev.Ed.	V	Ed.

# SLEDS.MN.GOV



STATEWIDE LONGITUDINAL EDUCATION DATA SYSTEM